### Application of Self Organizing Map, SAHN clustering and spatial analysis on the diversity of plant resource in homegardens: Case study in Perak, Malaysia

Mohd Raznan Ramli<sup>1§</sup>, Sorayya Malek<sup>1\*</sup>, Pozi Milow<sup>1\*</sup>

<sup>1</sup>Institute of Biological Sciences, Faculty of Science, University of Malaya, 50603 Kuala Lumpur, Malaysia

\*These authors contributed equally to this work <sup>§</sup>Corresponding author

Email addresses:

MRR: rraznan@siswa.um.edu.my SM: <u>sorayya@um.edu.my</u> PM: <u>pozimilow@um.edu.my</u>

#### Abstract

Homegardens are defined as less complex agroforests which look like and function as natural forest ecosystems but are integrated into agricultural management systems located around houses. Study on the factor effecting on diversity of plant resource in homegardens is paramount important to improve productivity and sustainability. Previous studies related to homegradens analysis are conducted using ordination techniques (e.g. Principal Component Analysis, Correspondence Analysis). In this study we introduced the application of Self-Organizing Map (SOM) a type of Artificial neural networks (ANNs) to analyze the effects of socioeconomic variable and homegardens characteristic toward diversity of plant resource, and to investigate the spatial configuration occurring within homegardens. The inter-relationships among the socioeconomic variable and homegardens characteristic were extracted and interpreted using the pattern analysis visualized in component planes. Sequential agglomerative hierarchical nonoverlapping (SAHN) clustering techniques was also used to verify results obtained from SOM by using the unweighted pair grouping method with arithmetic-mean (UPGMA). Ten homegardens were identified from SOM U-Matrix and each of the homegardens was investigated for their horizontal and vertical profile. Inspection of SOM indicates that the region with high d-values for size of homegardens coincides with those of food, ornamental, and medicinal plants. Region of high d-value in Shannon index coincides with region of high d-value in Evenness index. Region of low d-value in income coincides with high d-values in both the Shannon and Evenness indices. Region of high d-value in age of household also coincides with high d-values in both the Shannon and Evenness indices. Combination of SOM, SAHN and spatial analysis techniques has a potential to analyst and monitor not only the factors affecting homegardens biodiversity but also their development and improvement which to our best knowledge has yet been reported in literature.

#### Keyword

Homegardens, Self-Organizing Map, Spatial Analysis

#### Introduction

Homegardens (also spelled "home gardens") are defined as less complex agroforests which look like and function as natural forest ecosystems but are integrated into agricultural management systems located around houses (Mapongmetsem et al., 2012). Homegardens are also classified as a small type of agrobiodiversity (also known as agricultural biodiversity) but highly diversified ecological niches (Galluzzi et al., 2010), which comprises of variability and varieties of plants, animals and microorganisms that are important in maintaining critical functions of the agricultural ecosystem (FAO, 1999a). The varieties of the plants are composed by trees, shrubs and herbs in association with annual and perennial agriculture crops (Fernandez & Nair, 1986), which all of the plants are located and organized in different vertical structure and configuration (Mustafa et al., 1996; Akinnifesi et al., 2010; Carvalho et al., 2013; Abebe et al., 2010; Gbedomon et al., 2016). Homegardens are mainly intended to grow and produce food items for family consumption (Galhena et al., 2013) but also were regarded as a staple crop production base (Marovi, 2009; de la Cerda and Mukul., 2008; Alam, 2011; Coomes and Ban, 2004), besides contribute to household economic well-being through additional income generated from the sale of homegardens products (Eyzaguirre & Linares, 2010; Torquebiau, 1992; Trinh et al., 2003). Homegardens consist of variety of plant species that have some medicinal value which can be used to treat various illnesses and diseases besides to improve health conditions in a cost effective manner (Millat-e-Mustafa et al., 2002; Rugalema et al., 1994; de Clerck and Negreros-Castillo, 2000; Ramli et al., 2015).

The resemblance of homegardens to forests incur that they provide multiple environmental and ecological benefits. Homegardens serve as sink of carbon that contributes to climate change mitigation through enhanced carbon sequestration (Verchot et al., 2007). The rich diversity and the dense distribution of plant resource denote extraordinary features of homegardens ecology. Homegardens provides an ideal environment for small mammals, birds, reptilies and insects (Christanty, 1990)), besides contributes to a highly efficient nutrient cycling (Gajaseni and Gajaseni, 1999; Seneviratne et al., 2010) and protect the soil from erosion (Hochegger, 1998; Karyono, 1990). Due to the importance and benefits provided by these systems, several studies have been undertaken to investigate homegardens. The early studies are started on 1930s by the Dutch scholars Ochse and Terra on mixed gardens in Java, Indonesia (Ochse and Terra, 1934). Then, the studies are expanding to the other tropical areas in Central and South America (Mendez et al., 2001; Aguilar-Stoen et al., 2009), South and South-East Asia (Ali, 2005; Abdoellah et al., 2006), Africa (Faber et al., 2002; Thompson et al., 2010) and also in temperate region (Bassullu and Tolunay, 2010; Reyes-Garcia et al., 2012) focusing on species inventories (Sujarwo and Caneva, 2015; Mekonen et al., 2015; Milow et al., 2013, Srithi et al., 2012), its functions (Ijinu et al, 2011; Tanjang and Arunachalam, 2009), structural

characteristics (*Gbedomon et al.*, 2016;*Thompson et al.*, 2010), management (*Ferdous et al.*, 2016; *Mekonen et al.*, 2015), socio-economic aspect (*Motiur et al.*, 2006; *Mohan et al.*, 2006), ecological aspect (*Junqueira et al.*, 2016; *Mattsson et al.*, 2013) and cultural relevance (*Alam et al.*, 2010; *Howard*, 2006).

Apparently, most of the studies in homegardens are using multivariate method. The most well-known and widely-used are including Principal Component Analysis, Correspondence Analysis and Cluster Analysis (e.g., *Blanckaert et al.*, 2004; *Albuquerque et al.*, 2005; *Huerta and Wal*, 2012; *Parra et al.*, 2012; *Gbedomon et al.*, 2015). Conventional multivariate methods are somewhat limited for interpreting the non-linear and complex dynamic nature (*Wang et al.*, 2014). Artificial neural networks (ANNs) are essentially a mathematical model constructed by simulation of the structure and function of human brain neural networks (*Erb 1993; Agatonovic-Kustrin and Beresford*, 2000) should be a convenient alternative tool to traditional statistical methods. Artificial neural networks have been carried out in an effectively manner in the fields of pattern recognition, modeling, and control (*Haykin*, 1999). ANN has found applications in fields like medicine, biology, engineering, economics, and agriculture.

Developed by Teuvo Kohonen (Kohonen, 2001), Self-Organizing Map (SOM) is one of the most popular unsupervised neural network models, which simultaneously performs a topology-preserving projection from the data space onto a regular two-dimensional grid (Kohonen, 1990). The main computing steps of SOM include construction of data set, data preprocessing, initialization and training of input data and visualization and analysis of the correlated results. SOM been applied to handle high dimensional data including engineering, agriculture, health, environment management and remote sensing image classification. In agriculture, SOM has been applied for detection of potential alien pests (Vanninen et al., 2011), land cover identification (Tasdemir & Wirnhardt, 2012), soil analysis (Merdun, 2011) and predicting losses of agriculture induced by typhoon (Chiang et al., 2012). It also reported that SOM been used to assess the importance of farm ponds to the aquatic biodiversity (Ruggiero et al., 2008; Cereghino et al., 2008), detection and identification of plant species (Tyystjarvi et al., 1999), detection of apple mealiness (Moshou et al., 2003) and detection of 'yellowrust' disease in wheat (Moshou et al., 2004). In Malaysia, SOM has been used in agricultural rice pest management (Hasan and Sap, 2010). However, to our best knowledge application of SOM in the study of homegardens are not reported.

Spatial analysis is concerned with the geographic space, that is, observations that correspond to locations in space that capture their proximity in the real world and the visualization data in the form of maps (*Freitas et al., 2012*). The emphasis of spatial analysis is to measure properties and relationships, taking into account the spatial localization of the phenomenon under study in a direct way (*Camara et al., 2004*). These analysis has gain a lot of attention when the availability of Geographic Information System (GIS) and been used in many field of study including medicine, environmental, biology, economic and agriculture. The application of spatial analysis also been reported in the study of homegardens focusing on

vertical and horizontal structure. Several studies have paid special attention to the variation of plant species in different layer and configuration constituting home gardens (e.g., *de Clerck and Negreros-Castillo, 2000; Fernandes and Nair, 1986; Gajaseni and Gajaseni, 1999; Abebe et al., 2010; Méndez et al., 2001*). Understanding the spatial distribution of plant resource in homegardens is essential for their developing models as sustainable agriculture and better management.

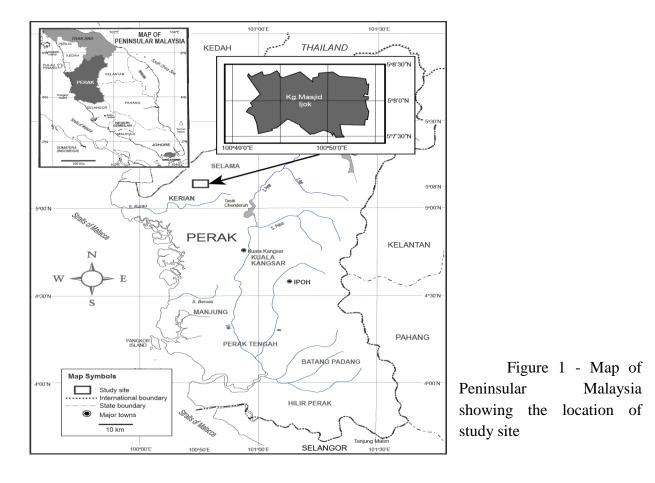
The aim of this study is to explore the structure and spatial configuration of tropical homegardens in Malaysia, to understand the effect on socioeconomic feature and homegardens characteristics to the diversity of plants resource using SOM and SAHN clustering method. To our best knowledge the combination application of SOM, SAHN and spatial analysis have not been reported in literature and can be considered novel.

#### Method

#### Location

Tropical homegardens of a village in Peninsular Malaysia was selected to carry out this study. The village, known as Kampung Masjid Ijok, is located in Selama District, in the state of Perak (Figure 1). The climate is tropical with temperature between 28°C to 32°C. The village is accessible by road and the nearest town, Batu Kurau, is only 20 km away and Taiping town as about 35 km. The village area is occupied by forests (hills and reserve forest), rubber and oil palm small holdings and homegardens. Surrounding with three hills (Bukit Chop to the southwest is 320 meter high, Bukit Ganding to the southeast is 680 meter and Bukit Panji to the northwest is 300 meter) and Bintang Hijau reserve forest to the northeast is 1520 meter high are made this village a strategic location for homegardens research. The average annual rainfall is about 2,000mm -2,500mm. The main economic activities in the village are rubber tapping, petty trading, and collection and selling of homegarden products such as mango, durian, mangosteen and rambutan besides forest products such as Parkia speciosa Hassk., Pithecellobium bubalinum (Jack)Benth., Archidendron jiringa (Jack)I.C.Nielsen and Baccaurea motleyana Hook. f. These products are usually sold to middle-men who subsequently sold them to buyers in larger towns such as Taiping, Ipoh and Penang. This village has several public facilities such schools, mosque, playgrounds, an agricultural office, sub-district office and a clinic.





#### **Data and Data Analysis**

Data in this study was obtained through inspections and semi-structured interviews with 40 homegarden owners from 2013 to 2014 which were selected randomly. During the visits, useful plant species in homegardens were recorded and photographed. Also recorded were local names, habits, uses, number of individuals of each useful plant species. The data were used to calculate Shannon Index and Evenness Index.

The Shannon index was calculated based on the following formula.

$$H = \sum_{i=1}^{S} - (Pi * ln Pi)$$

where, *p* is the proportion (*n/N*) of individuals of one particular species found (n) divided by the total number of individuals found (N), ln is the natural log,  $\Sigma$  is the sum of the calculations, and *s* is the number of species. Evenness index is the distribution of individuals among species.

The index is calculated based on the following formula.

Evenness Index = 
$$\frac{H}{LogS}$$

where H is the number derived from the Shannon index. S is the number of species in the homegarden. The usage of plants species in homegardens were classified into three main categories: food plants, medicinal plants and ornamental plants. Food plants are those yielding products that are consumed as fruits, vegetables and spices. Medicinal plants those known as to villagers as having healing or health enhancing properties to the villagers. Ornamental plants are those aesthetically important to households. Even though some of the plants are having multiple uses, however in this study only their primary use has been recorded by the homegardens owner are noted.

Besides continuous variables, categorical variables used in this study are size of homegardens and socioeconomic information. Homegarden boundary of homegarden areas that was used to calculate areas was as told by their owners. Homegarden perimeters were obtained manually with a measuring tape. Homegarden shapes were polygonal and the formula used to calculate homegarden areas depended on their shape. When necessary a homegarden was divided into several polygons and its area was calculated as the sum of its polygon areas (*Brouwer et al., 1992*). Socio-economic information of the homegardens owners were gathered during the semi-structured interviews. Socio-economic information that were gathered were the age of the homegardens owner, gender, highest level of education attained, main source of income, total income and number of members of the household. Other information homegarden that were also obtained from the interviews were ownership status (on traditionally inherited land, on land acquired through purchase, as part of rented property). Summary statistics of the continuous variable and categorical variable are used in this study given in Table 1 and Table 2 respectively.

Table 1

Summary statistic of continuous variable used in SOM development and SAHN cluster	ring
---	------

Variable	Min	Max	Median	Standard deviation
Shannon diversity index	2.14	3.61	3.024	0.33910
Evenness Index	0.774	0.96902	0.77412	0.04487
Total Species of Food Plants	10	43	24.5	8.5816
Total Species of Medicinal Plants	2	23	9	4.651
Total Species of Ornamental Plants	0	12	5.5	4.357

Table 2	2
---------	---

Summary of categorical variable used in SOM development and SAHN clustering

Variables	Categories
Gender	(1 = Male, 2 = Female)
Age	(1 = Young, 2 = Middle-age, 3 = Old-age)
Highest level of	(1 = Non formal,2 = Primary school,3 = Secondary school)
education attained	
Monthly income	(1 = Less, 2 = Medium-less, 3 = Medium-high, 4 = High)
(RM)	
Job	(1 = Rubber tapper,2 = Government retired,3 = Employment,4 = Small business)
Total member(s) in	(1 = Low, 2 = High)
household	
Do they have other	(1 = Yes, 2 = No)
land properties	
Status of	(1 = Inherited, 2 = Self-owner, 3 = Rent)
homegardens	
Size of	(1 = Small, 2 = Medium, 3 = Large)
homegardens (m2)	

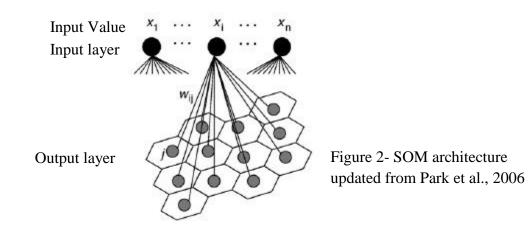
#### **SOM Development**

The present study has utilized the Self Organizing feature Maps (SOM) to ordinate socioeconomic and homegardens input variables with respect to diversity of plant resource based on the Shannon diversity index and Evenness index. The distance between the inputs variables were calculated through Euclidean distance and were visualized as distance matrix (U-matrix). SOM analysis reduces dimensions by producing a 2D map and the data will be grouping together based on their similarity. The SOM consists of two layers: an input layer formed by a set of nodes or neurons, and an output layer formed by nodes arranged in a two-dimensional grid (Figure 2). Every node in the input layer is represented as vector ( $x_i$ ) and is connected to each neuron (j). The connections between neuronal layers are represented by weights ( $w_{ij}$ ), whose values represent the strengths of the connections. When an input vector is sent through the network, each neuron in the network computes the distance between the weight vector and the input vectors is chosen and known as winner neurons. The weights of both this winner neuron and its neighboring neurons are then updated to further reduce the distance between the weight and the input vector according to the SOM learning rules as follows:

$$w_{ij}(t + 1) = w_{ij} + \alpha(t) h_{jc}(t) [x_i(t) - w_{ij}(t)]$$

where  $w_{ij}(t)$  is a weight between a node i in the input layer and a node j in the output layer at iteration time t,  $\alpha(t)$  is a learning rate factor which is a decreasing function of the iteration time t, and  $h_{jc}(t)$  is a neighborhood function (a smoothing kernel defined over the lattice points) that defines the size of neighborhood of the winning node (c) to be updated during the learning

process. This learning process is continued until a stopping criterion is met, usually, when weight vectors stabilize or when a number of iterations are completed. After the learning process, a SOM configures the output neurons into a topological representation of the original data using a self-organization process (*Kohonen, 1990*).



In this study, a data matrix was created using data on 15 variables (including Shannon and Evenness index) in each homegarden. The matrix contained 40 columns (representing 40 homegardens) and 15 rows (representing 15 variables). SOM was run by Neural Network Toolbox in MATLAB Ver. (R20013, MathWorks) (Matlab Release 2013a). Unified distance matrix (U-matrix) and Component Plane (CP) are two types of SOM visualization in 2-D hexagonal grid nodes map. The distance between the adjacent neurons is calculated and presented with different colorings between the adjacent nodes (Kohonen, 1989). Dark area in the U-matrix represent a frontier region between clusters, and light areas represent a high degree of similarities among neurons on that region, clusters. Individual component plane maps provide clear visualization of the different input variables and correlations among variables can be detected by viewing the colored pattern for each component planes. A darker shade corresponds to larger ordinal values, a grey shade represents a medium ordinal value and a lighter shade represents a low ordinal value of operation sequence. Quality of the result map of SOM can be determined through quantization error (QE) and topographic error (TE). QE exhibits the average distance between each data vector and its 'best matching unit' (BMU), and thus measures map resolution. TE represents the proportion of all data vectors for which 1st and 2nd BMUs are not adjacent, and is used for the measurement of topology preservation (Céréghino and Park, 2009). The best map is expected to be yield the smallest average quantization error (Malek et al., 2018).

#### **SAHN Clustering**

The Sequential agglomerative hierarchical non-overlapping clustering techniques (SAHN) is a prominent example of hierarchical cluster analysis (*Day & Edelsbrunner, 1984; Murtagh & Contreras,2012*). These approaches start with singleton clusters and iteratively merge two

clusters with minimum dissimilarity until only one cluster remains (Kriege et al 2014). The intercluster dissimilarity is determined by a linkage strategy and based on the dissimilarity of the objects contained in the clusters (Kriege et al 2014). The single, complete, average, median, centroid, and Ward linkage methods are well-studied and widely used (Murtagh, 1985). Introduced in 1958 (Sokal & Michener, 1958), average linkage analysis, usually referred to as UPGMA (Unweighted Pair Group Method with Arithmetic Mean), is arguably the most popular hierarchical clustering algorithm among other linkage strategy been used by many researchers (Milow et al., 2013; Srithi et al., 2012; Blanckaert et al., 2004; Singh et al 201; Gehre et al., 2016; Esposito et al., 2016). This method uses the mean similarity across all cluster data points and is a particularly practical algorithm owing to the stability of the arithmetic mean (Loewenstein et al., 2008). The present study has utilized the SAHN and UPGMA linkage strategy to clustering homegardens based on the socioeconomic and homegardens input variables. It receives as input a set of elements and a dissimilarity matrix which contains pairwise distances between all elements, and returns a hierarchy of clusters on this set. It starts by initializing a singleton-cluster for each element in the set, and then follows the closest-pair hierarchical clustering scheme. In each such iteration the distances from the new cluster to all other clusters are computed via the reduction formula. The distance between the input variables were calculated through Euclidean distance and the result were presented by leaf-labeled tree structures known as dendrograms or rooted phylogenetic trees. SAHN cluster analysis was performed using statistical program NTSYSpc version 2.02 (Rohlf, 1998)

#### **Spatial Analysis**

Ten homegardens were selected from SOM and SAHN cluster analysis. Spatial data recorded were; a) coordinates of the homegardens from geographical positioning system (taken within 1 m from the front door of each house), b) horizontal and vertical profile of homegarden plants and the identity of homegarden plants. Certain house features (e.g. height, lay-out) were also taken to facilitate in the homegarden illustrations. Plant heights were obtained either by direct measurement using measuring tape or calculated using trigonometry. The former method was only possible for shrubs. The latter method has to be used for trees and the readings for the calculation were obtained using SNDWAY Laser Distance Meter or clinometer. The horizontal profile or spatial configuration of homegardens was determined by mapping out the plant species based on four locations namely house front (HF), house rear (HR), house side (HS), and pot (POT).

#### Result

A total of 207 species of useful plants distributed among 169 genera and 78 families were recorded from homegardens in Kampung Masjid Ijok. Detailed information of these plants are shown in Table 3. Musa paradisiaca L. recorded the highest frequency of 85%. This was followed by Cocos nucifera L. (80%), Nephelium lappaceum L. (77.5%), Capsicum frutescens L. (75%), Carica papaya L (75%), Cymbopogen citratus (DC.) Stapf (72.5%), Mangifera indica L (72.5%), Curcuma domestica Valeton (67.5%), Garcinia mangostana L (62.5%), Manihot esculenta Crantz (62.5%), Lansium domesticum Corrêa (55%) and Areca catechu L (52.5%). Twelve species of useful plants in the homegardens have been also to occur in the wild such as nearby forests. These are Scorodocarpus borneensis (Baill) Becc, Eurycoma longifoli Jack, Calamus manan Miq, Garcinia cambogia (Gaertn.) Desr, Aquilaria malaccensis Benth, Nepenthes gracilis Korth, Zingziber zerumbet (L.) Smith, Baccaurea macrocarpa Müll.Arg, Etlingera megalocheilo (Griff.)A.D.Poulsen, Parkia speciosa Hassk, Pithecellobium bubalinum (Jack) Benth and Archidendron jiringa (Jack)I.C.Nielsen. At the family level, Euphorbiaceae, Araceae, Fabaceae, Arecacea, Malvaceae, Zingiberaceae and Rutaceae demonstrated the highest species composition of useful plants in homegardens with 13 species, 11 species, 10 species, 9 species, 8 species (Malvaceae & Zingiberaceae) and 7 species respectively. In term of habit, shrubs dominated the plant resource found in all homegardens with 42.03%, followed by tree (29.47%), herb (23.67%) and climber (4.83%). 43.3% of the useful plant species are exclusively used as food. 27.8% and 24% of the species were respectively used exclusively as ornamental and medicine. The remaining 4.9% of the plant species have other uses apart from food, medicine, and ornamental. These are grouped under the category miscellaneous.

Summary statistics of homegarden attributes and the household head socio-economic data that were used as input variables to construct SOM and SAHN are shown in Table 1 and Table 2. Figure 3 illustrates SOM component planes generated using input variables from Table 1 and Table 2. The SOM component plane map provides a graphic representation of relationship between each input variable with the diversity of plant species in the homegardens. The quantization error of the map was recorded as 0.00 and the topographic error 0.04. Inspection of SOMs indicates that the region with high d-values for size of homegardens coincides with those of food, ornamental, and medicinal plants. Region of high d-value in Shannon index coincides with region of high d-value in Evenness index. Region of low d-value in income coincides with high d-values in both the Shannon and Evenness indices. The Shannon and Evenness indices of homegarden useful plants range from 2.16 to 3.61 and 0.782 to 0.965 respectively (Table 1).

SAHN clusters generated from input variable (Table 1 and Table 2) produced two big clusters where 38 of the homegardens falls into either one of the two clusters. SAHN clusters are made to match with the SOM U-matrix by cutting the former at Euclidean coefficient 4.301. The SOM U-matrix (Figure 5) generated using input variables from Table 1 and Table 2 indicate at

least seven clusters. The boundary of each of the seven clusters is colored red in Figure 5 that corresponds to clusters from SAHN clustering method (Figure 4) in which Cluster 1 (HG2-HG16-HG33-HG18-HG35-HG38-HG20-HG25-HG28-HG32), Cluster 2 (HG6-HG11-HG22), Cluster 3 (HG4-HG27-HG14-HG39), Cluster 4 (HG19-HG26-HG29-HG34-HG40), Cluster 5 (HG3-HG7-HG15-HG13-HG31), Cluster 6 (HG8-HG21-HG12-HG9-HG10-HG37-HG23) and Cluster 7 (HG24-HG30). Homegardens (HG1, HG5, HG17, and HG36) do not fit into the seven clusters in the U-matrix and SAHN.

Homegardens were polygonal in shape with four to five sides. Each homegarden area can be spatially distinguished by its location relative to the side of the house that faces it. Hence, each homegarden area are distinguished into (1) house front (HF) which is facing the house main door; (2) house rear (HR) which facing the opposite end of house front; (3) house side (HS)which facing either the left or right of the house. Homegarden plants were either grown on landed ground or in pots (POT) (4). Most of the ornamental plants are grown in pots in house front (HF), while food and medicinal plants are found in house rear and house side.

All ten homegardens selected from SOM and SAHN clustering showed layer ranging from two to five layers (strata). Although the numbers of layer are varied, three out of ten homegardens namely HG13, HG17 and HG37 contained five layers that started at ground level and rose to 20m or more to the dominant tree stratum. The herbaceous stratum or ground stratum started on the homegardens floor rose to 1m and was comprised of annual and perennial herbs, creepers and lower shrub. The second stratum, the shrub stratum, was from 1m to 5m and was comprised of shrub. The third stratum, the understory stratum (5m-10m), was dominated by fruit tree. The canopy layer was the tall tree stratum which rose from 10 to 20m. The fifth layer namely emergent layer was the last stratum and only contained two species of plants such as *Durio zibethinus* and *Melia excelsia*.

### NOT PEER-REVIEWED

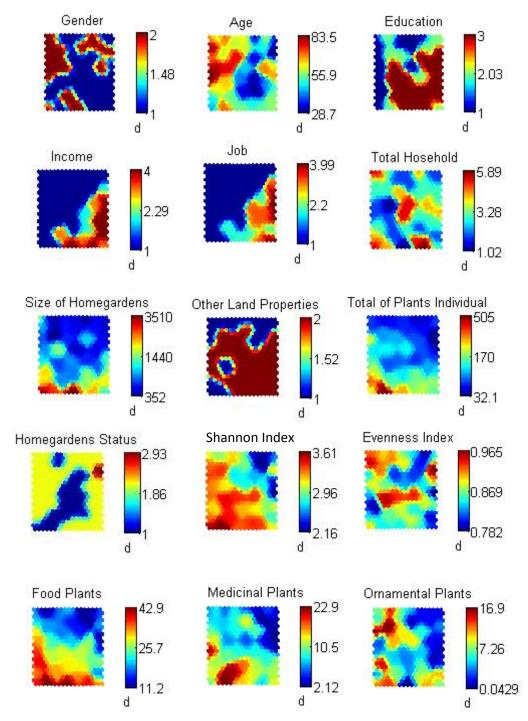


Figure 3 - SOM maps representing the relationship between 15 variables

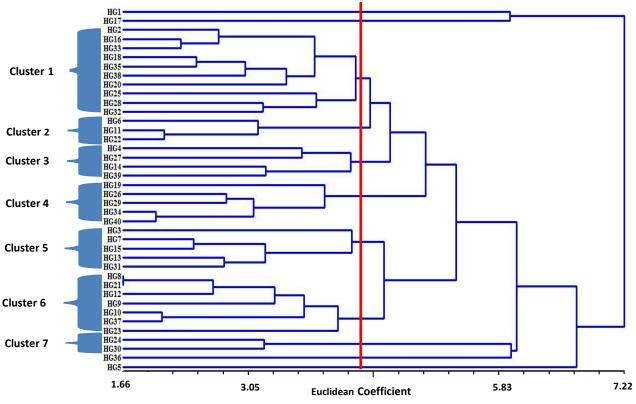


Figure 4 - SAHN Cluster Analysis shows seven clusters of homegardens

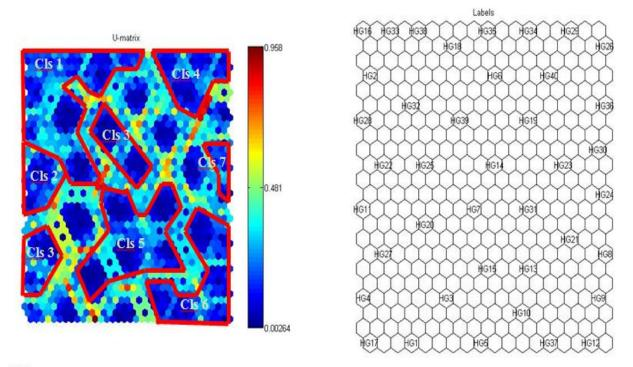


Figure 5- U-Matrix for self-organizing maps shows seven clusters of homegardens




Homegarden 1



Homegarden 4



Homegarden 7



Homegarden 13

Homegarden 18

Homegarden 17



Homegarden 27



Figure 6- Illustration for vertical structure of the ten tropical homegardens in Malaysia

#### Discussion

The total of species recorded in the present study is higher than recorded by similar study by Milow et al., (2011) on plant resource of another village in the state of Perak where the villagers are mostly paddy farmers. The number of species in families of plants found in homegardens in the present study showed an agreement with the species diversity in family reported for other tropical homegardens. Milow et al., (2013) indicates that Euphorbiaceae, Leguminosae and Zingiberaceae are three most diverse families of plants in homegardens of the Orang Asli in Negeri Sembilan. Saikia et al., (2012) also noted that Euphorbiaceae had the highest number of species followed by Moraceae and Poaceae in homegardens of Upper Assam, India. Akinnifesi et al., (2010) reported that the most common plant families in urban homegardens of a city in Northern Brazil were Arecaceae, Caesalpinaceae, Anarcadiaceae, Poaceae, Bignoniaceae, and Mimoseae. The highest Shannon diversity index recorded in this study was in agreement with other tropical homegardens. The Shannon diversity index also known as Shannon-Wiener index (H) (Shannon and Weaver 1949) is the most common measures of biodiversity, which is derived from information theory (Mendes et al, 2008). The index has been widely used in the last fifty years and they are appealing because they summarize, in a single number, a partial description of species richness (S) and species evenness (E) (Mendes et al, 2008). Thus, they make simple comparisons of samples possible (Hubalek, 2000). The value of Shannon Weiner Diversity Index usually falls between 1.5 and 3.5, only rarely it surpasses 4.5 (Bibi and Ali, 2013). Comparison of Shannon Index value of useful plants in homegardens between different localities is summarized in Table 4. It shows species diversity of useful homegarden plants varies between localities regardless of their proximity. Homegarden size and soil property are suspected to be the contributing factors. Nonetheless, the Shannon Index value for useful homegarden plants of Kampung Masjid Ijok lies well within the index value range for useful homegarden plants in other localities.

Evenness is a measure of the relative abundance of different species making up the richness of an area. It may be defined as 'the degree to which the abundances are equal among the species present in a sample or community' (*Molinari, 1989*). The evenness index is typically on a scale ranging from near 0, which indicates low evenness or high single-species dominance, to 1, which indicates equal abundance of all species or maximum evenness (*Routledge, 1980*; *Alatalo, 1981*). The present study shows the evenness index ranging from 0.774 to 0.96902 indicated homegardens in Kampung Masjid Ijok is species richness and the individuals over species are equally distributed. According to *Fernandes and Nair (1986)* the species distribution in homegardens is determined by a few factors, including socio-economic factor, market demands as well as environmental factors and dietary habits.

This study shows that SOM, with the aid of SAHN clustering technique, can be used to visualize relationships between socioeconomic factor and homegarden variables with respect to diversity of plant resource based on the Shannon diversity index and Evenness index. Results of SOM techniques prove its ability to visualize these relationships with lowest quantization and

topographic errors approximately were 0.00 and 0.04. SOM result showed that the size of homegardens is one of the main factors affecting the diversity of plant resource in homegardens. The large homegardens (indicated in light colour in component planes), coincides with high values of Shannon diversity index and average value of evenness index. This indicates that large homegardens contains high species of plant resource and the individuals over the species are averagely distributed. Moreover, the large homegardens are also contained high species of food, medicinal and ornamental plants as per visualized in SOM component planes. This finding is also in agreement with the report by *Mekonen et al.*, (2015) which indicated that useful plant species diversity is high when the size of homegardens is increases. The Brazillian homegardens also shows higher species diversity associated with large homesteads (*Albuquerque et al.*, 2005). A study conducted in southern Ethiopia (*Abebe*, 2005) also revealed that the size of homegardens is correlated with the diversity of plant resource, whereby the increases size of homegardens, so does the diversity of plant species.

Locality (Province/State, Country)	Shannon Index range or	References
	average	
Kampung Masjid Ijok (Perak, Malaysia)	2.16 - 3.61	present study
Bali Aga villages (Bali, Indonesia)	0.92 - 1.13	Sujarwo et al., 2015
Several villages of Andaman and Nicobar islands	1.3	Pandey et al., 2007
(Andaman and Nicobar, India)		
Villages within Thrissur district (Kerala, India)	1.15 - 1.42	Mohan et al., 2007
Nibujon village, El Recreo village (both in	1.63 – 1.79	Wezel and Bender,
Alexander von Humboldt National Park) and		2003
Baitiquirí village (all in eastern Cuba, Cuba)		
Selected homegardens (4 provinces (Sukhothai;	1.9 - 2.7	Gajaseni and Gajaseni,
Srisatchanalai; Ayudhaya; Nonthaburi) Thailand)		1999
Three villages (Hoa Bac, Phong Thu and Hung Thai)	0.54 - 0.78	Vlkova et al., 2011
(Thua Thien Hue, Vietnam)		
Homegaredens in two Chibchan Amerindian	3.17 - 3.82	Zaldivar et al., 2002
Reserves) (Lower Talamanca, Costa Rica)		
Villages of Gazipur Sadar subdistrict (Gazipur,	3.43	Rahman et al., 2005
Bangladesh)		
Homegardens in Sebeta-Awas District (Oromia	2.8 - 3.5	Mekonen et al., 2015
Region, Ethiopia)		
Homegardens in three Hmong and three Mien	4.56 - 5.06	Srithi et al., 2012
villages (Nan province, Thailand)		
Homegardens in nine villages in 3 subdistricts	6.63 - 7.34	Ahmed and Rahman,
(Gazipur Sadar, Kaliakair and Kapasia,) (Gazipur,		2013
Bangladesh)		

Table 4 - A comparison of Shannon Index values for homegardens from various localities

Socioeconomic status and livelihood conditions may impact the species composition in the homegardens. Results obtained from SOM in this study indicate that income and source of income of homegarden head of household is negatively correlated to the diversity index. Homegardens owner who were work as a rubber tapper and get less income (indicated in dark color in component planes) shows high values of both Shannon diversity index and evenness index (indicated in light color in component planes). They planted their homegardens with diverse of food and medicinal plants and *Musa paradisiaca* (Banana) is the most dominant plant found in their homegardens. The bananas are sold to the middle man as an extra source of income. Studies in other region also indicated the same finding which reported that homegardens be able to support food system (*Buchmann, 2009; Cabalda et al., 2011;* Kumar and Nair, 2004), mitigate economic hardship and provide additional income for households (*Drescher et al., 2006; Méndez et al., 2001; Schupp and Sharp, 2012; Smith et al., 2013*). Level of educations among homegardens owner irregularly distributed with no obvious trend as shown in component planes. *Whitney et al., (2017)* also reported that farmers' education had no significant effect on homegarden crop diversity.

Results obtained from SOM in this study indicates that gender, total member in a household, homegarden status and other land properties did not shows an obvious pattern to the diversity of plant resource in homegardens. However, in the literature it has been reported that gender have an important role in the management of homegardens and thus affecting its biodiversity. Ahmad et al., (1980) reported that certain group of plants, especially commercial crops which including fruit trees and coconut are managed by men, while other groups (tubers, spices, vegetables, ornamentals) are managed by women. Moreover, it has been reported that women have much role in the cultivation of medicinal plants, use and herbal preparation. In Nicoya, Costa Rica, it was noted that although men and women had equal knowledge of the part used, women had greater knowledge of medical species, the forms of preparation and application than men (Ochea et al, 1999; Howard, 2006). In Tanzania, men harvest fuel and fodder tree, while women harvest fodder grasses and herbs (Fernandes et a.l, 1984). Besides, SOM component planes also indicates that homegardens owner who aged more than 50 years old show high diversity of plant resource compared to the younger owner. This trend also been reported by other studies (Gbedomon et al., 2015; Avohou et al., 2012). Young people tend to be selectively use and manage plants of interest (Gbedomon et al., 2015) and produce plants with attractive market value and the diversity of plant within their homegardens would continuously be adapted to local market demand (Avohou et al., 2012).

An application of SOM techniques prove its suitability to be an extremely powerful tool for identification the effect of socioeconomic factors and homegardens variable towards diversity of plant resource. Number of clusters identified from SOM Umatrix and SAHN clustering method were consistent with each other proved that computing method and traditional conventional method produced the same result but different visualization output. Both of them have their own strength and it is evident from this work that it is possible to combine them for better understanding in the study of homegardens. SOM U-matrix has an ability to view the cluster in hexagonal color code but SAHN output display in dendogram unit. SAHN has an advantage of resolving any obscure clusters produced from SOM.

Even though the maximum layered (emergent layer) was measured in this study, but only two species of plants can reached this layer. It has been reported by the homegardens owner that both the Durio zibethinus and Melia excelsia are located in the gardens before the current homegardens owner took place from their ancestors. It is learnt that the age of the plants to be more than 90 years old. Aziz et al., (2017) reported that height of Durio zibethinus tree or also known as Durian among local community are ranged from 10 to 25 meter. Likewise, Melia excelsia can reach up to 50 meter as per recorded by Joker (2000). The multi-layered vegetation structure among the homegardens studied offers many benefits and advantages as been reported by other researchers. Among the benefits were including favorable microclimate, reduced risk of pests and diseases, efficient use of resources, year-round availability of products and soil fertility maintenance. Thus, plant species diversity in homegardens considered as contributing substantially to the sustainability of the system (Soemarwoto and Conway, 1991; Torquebiau, 1992). All the 10 homegardens studied spatially distinguished by its location into four configurations relative to the side of the house that faces it. Ornamental plants are mostly concentrated close to the house especially in front and the side of the house, while edible and medicinal plants are found at rear of the house. This finding is an agreement with the homegardens in other tropical country (Blanckaert et al., 2004)

#### Conclusion

This study provides insight about the feasibility of combining SOM, SAHN and spatial analysis to study on homegardens. SOM can be used for analyzing the effect on socioeconomic factors and homegardens variables towards diversity of plant resource. A conclusion can be drawn that using such method may be useful tools to get better insight for the homegarden study. However, application SOM seems has not been developed to its full potential especially in homegardens research. More studies are required to further improve its performance in field of homegardens.

#### Acknowledgements

We thank the University of Malaya and the Ministry of Education of Malaysia for providing facilities and funds that enable this study to be carried out.

#### **Competing Interests**

The authors declare that they have no competing interest.

#### Declarations

Publication of this article was funded by PG072-2013A, RF193-12SUS and LL023-16SUS provided by University of Malaya and MyBrain 15 Scholarship provided by Ministry of Education of Malaysia. This study is also to be a part of a PhD dissertation of the first author.

#### References

**Abdoellah OS, Hadikusumah HY, Takeuchi K, Okubo S, Parikesit. 2006.** Commercialization of homegardens in an Indonesian village: vegetation composition and functional changes. *Agrofor Syst* **68**:1–13

Abebe T. 2005. Diversity in homegarden agroforestry systems of Southern Ethiopia. PhD dissertation, Wageningen University, Netherlands

Abebe T, Wiersum KF, Bongers F. 2010. Spatial and temporal variation in crop diversity in agroforestry homegardens of southern Ethiopia. *Agroforestry Systems* **78**:309–322.

Alam M. 2011. Tropical homegardens in Bangladesh: characteristics and sustainability. In: Sustainable Agriculture Reviews 6: Alternative Farming Systems, Biotechnology, Drought Stress and Ecological Fertilisation. Edited by Lichtfouse E. Dordrecht, The Netherlands. Springer Science

Alam M, Furukawa Y, Mika M. 2010. Perceptions, Preferences, and Attitude of Bangladesh Farmers Towards Homegarden Farming Systems. *Small-scale Forestry* 9:213–226

Agatonovic-Kustrin S, Beresford R .2000. Basic concepts of artificial neural network (ANN) modeling and its application in pharmaceutical research. *J. Pharm. Biomed. Anal* 22:717–727, http://dx.doi.org/10.1016/S0731-7085(99)00272-1.

Aguilar-Stoen M, Moe SR, Camargo-Ricalde SL. 2009. Home gardens sustain crop diversity and improve farm resilience in Candelaria Loxicha, Oaxaca, Mexico. *Hum Ecol* 37:55–77

Ahmad H, Martadihardj A, Suharto. 1980. Social and cultural aspects of homegardens. In: Tropical Ecology and Development: Proceedings of the Vth International Symposium of Tropical Ecology, Kuala Lumpur, International Society of Tropical Ecology 453-457.

Ahmed MFU, Rahman SML. 2013. Profile and Use of Multi-Species Tree Crops in the Homesteads of Gazipur District, Central Bangladesh. *Journal of Sustainable Agriculture* 24(1):81-93

Akinnifesi FK, Sileshi G, Dacosta J, Demoura EG, Dasilva RF, Ajayi OC, Linhares JFP, Akinnifesi AI, Dearaujo M, Rodrigues MAI. 2010. Floristic composition and canopy structure of home-gardens in São Luís city, Maranhão State, Brazil. *Journal of Horticulture and Forestry* 2:72-86

Alatalo, RV. 1981. Problems in the measurement of evenness in ecology. Oikos 37:199–204.

Albuquerque UP, Andradeb LHC, Caballeroc J. 2005. Structure and floristics of homegardens in Northeastern Brazil. *Journal of Arid Environments* 62: 491-506

Ali AMS. 2005. Home gardens in smallholder farming systems: Examples from Bangladesh. *Hum Ecol* 33:245–270

Avohou HT, Vodouhe RS, Dansi A, Kpeki B, Bellon M. 2012. Ethnobotanical Factors Influencing the Use and Management of Wild Edible Plants of Agricultural Environments in Benin. Ethnobotany Research & Applications 10:571-592

Aziz SA, Clements GR, McConkey KR, Sritongchuay T, Pathil S, Yazid MNHA, Arceiz AC, Forget PM, Bumrungsri S. 2017. Pollination by the locally endangered island flying fox (Pteropus hypomelanus) enhances fruit production of the economically important durian (Durio zibethinus). *Ecology and Evolution* **7**:8670–8684.

**Bassullu C, Tolunay A. 2010.** General characteristics of traditional homegarden involving animal practices in rural areas of Isparta Region of Turkey. *J Anim Vet Adv* **9**:455–465

**Bibi F, Ali Z. 2013**. Measurement of diversity indices of avian communities at taunsa barrage wildlife sanctuary, Pakistan. *The Journal of Animal & Plant Sciences* **23**(2): 469-474

Blanckaert I, Swennen RL, Flores PM, Lopez RI, Saade RL . 2004. Floristic composition, plant uses and management practices in homegardens of San Rafael Coxcatlan, valley of Tehuacan-Cuicatlan, Mexico. *Journal of Arid Environments* 57: 39-62

**Brouwer C, Hoevenaars J, Van Bosch B, Hatcho N, Heibloem M. 1992.** Irrigation Water Management Training Manual no. 6-Scheme Irrigation Water Needs and Supply. FAO, Rome, Italy.

Buchmann C. 2009. Cuban home gardens and their role in social–ecological resilience. *Hum Ecol* 37:705–721. doi: 10.1007/s10745-009-9283-9

**Cabalda AB, Rayco-Solon P, Solon JAA, Solon FS. 2011**. Home gardening is associated with Filipino preschool children's dietary diversity. *J Am Diet Assoc* **111**:711–715. doi: 10.1016/j.jada.2011.02.005

**Camara G, Monteiro AM, Fucks SD, Carvalho MS. 2004.** Spatial Analysis and GIS: A Primer. International Postgraduate Course on Geographic Information Technologies. Castellon, Spain. <u>http://edugi.uji.es/Camara/spatial</u> analysis primer.pdf

Carvalho TKN, Abreu DBdO, de Lucena CM, Pedrosa KM, Neto CFAdV, Alves CAB, Félix LP, Florentino ATNF, Alves RRdN, de Andrade LA, de Lucena RFP.2013. Structure and Floristics of Home Gardens in an Altitudinal Marsh in Northeastern Brazil. *Ethnobotany Research & Applications* 11:029-048

**Cereghino R, Ruggiero A, Marty P, Angélibert S. 2008**. Biodiversity and distribution patterns of fresh water invertebrates in farm ponds of a south-western French agricultural landscape. *Hydrobiologia* **597(1)**: 43–51.

Céréghino R, Park YS. 2009. Review of the self-organizing map (SOM) approach in water resources: commentary. *Environmental Modelling & Software* 24(8): 945-947

Chiang YM, Cheng WG, Chang FJ. 2012. A hybrid artificial neural network- based agrieconomic model for predicting typhoon-induced losses. *Nat. Hazards* 63(2):769-787

**Christanty L. 1990**. Homegardens in tropical Asia, with special reference to Indonesia. pp. 9-20. In: K. Landauer & M. Brazil (eds.) Tropical Home Gardens. United Nations University Press, Tokyo, Japan.

**Coomes OT, Ban N.2004**. Cultivated plant species diversity in home gardens of an Amazonian peasant village in northeastern Peru. *Econ Bot* **58(3)**:420–434

**Day WH, Edelsbrunner H.1984**. Efficient algorithms for agglomerative hierarchical clustering methods. Journal of Classification **1(1)**: 7-24

**de la Cerda HEC, Mukul RRG. 2008.** Homegarden production and productivity in a Mayan community of Yucatan. *Hum Ecol* **36**:423–433

de Clerck, F. A. J. and P. Negreros-Castillo. 2000. Plant species of traditional Mayan homegardens of Mexico as analogs for multistrata agroforests. *Agroforestry Systems* **48**:303–317

**Drescher A, Holmer R, Iaquinta D. 2006**. Urban homegardens and allotment gardens for sustainable livelihoods: Management strategies and institutional environments. In: Tropical Homegardens. *Springer* 317–338.

**Erb RJ. 1993**. Introduction to Backpropagation Neural Network Computation. http://dx.doi.org/10.1023/A:1018966222807

**Esposito LA, Gupta S, Streiter F, Prasad A, Dennehy JJ. 2016.** Evolutionary interpretations of mycobacteriophage biodiversity and host-range through the analysis of codon usage bias. Microbial Genomics. DOI: 10.1099/mgen.0.000079

**Eyzaguirre PB, Linares OF.2010**. Intorduction. In Homegardens and Agrobiodiversity. Edited by Eyzaguirre PB, Linares OF. Washington DC, USA: Smithsonian Books:1–28.

FAO. 1999a. Agricultural Biodiversity, Multifunctional Character of Agriculture and Land Conference, Background Paper 1. Maastricht, Netherlands.

**Faber M, Venter SL, Benade AS.2002.** Increased vitamin A intake in children aged 2–5 years through targeted home-gardens in a rural South African community. *Public Health Nutr* **5**(1):11–16

**Ferdous Z, Dattaa A, Anal AK, Anwar M,Khan ASMMR. 2016.** Development of home garden model for year round production and consumption for improving resource-poor household food security in Bangladesh. *Wageningen Journal of Life Sciences*. http://dx.doi.org/10.1016/j.njas.2016.05.006

**Fernandez ECM, O'kting'ati A, Maghembe JM. 1984**. The Chagga homegardens: a multistoreyed cropping system on Mount Kilimanjaro (Northern Tanzania). *Agroforest Syst* **2**: 73-86.

**Fernandes ECM, Nair PKR**. **1986**. An evaluation of the structure and function of tropical home gardens. Agricultural Systems **21**(4): 279-310

**Freitas MGR, Honorio NA, Codeco CT, Werneck GL, Degallier N. 2012**. Spatial Studies on Vector-Transmitted Diseases and Vectors. *Journal of Tropical Medicine*. *http://dx.doi.org/10.1155/2012/573965* 

**Gajaseni N, Gajaseni J. 1999**. Ecological Rationalities of the Traditional Home Garden System in the Chao Phraya Basin, Thailand. Agroforestry Systems **46**(**1**): 3–23

Galluzzi G, Eyzaguirre P, Negri V. 2010. Home gardnes: neglected hotspots of agrobiodiversity and cultural diversity. *Biodivers Conserv*. DOI 10.1007/s10531-010-9919-5

Galhena DH, Freed R, Maredia KM. 2013. Home gardens: a promising approach to enhance household food security and wellbeing. *Agriculture & Food Security* 2:8

**Gbedomon RC, Fandohan AB, Salako VK, Idohou AFR, Kakaï RG, Assogbadjo AE. 2015.** Factors affecting home gardens ownership, diversity and structure: a case study from Benin. *Journal of Ethnobiology and Ethnomedicine* **11**:56

**Gbedomon RC, Assogbadjo AE, Salako VK, Fandohan AB, Kakaï RG. 2016.** Exploring the spatial configurations of home gardens in Benin. *Scientia Horticulturae* **213**: 13-23

Gehre F, Kumar S, Kendall L, Ejo M, Secka O, Anyinam BO, Abatih E, Antonio M, Berkvens D, de Jong BC. 2016. A Mycobacterial Perspective on Tuberculosis in West Africa:

Significant Geographical Variation of M. africanum and Other M. tuberculosis Complex Lineages. PLOS *Neglected Tropical Diseases*. DOI:10.1371/journal.pntd.0004408

Hasan S, Sap MNM. 2010. Pest Clustering With Self Organizing Map for Rice Productivity. *Int. J. Advance. Soft Comput. Appl* 2:2.

Haykin SS.1999. Neural Networks: A Comprehensive Foundation.Prentice-Hall, Upper Saddle River, NJ, USA.

**Hochegger K. 1998**. Farming Like the Forest – Traditional Home Garden Systems in Sri Lanka. Margraf, Weikersheim, Germany

**Howard PL. 2006**. Gender and social dynamics in swidden and homegardens in Latin America In: Kumar BM and Nair PKR (eds), Tropical homegardens: A time-tested example of sustainable agroforestry. *Springer Science, Dordrecht* 159-182.

Huerta E, Wal HVD. 2012. Soil macroinvertebrates' abundance and diversity in home gardens in Tabasco, Mexico, vary with soil texture, organic matter and vegetation cover. *European Journal of Soil Biology* **50**: 68-75

Hubalek Z. 2000. Measures of species diversity in ecology: an evaluation. *Folia Zool* **49**: 241-260.

**Ijinu TP, Anish N, Shiju H, George V, Pushpangadan P.2011**. Home gardens for nutritional and primary health security of rural poor of South Kerala. *Indian Journal of Traditional* 

Jøker, D. 2000. Azadirachta excelsa. Seed Leaflet, (13).

Junqueira AB, Souza NB, Stomph TJ, Almekinders CJM, Clement CR, Struik PC. 2016. Soil fertility gradients shape the agrobiodiversity of Amazonian homegardens. *Agriculture*, *Ecosystems and Environment* 221:270–281

**Karyono. 1990**. Home Gardens in Java. Their Structure and Function.. In: Landauer K. and Brazil M. eds, Tropical Home Gardens. The United Nations University, Tokyo, Japan

Kohonen T. 2001. Self-Organizing Maps, 3rd edition. Springer, Berlin, Germany

Kohonen T. 1990. The Self-Organizing Map, Proceeding of IEEE. 78(9): 1464-1480

Kohonen T. 1989. Self-Organization and Associative Memory, third ed., Springer-Ver- lag

Kumar BM, Nair PR. 2004. The enigma of tropical homegardens. Agroforestry System. 61:135–152.

**Kriege N, Mutzel P, Schafer T. 2014.** Practical SAHN Clustering for Very Large Data Sets and Expensive Distance Metrics. *Journal of Graph Algorithms and Applications* **18**(**4**): 577{602

**Loewenstein Y, Portugaly E, Fromer M, Linial M. 2008.** Efficient algorithms for accurate hierarchical clustering of huge datasets: tackling the entire protein space. *Bioinformatics* **24** (**13**): i41–i49

Malek S, Gunalan R, Kedija SY, Lau CF, Mosleh MAA, Milow P, Lee SA, Saw A. 2018. Random forest and Self Organizing Maps application for analysis of pediatric fracture healing time of the lower limb. *Neurocomputing* **272**: 55–62

Mapongmetsem PM, Nkongmeneck BA, Gubbuk H. 2012. Socioeconomic Importance of the Banana Tree (Musa Spp.) in the Guinean Highland Savannah Agroforests. *The Scientific World Journal*. doi:10.1100/2012/350258

**Maroyi A. 2009**. Traditional home gardens and rural livelihoods in Nhema,Zimbabwe: A sustainable agroforestry system. *Int J Sustain Dev World Ecol* **16**(**1**):1–8

Matlab Release. 2013a. The MathWorks. Inc., Natick, Massachusetts, United States. 488.

Mattsson E, Ostwald M, Nissanka SP, Marambe B. 2013. Homegardens as a Multi-functional Land-Use Strategy in Sri Lanka with Focus on Carbon Sequestration. *AMBIO*. DOI 10.1007/s13280-013-0390-x

Mendez VE, Lok R, Somarriba E. 2001. Interdisciplinary analysis of homegardens in Nicaragua: micro-zonation, plant use and socioeconomic importance. *Agrofor Syst.***51**:85–96. doi: 10.1023/A:1010622430223

Mendes RS, Evangelista LR, Thomaz SM, Agostinho AA, Gomes LC. 2008. A unified index to measure ecological diversity and species rarity. *Ecography* **31**: 450456

Mekonen T, Giday M, Kelbessa E. 2015. Ethnobotanical study of homegarden plants in Sebeta-Awas District of the Oromia Region of Ethiopia to assess use, species diversity and management practices. Journal of Ethnobiology and Ethnomedicine 11:64

Merdun H. 2011. Self-organizing map artificial neural network application in multidimensional soil data analysis. *Neural Comput* 20(8):1295-1303

Millat-e-Mustafa M, Teklehaimanot Z, Haruni AKO.2002. Traditional uses of perennial homestead garden plants in Bangladesh. *Forests Trees Livelihoods* 12:235–256

Milow P, Malek S, Mohammad NS, Ong HC. 2013. Diversity of Plants Tended or Cultivated in Orang Asli Homegardens in Negeri Sembilan, Peninsular Malaysia. *Human Ecology* 41 (2):325-331 Milow P., Ghazali N.H., Mohammad N.S. & Ong H.C. 2011. Characterization of plant resource at Kampung Parit Tok Ngah Perak Malaysia. *Scientific Research and Essays* 6(13): 2606-2618

Mohan S, Nair PKR, Long AJ. 2007. An Assessment of Ecological Diversity in Home Gardens: A Case Study from Kerala State, India. *Journal of Sustainable Agriculture* 29(4) : 135–153

**Mohan S, Alavalapati JRR, Nair PKR. 2006**. Financial analysis of homegardens: A case study from Kerala State, India. In: Kumar BM and Nair PKR (eds), Tropical homegardens: A time-tested example of sustainable agroforestry. Springer Science, Dordrecht 283–296

Molinari J .1989. A calibrated index for the measurement of evenness. *Oikos* 56:319–326

Moshou D, Wahlen S, Strasser R, Schenk A, Ramon H. 2003. Apple mealiness detection using fluorescence and self-organizing maps. *Comput. Electron. Agric* 40(1–3):103–114

Moshou D, Bravo C, West J, Wahlen S, Mc Cartney A, Ramon H. 2004. Automatic detection of 'yellowrust' in wheat using reflectance measurements and neural networks. *Comput. Electron. Agric* **44(3)**: 173-188

Motiur RM, Furukawa Y, Kawata I, Rahman MMR, Alam M. 2006. Role of homestead forests in household economy and factors affecting forest production: a case study in southwest Bangladesh. *J For Res* **11**:89–97

Murtagh F, Contreras P. 2012. Algorithms for hierarchical clustering: an overview. WIREs *Data Mining Knowl Discov* 2(1):86-97

**Murtagh F.1985.** Multidimensional clustering algorithms. In *COMPSTAT Lectures 4*, Wuerzburg. Physica-Verlag.

Mustafa MDME, Hall JB, Teklehaimanot Z. 1996. Structure and floristic of Bangladesh homegardens. *Agroforestry System* 33: 263-280

**Ochea L, Fassaert C, Somarriba E, Schlonvoight A. 1999**. Medicinal and food plants in Nicoya, Costa Rica: there are differences in what men know and women know. *Agroforest Today* 11:1-2, 11-12.

**Ochse JJ, Terra GJA. 1934**. Research on the Economic and Agricultural Condition and Food Consumption in Koetowinangoen. Landbouw. The Netherlands: Publisher unknown 10

**Parra F, Blancas JJ, Casas A. 2012.** Landscape management and domestication of Stenocereus pruinosus (Cactaceae) in the Tehuacán Valley: human guided selection and gene flow. *Journal of Ethnobiology and Ethnomedicine* **8**:32

**Rahman MM, Furukawa Y, Kawata I. 2005**. Homestead Forest Resources and their Role in Household Economy: A Case Study in the Villages of Gazipur Sadar Upazila of Central Bangladesh. *Small-scale Forest Economics, Management and Policy* **4**(**3**):359-376

**Ramli MR, Milow P, Chooi OH. 2015**. Traditional Knowledge of a Practitioner in Medicinal Plants of Masjid Ijok Village, Perak, Malaysia. *Ethno Med* **9**(**1**): 59-66

Reyes-García V, Aceituno L, Vila S, Calvet-Mir L, Garnatje T, Jesch A, Lastra JJ,Parada M, Rigat M, Vallès J, Pardo-De Santayana M. 2012. Home gardens in threemountain regions of the Iberian peninsula: description, motivation forgardening, and gross financial benefits. *J* Sustain Agric 36:249–270

Routledge, RD. 1980. Bias in estimating the diversity of large, uncensused communities. *Ecology* 61:276–281.

Rugalema GH, Okting'ati A, Johnsen FH. 1994. The homegarden agroforestry system of Bukoba district, Northwestern Tanzania.Farming system analysis. *Agrofor Syst* 26:53–64

**Park YS, Tison J, Lek S, Giraudel JL, Coste M, Delmas F. 2006**. Application of a selforganizing map to select representative species in multivariate analysis: A case study determining diatom distribution patterns across France. *Ecological Informatics*, **1**(3):247 – 257.

**Pandey CB, Rai RB, Singh L, Singh AK. 2007**. Home Gardens of Andaman and Nicobar, India. *Agricultural Systems* 92(1–3): 1-22

**Rohlf FJ. 1998**. NTSYSpc Numerical Taxonomy and Multivariate Analysis System Version 2.0 User Guide. Applied Biostatistics Inc., Setauket, New York

Ruggiero A, Céréghino R, Figuerola J, Marty P, Angélibert S. 2008. Farm ponds make a contribution to the biodiversity of aquatic insects in a French agricultural landscape. *C.R. Biol* 331(4):298–308

Saikia P, Choudhury BI, Khan AL. 2012. Floristic composition and plant utilization pattern in homegardens of Upper Assam, India. *Tropical Ecology* **53**(1): 105-118

Schupp JL, Sharp JS. 2012. Exploring the social bases of home gardening. *Agric Hum Values* 29:93–105. doi: 10.1007/s10460-011-9321-2

Seneviratne G, Kuruppuarachchi KAJM, Somaratne S, Seneviratne KACN. 2010. Nutrient cycling and safety-net mechanism in the tropical home gardens. *Int J Agric Res* **5**(7):529–542

Shannon CE, Weaver EW. 1949. The mathematical theory of communication. Univ. of Illinois.

Smith VM, Greene RB, Silbernagel J. 2013. The social and spatial dynamics of community food production: A landscape approach to policy and program development. *Landsc Ecol* 28:1415–1426. doi: 10.1007/s10980-013-9891-z

Singh P, Nag A, Parmar R, Ghosh S, Bhau BS, Sharma RK. 2015. Genetic diversity and population structure of endangered *Aquilaria malaccensis* revealed potential for future conservation. Journal of Genetics **94(4)**: 697–704

Srithi K, Trisonthi C, Wangpakapattanawong P, Srisanga P, Balslev H. 2012. Plant Diversity in Hmong and Mien Homegardens in Northern Thailand. Economic Botany 66(2): 192–206

Soemarwoto O, Conway GR. 1991. The Javanese homegardens. J Farm Syst Res-Ext 2: 95-118.

**Sokal R, Michener C. 1958.** A statistical method for evaluating systematic relationships. University of Kansas Science Bulletin **38**:1409–1438.

**Sujarwo W, Caneva G. 2015**. Ethnobotanical Study of Cultivated Plants in Home Gardens of Traditional Villages in Bali (Indonesia). *Human Ecology* **43**(**5**) : 769-778

Sujarwo W, Arinasa IBK, Caneva G, Guarrera PM. 2015. Traditional Knowledge of Wild and Semi-Wild Edible Plants Used in Bali (Indonesia) to Maintain Biological and Cultural Diversity. *Plant Biosystem* **150**(5):971-976

Sunwar S, Thornstrom CG, Subedi A, Bystrom M. 2006. Home gardens in western Nepal: opportunities and challenges for on-farm management of agrobiodiversity. *Biodiversity and Conservation* **15**(13): 4211-4238

**Tangjang S, Arunachalam A. 2009.** Role of traditional home gardens systems in Northeast India. *Indian Journal of Traditional Knowledge* **8**(1):47-50

**Tasdemir K, Wirnhardt C. 2012**. Neural network-based clustering for agriculture management. *EURASIP J. Adv. Signal Process* **1**:13

Thompson JL, Gebauer J, Hammer K, Buerkert A. 2010. The structure of urban and periurban gardens in Khartoum, Sudan. *Genet Resour Crop Evol* 57:487–500

**Timsuksai P, Rambo AT. 2014.** The Influence of Culture on Agroecosystem Structure: A Comparison of the Spatial Patterns of Homegardens of Different Ethnic Groups in Thailand and Vietnam. *Plos One.* https://doi.org/10.1371/journal.pone.0146118

**Torquebiau E. 1992.** Are tropical agroforestry home gardens sustainable? *Agriculture, Ecosystems and Environment* **41:** 189-207

Trinh LN, Watson JW, Hue NN, De NN, Minh NV, Chu P, Sthapit BR, Eyzaguirre PB.2003. Agrobiodiversity conservation and development in Vietnamese home gardens. *Agric Ecosyst Environ* 97:317–344

Tyystjarvi E, Koski A, Keränen M, Nevalainen. 1999. The Kautsky curve is a built-in barcode. *Biophys J* 77(2) : 1159–1167

**Vanninen I, Worner S, Huusela-Veistola E, Tuovinen T, Nissinen A, Saikkonen K. 2011**. Recorded and potential alien invertebrate pests in Finnish agriculture and horticulture. *Agric*. *Food Sci* **20(1)** : 96-114

Verchot LV, Noordwijk MV, Kandjii S, Tomich T, Ong C, Albrecht A, Mackensen J, Bantilan C. 2007. Climate change: Linking adaptation and mitigation through agroforestry. *Mitigation and Adaptation Strategies for Global Change* **12**:901-918.

Vlkova M, Polesny Z, Verner V, Banout J, Dvorak M, Havlik J, Lojka B, Ehl P, Krausova J. 2011. Ethnobotanical Knowledge and Agrobiodiversity in Subsistence Farming: Case Study of Home Gardens in Phong My Commune, Central Vietnam. Genetic Resources and Crop Evolution 58(5): 629–644

Wang B, Li H, Sun D. 2014. Social-Ecological Patterns of Soil Heavy Metals Based on a Self-Organizing Map (SOM): A Case Study in Beijing, China. *Int. J. Environ. Res. Public Health* 11: 3618-3638. doi:10.3390/ijerph110403618

Wezel A, Bender S. 2003. Plant Species Diversity of Home Gardens of Cuba and its Significance for Household Food Supply. *Agroforestry Systems* 57(1): 37–47

Whitney CW, Luedeling E, Tabuti JRS, Nyamukuru A, Hensel O, Gebauer J and Kehlenbeck K. 2017. Crop diversity in homegardens of southwest Uganda and its importance for rural livelihoods. *Agric Hum Values*. DOI 10.1007/s10460-017-9835-3

Zaldivar ME, Rocha OJ, Castro E, Barrantes R. 2002. Species diversity of edible plants grown in homegardens of Chibchan Amerindians from Costa Rica. *Human Ecology* **30**:301–316.

Family	Scientific Name	Local Name	Habit	Use	Part Used	Frequency in all homegarden s (%)
Acanthaceae	Acanthus ebracteatus Vahl	Jeruju Hitam	Herb	Medicinal	Root	7.5
	Andrographis paniculata (Burm.f.) Wall. ex Nees	Hempedu Bumi	Herb	Medicinal	Whole Plant	2.5
	<i>Clinacanthus</i> <i>nutans</i> (Burm. fil.) Lindau	Belalai gajah	Shrub	Medicinal	Leaves	5
	Rhinacanthus communis Nees	Ubat Kurap	Herb	Medicinal	Leaves	2.5
	Ruellia tweediana Griseb.	Bunga Ungu	Shrub	Ornamental	-	17.5
Agavaceae	Agave americana L.	Kelumpang Telur	Shrub	Ornamental	-	5
	Cordyline terminalis Linn.Kunth	Jenjuang Merah	Shrub	Ornamental	-	2.5
Alismataceae	Limnocharis flava (L.) Buchenau	Keladi itik	Herb	Vegetable	Leaves /Stem	2.5
Amaranthaceae	Amaranthus gangeticus L.	Bayam	Herb	Vegetable	Leaves	2.5
	Gomphrena globosa L.	Bunga Butang	Herb	Ornamental	-	2.5
Amaryllidaceae	Allium cepa L.	Bawang	Herb	Spice	Leaves /Tuber	2.5
	Allium tuberosum Rottler ex Spreng.	Kucai	Herb	<sup>1</sup> Vegetable/ <sup>2</sup> Medicinal	<sup>1,2</sup> Leaves	30
	Crinum asiaticum L.	Tembaga Suasa	Shrub	Ornamental	-	10

### Table 3 - Floristic information on plants resource surveyed in 40 homegardens

	Crinum pedunculatum R.Br.	Spider lily	Shrub	Ornamental	-	15
Anacardiaceae	Anacardium occidentale L.	Gajus	Tree	Food	Fruit/Seed	12.5
	Bouea macrophylla Griff.	Setar	Tree	Food	Fruit	25
	Mangifera foetida Lour.	Machang	Tree	<sup>1</sup> Food/ <sup>2</sup> Medicinal	<sup>1</sup> Fruit/ <sup>2</sup> Leaves	17.5
	Mangifera indica L.	Mempelam	Tree	Food	Fruit	72.5
	<i>Spondias</i> <i>pinnata</i> (L. f.) Kurz	Ambra	Tree	Food	Fruit	10
Annonaceae	Annona muricata L.	Durian Belanda	Tree	<sup>1</sup> Food/ <sup>2</sup> Medic inal	<sup>1</sup> Fruit/ <sup>2</sup> Leaves	22.5
Apiaceae	<i>Oenanthe</i> <i>javanica</i> (Blume) DC.	Selom	Herb	Vegetable	Leaves /Stem	27.5
Apocynaceae	Allamanda cathartica L.	Bunga Loceng	Shrub	Ornamental	-	17.5
	Catharanthus roseus (L.) G. Don	Kemunting Cina	Shrub	Ornamental	-	10
	<i>Ervatamia</i> <i>coronaria</i> (Jacq.) Stapf	Melur	Shrub	Ornamental	-	22.5
	Plumeria rubra L.	Kemboja Merah	Tree	Ornamental	-	2.5
Araceae	Alocasia denudata Engl.	Keladi udang	Shrub	Vegetable	Stem/Tub er	15
	Alocasia macrorrhiza (L.) G.Don	Keladi Gajah	Shrub	Ornamental	-	2.5
	Alocasia macrorrhiza Black Stem	Keladi Hitam	Shrub	Vegetable	Stem/Tub er	10
	Alocasia sanderiana (W.Bull) Engl.	Kris Plant	Herb	Ornamental	-	2.5

	Caladium bicolor (Aiton) Vent.	Keladi Hiasan	Herb	Ornamental	-	17.5
	<i>Caladium</i> <i>humboldtii</i> Vent.	Keladi hiasan	Herb	Ornamental	-	2.5
	<i>Caladium</i> <i>lindenii</i> (André) Madison	Angel's Wing	Herb	Ornamental	-	2.5
	<i>Colocasia</i> <i>esculenta</i> (L.) Schott.	Keladi Minyak	Shrub	Vegetable	Stem/Tub er	40
	<i>Colocasia</i> <i>gigantea</i> (Blume ex Hassk.) Hook.f.	Keladi Lambut	Shrub	Vegetable	Stem	10
	Dieffenbachia maculata (Lodd.) G. Don.	Keladi hiasan	Shrub	Ornamental	-	7.5
	Xanthosoma sagittifolium (L.) Schott.	Keladi Telur	Shrub	Food	Tuber	30
Arecacea	Areca catechu L.	Pinang	Tree	<sup>1</sup> Food/ <sup>2</sup> Medicinal/ <sup>3</sup> Miscellaneo us	<sup>1,3</sup> Seed/ <sup>2</sup> Root	52.5
	Calamus manan Miq.	Rotan Manau	Tree	Ornamental	-	2.5
L. Dypsis lutescer (H.Wer Beentje J.Drans Elaeis	Cocos nucifera L.	Kelapa	Tree	<sup>1</sup> Food/ <sup>2</sup> Miscellaneo us/ <sup>3</sup> Medicinal	<sup>1.3</sup> Fruit/ <sup>2</sup> Leaves/ <sup>3</sup> Root	80
	Dypsis lutescens (H.Wendl.) Beentje & J.Dransf.	Pinang hiasan	Tree	Ornamental	-	17.5
	guineensis	Kelapa Sawit	Tree	Miscellaneou s	Fruit	5

	<i>Licuala peltata</i> Roxb. ex Buch.	Pokok Kipas	Shrub	Ornamental	-	2.5
	Licuala spinosa Roxb.	Palas	Shrub	Miscellaneou s	Leaves	20
	Metroxylon sagu Rottb.	Rumbia	Tree	Food	Stem/Fruit	2.5
	Salacca zalacca (Gaertn.) Voss.	Salak	Shrub	Food	Fruit	40
Asparagaceae	Sansevieria cylindrica Bojer ex Hook.	Lidah Jin Tajam	Shrub	Ornamental	-	10
	Sansevieria trifasciata Prain	Lidah Jin	Shrub	Ornamental	-	25
Asteraceae	Ageratum conyzoides L.	Pokok Tahi Babi	Herb	Medicinal	Leaves	2.5
	Blumea balsamifera (L.) DC.	Сара	Shrub	Medicinal	Leaves	2.5
	Cosmos caudatus Kunth	Ulam Raja	Herb	Vegetable	Leaves	30
	<i>Vernonia</i> amygdalina Delile	Ketum Cina	Shrub	Medicinal	Leaves	10
	Vernonia cinera (Linn). Less.	Sawi Langit	Herb	Medicinal	Root	2.5
	Wedelia trilobata (L.) A.S. Hitchc.	Yellow dots	Herb	Ornamental	-	10
Balsaminaceae	Impatiens balsamina L.	Keembung	Herb	Ornamental	-	30
Begoniaceae	<i>Begonia</i> <i>venosa</i> Skan ex Hook.f	-	Herb	Ornamental	-	2.5
Bignoniaceae	Oroxylum indicum (L.)	Beka	Tree	<sup>1</sup> Vegetables/ <sup>2</sup> Medicinal	<sup>1,2</sup> Leaves	32.5

	Kurz					
Bromeliaceae	Ananas comosus (L.) Merr.	Nanas	Shrub	Food	Fruit	35
	Ananas nanus (L.B.Sm.) L.B.Sm.	Nanas Batu	Shrub	Medicinal	Fruit	7.5
Cactaceae	Hylocercus undatus (Haw.) Britton & Rose	Pokok Buah Naga	Shrub	Food	Fruit	7.5
Campalunaceae	Laurentia longiflora (Linn) Paterm.	Tangkai Ular	Herb	Medicinal	Leaves	5
Caricaceae	Carica papaya L	Betik	Shrub	<sup>1</sup> Food/ <sup>2</sup> Veget able	<sup>1</sup> Fruit/	75
	L			able	<sup>2</sup> Male flower	
Clusiaceae	<i>Garcinia</i> <i>cambogia</i> (Gaertn.) Desr.	Gelugur	Tree	<sup>1</sup> Spice/ <sup>2</sup> Trade d	<sup>1,2</sup> Fruit	10
	Garcinia mangostana L	Manggis	Tree	<sup>1</sup> Food/ <sup>2</sup> Trade d	<sup>1,2</sup> Fruit	62.5
Compositae	<i>Gynura</i> sarmentosa (Blume) DC.	Sambung nyawa	Herb	Medicinal	Leaves	2.5
Convolvulaceae	Ipomoea aquatica Forssk.	Kangkong air	Herb	Vegetable	Leaves/ Stem	10
	<i>Ipomoea</i> <i>batatas</i> (L.) Lam.	Ubi Keledek	Herb	<sup>1</sup> Vegetable/ <sup>2</sup> Food	<sup>1</sup> Leaves/ <sup>2</sup> Tuber	7.5
Costaceae	Costus speciosus (J.Konig) C.Specht	Setawar Putih	Shrub	Ornamental	-	2.5
	Costus spiralis (Jacq.) Roscoe.	Spiral Ginger	Shrub	Ornamental	-	5
Crassulaceae	<i>Kalanchoe</i> <i>pinnata</i> (Lam.) Pers.	Setawar	Herb	Medicinal	Leaves	7.5

Cucurbitaceae	<i>Cucurbita</i> <i>moschata</i> Duchesne ex Poir.	Labu	Climber	Food	Fruit	17.5
	Cucumis sativus L.	Timun	Climber	Food	Fruit	5
	Momordica charantia L.	Peria	Climber	Food	Fruit	5
Cycadaceae	Cycas macrocarpa Griff.	-	Shrub	Ornamental	-	7.5
Cyperaceae	Cyperus alternifolius L	Nerung	Shrub	Medicinal	Root	10
Dilleniaceae	<i>Dillenia</i> <i>suffruticosa</i> (Griff.) Martelli.	Simpoh Air	Tree	Ornamental	-	2.5
Dioscoreaceae	Tacca integrifolia Ker Gawl.	Keladi murai	Herb	Medicinal	Root	5
Euphorbiaceae	<i>Acalypha</i> <i>hispida</i> Burm.f.	Ekor Kucing	Shrub	Ornamental	-	10
	Claoxylon longifolium (Blume) Endl. Sx Hassk	Pokok Salang /Chapa Batu	Shrub	Vegetable	Leaves	42.5
	Codiaeum variegaantum (L.) A. Juss.	Puding	Shrub	Ornamental	-	37.5
	Euphorbia hirta L.	Ara Tanah	Herb	Medicinal	Whole Plants	10
	<i>Euphorbia mili</i> Des Moul.	Crown of Thorns	Shrub	Ornamental	-	22.5
	Euphorbia neriifolia L.	Pokok Sesudu	Shrub	Ornamental	-	5
	Hevea brasiliensis (Willd. ex A.Juss.) Müll.Arg.	Getah	Tree	Miscellaneou s	Latex	12.5
	Mallotus barbatus	Pokok Tapu	Tree	Medicinal	Root	7.5

	Müll.Arg.					
	Manihot esculenta Crantz	Ubi kayu	Shrub	<sup>1</sup> Food/ <sup>2</sup> Vegetable	<sup>1</sup> Tuber/ <sup>2</sup> Leaves	62.5
	Pedilanthus titymaloides (L.) Poit.	Lelipan	Shrub	Ornamental	-	15
	Phyllanthus pulcher Wall.ex Mull.Arg.	Naga Buana	Shrub	Medicinal	Leaves	2.5
	Ricinus communis L.	Pokok Jarak	Shrub	Medicinal	Leaves	2.5
	Sauropus androgynus (L.) Merr.	Sayur manis	Shrub	Vegetables	Leaves	27.5
Fabaceae	Archidendron jiringa (Jack)I.C.Niels en	Jering	Tree	<sup>1</sup> Food/ <sup>2</sup> Medic inal	<sup>1,2</sup> Fruit	37.5
	Cassia alata L.	Gelenggang kecil	Shrub	Medicinal	Root	5
	Cynometra cauliflora L.	Nam nam	Tree	Food	Fruit	40
	<i>Leucaena</i> <i>leucocephala</i> (Lamk) De Wit	Petai Belalang	Tree	<sup>1</sup> Vegetables/ <sup>2</sup> Medicinal	Fruit	12.5
	Mimosa pudica L.	Semalu	Herb	Medicinal	Root	7.5
	Pachyrhizus erosus (L.) Urb.	Ubi sengkuang	Climber	Food	Tuber	5
	Parkia speciosa Hassk.	Petai	Tree	<sup>1</sup> Food/ <sup>2</sup> Medic inal	<sup>1,2</sup> Fruit	32.5
	Pithecellobium bubalinum (Jack)Benth.	Kerdas	Tree	Food	Fruit	15
	Psophocarpus tetragonolobus (L.) D.C.	Kacang sirih	Climber	Vegetables	Fruit	10

	Vigna sesquipedalis (L.)Fruwirth	Kacang Panjang	Climber	Vegetables	Fruit	15
Gesneriaceae	<i>Chrysothemis</i> <i>pulchella</i> (Donn ex Sims) Decne.	Black Flamingo	Herb	Ornamental	-	7.5
Heliconiaceae	Heliconia bicolor Benth.		Shrub	Ornamental	-	2.5
	Heliconia psittacorum L.f.	Pokok Sepit Udang	Shrub	Ornamental	-	15
Huperziaceae	<i>Huperzia</i> <i>carinata</i> ( Desv. Ex Poir) Trevisan	Seri Gading Jantan	Herb	Ornamental	-	5
	<i>Lycopodium</i> <i>phlegmaria</i> A. Cunn.	Clubmoss	Herb	Ornamental	-	5
Hypoxidaceae	<i>Molineria</i> <i>latifolia</i> (Dryand. ex W.T.Aiton) Herb. ex Kurz	Remba	Herb	<sup>1</sup> Medicinal/ <sup>2</sup> Food	<sup>1</sup> Root/ <sup>2</sup> Fruit	15
Labiatae	Ocimum gratissimum Forssk.	Selasih	Shrub	Medicinal	Leaves	5
	Orthosiphon aristatus (Blume) Miq.	Misai Kucing	Shrub	Medicinal	Leaves	7.5
Lamiaceae	Coleus blumei Benth.	Ati-Ati	Herb	Medicinal	Leaves	15
Lamiales	<i>Episcia</i> <i>cupreata</i> (Hook.) Hanst.	-	Herb	Ornamental	-	5
Lauraceae	<i>Cinnamomum</i> <i>iners</i> Reinw. ex Bl.	Medang Teja	Tree	Medicinal	Bark	2.5
Lecythidaceae	Barringtonia racemosa (L) Spreng	Putat	Tree	Vegetable	Fruit	7.5
Lythraceae	Lawsonia inermis L.	Inai	Shrub	<sup>1</sup> Medicine/ <sup>2</sup> M iscellaneous	<sup>1,2</sup> Leaves	35

### NOT PEER-REVIEWED

	Punica granatum L.	Delima	Shrub	Food	Fruit	5
Malvaceae	Abelmoschus esculentus (L.) Moench	Kacang bendi	Shrub	Food	Fruit	10
	<i>Ceiba</i> <i>pentandra</i> (L.) Gaertn.	Kekabu	Tree	<sup>1</sup> Miscellaneo us	<sup>1</sup> Fruit	7.5
	Durio zibethinus Murr	Durian	Tree	Food	Fruit	42.5
	Hibiscus rosa- sinensis L.	Bunga Raya	Shrub	Ornamental/ <sup>1</sup> Medicinal	<sup>1</sup> Leaves	27.5
	Hibiscus sabdariffa L.	Roselle	Shrub	Ornamental	-	10
	Sida rhombifolia L.	Senanguri	Herb	Medicinal	Leaves	2.5
	Theobroma cacao L.	Koko	Tree	Food	Fruit	7.5
	Urena lobata L.	Pulut Pulut	Shrub	Ornamental	-	2.5
Marantaceae	Calathea metallica Planch. & Linden	-	Shrub	Ornamental	-	2.5
	Calathea zebrina (Sims) Lindl.	Zebra Plant	Shrub	Ornamental	-	2.5
Melastomataceae	<i>Clidemia hirta</i> (L.) D. Don	Senduduk babi	Shrub	Medicinal	Root	25
	Melastoma decemfidum Roxb.	Senduduk	Shrub	Medicinal	Root	22.5
Meliaceae	Lansium domesticum Corrêa	Langsat	Tree	Food	Fruit	55
	Melia excelsa Jack	Setang	Tree	Vegetable	Leaves	30
Moraceae	Artocarpus altilis (Parkinson)	Sukun	Tree	Food	Fruit	12.5

	Fosberg					
	Artocarpus heterophyllus Lam.	Nangka	Tree	Food	Fruit	45
	Artocarpus integer (Thunb.) Merr.	Cempedak	Tree	Food	Fruit	25
	Ficus schwarzii Koord	Kelempong	Tree	<sup>1</sup> Food/ <sup>2</sup> Medic inal	<sup>1,2</sup> Fruit	7.5
Musaceae	Musa paradisiaca L.	Pisang	Shrub	<sup>1</sup> Food/ <sup>2</sup> Trade d/ <sup>3</sup> Vegetable/ <sup>4</sup> Miscellaneo us	<sup>1.2</sup> Fruit/ <sup>3</sup> Flowers/ <sup>4</sup> Leaves	85
Myrtaceae	<i>Eugenia aquea</i> Burm. f.	Jambu air	Tree	Food	Fruit	37.5
	Psidium guajava L.	Jambu biji	Tree	<sup>1</sup> Food/ <sup>2</sup> Medicinal	<sup>1</sup> Fruit/ <sup>2</sup> Leaves	17.5
	Syzygium jambos L. (Alston)	Jambu Mawar	Tree	Food	Fruit	5
	Syzygium malaccense (L.) Merr. & L.M.Perry	Jambu Belacan	Tree	Food	Fruit	25
Nepenthaceae	Nepenthes gracilis Korth.	Periuk kera	Herb	Ornamental	-	2.5
Nyctaginaceae	Bougainvillea formosa W.Bull	Bunga Kertas	Shrub	Ornamental	-	32.5
	Mirabilis longiflora L.	-	Herb	Ornamental	-	2.5
Olacaceae	Scorodocarpus borneensis (Baill.) Becc.	Pokok kulim	Tree	Medicinal	Fruit	22.5
Orchidaceae	<i>Arundina</i> graminifolia (D.Don) Hochr.	Orkid buluh	Shrub	Ornamental	-	7.5
	Spathoglottis	Lumbah	Shrub	Ornamental	-	15

	plicata Blume	Tikus				
Oxalidaceae	Averrhoa bilimbi L.	Belimbing buluh	Tree	Food	Fruit	32.5
	Averrhoea carambola L.	Belimbing besi	Tree	Food	Fruit	12.5
	Oxalis barrelieri L.	Belimbing tanah	Herb	Medicinal	Leaves	2.5
	Oxalis triangularis A.StHil.	Pokok Rerama	Herb	Ornamental	-	12.5
Pandanaceae	Pandanus amaryllifolius Roxb.	Pandan	Shrub	Spice	Leaves	45
	Pandanus caricosus Spreng.	Mengkuang	Shrub	<sup>1</sup> Medicinal/ <sup>2</sup> Miscellaneo us	<sup>1</sup> Root/ <sup>2</sup> Leaves	10
Passifloraceae	Passiflora edulis Sims	Markisa	Climber	Food	Fruit	5
Phyllanthaceae	Baccaurea macrocarpa Müll.Arg.	Larah	Tree	Food	Fruit	2.5
	Baccaurea motleyana Hook. f.	Rambai	Tree	Food	Fruit	17.5
	Phyllanthus niruri L.	Dukung Anak	Herb	Medicinal	Leaves	2.5
Piperaceae	Peperomia pellucida Kunth	Ketumpang air	Herb	Vegetable	Whole Plant	5
	Piper betle L.	Sireh	Climber	Medicinal	Leaves	27.5
	Piper sarmentosum Roxb.	Kadok	Herb	<sup>1</sup> Vegetable/ <sup>2</sup> Medicinal	<sup>1,2</sup> Leaves	32.5
Poaceae	Cymbopogen citratus (DC.) Stapf	Serai	Shrub	Spice	Stem	72.5
	Cymbopogon nardus (L.) Rendle	Serai wangi	Shrub	Medicinal	Stem	7.5
	Gigantochloa albociliata	Buluh Madu	Tree	Vegetable	Shoot	2.5

	(Munro) Kurz					
	Saccharum officinarum L.	Tebu	Shrub	Food	Stem	30
	Zea mays L.	Jagung	Shrub	Food	Fruit	2.5
Polyganaceae	Persicaria hydropiper L.	Kesum	Herb	Spice	Leaves	12.5
Polypodiaceae	Platycerium coronarium (D. König ex O.F. Müll.) Desv.]	Tanduk rusa	Shrub	Ornamental	-	17.5
	Pyrrosia piloselloides (L.) M.G.Price	Duit-Duit	Herb	Medicinal	-	2.5
Pontederiaceae	Eichhornia crassipes (Mart.) Solms	Water hyacinth	Herb	Ornamental	-	2.5
Portulacaceae	Portulaca grandiflora Hook.	Kembang Pagi	Herb	Ornamental	-	12.5
	<i>Talinum</i> paniculatum (Jacq.) Gaertn.	Ginseng	Shrub	Medicinal	Root	2.5
Primulaceae	Ardisia crenata Sims.	Mata Ayam	Shrub	Food	Fruit	5
Pteridaceae	Pteris ensiformis Burm.	Silver Lace Fern	Herb	Ornamental	-	5
Rosaceae	Rosa L.	Bunga Ros	Shrub	Ornamental/ <sup>1</sup> Medicinal	<sup>1</sup> Leaves	17.5
Rubiaceae	Chassalia curviflora (Wall.) Thwaites	Beberas	Shrub	Medicinal	Root	7.5
	<i>Coffea</i> <i>canephora</i> Pierre ex A.Froehner	Корі	Shrub	Food	Fruit	2.5
	Morinda citrifolia L.	Mengkudu	Tree	Medicinal	Fruit/ Leaves	17.5
	Ixora javanica	Jenjarum	Shrub	Ornamental	-	30

	(Blume) DC.					
Rutaceae	<i>Citrus</i> <i>aurantiifolia</i> (Christm.) Swingle	Limau nipis	Tree	<sup>1</sup> Spice/ <sup>2</sup> Misce llaneous	<sup>1,2</sup> Fruit	47.5
	Citrus hystrix DC.	Limau purut	Tree	<sup>1</sup> Spice/ <sup>2</sup> Miscellaneo us	<sup>1,2</sup> Fruit	22.5
	<i>Citrus maxima</i> (Burm. f.) Merr.	Limau Bali	Tree	Food	Fruit	25
	Citrus medica (Christm. & Panzer) Swingle	Limau Kapas	Tree	Spice	Fruit	2.5
	Citrus suhuiensis Hayata	Limau manis	Tree	Food	Fruit	12.5
	Citrus x microcarpa	Limau kasturi	Tree	Spice	Fruit	25
	Murraya koenigii (L.) Spreng.	Pokok kari	Tree	Spice	Fruit	40
Sapindaceae	Dimocarpus longan Lour	Mata kucing	Tree	Food	Fruit	7.5
	Lepisanthes rubigibosa (Roxb.) Leenh	Terajang	Tree	Food	Fruit	22.5
	Nephelium lappaceum L.	Rambutan	Tree	Food	Fruit	77.5
	Nephelium mutabile Bl.	Pulasan	Tree	Food	Fruit	7.5
Sapotaceae	Manilkara zapota (L.) P.Royen	Ciku	Tree	Food	Fruit	7.5
Simaroubaceae	Eurycoma longifolia Jack	Tongkat ali	Tree	Medicinal	Root	10
Smilacacaceae	Smilax myosotiflora A.DC.	Ubi gadut	Climber	Medicinal	Tuber	2.5

Solanaceae	Capsicum frutescens L.	Cili	Shrub	Spice	Fruit	75
	Physalis minima L.	Letup-Letup	Climber	Medicinal	Leaves	2.5
	Solanum ferox L.	Terung Asam	Shrub	Food	Fruit	5
	Solanum lasiocarpum Dunal	Terung satuk	Shrub	Food	Fruit	5
	Solanum melongena L.	Terung	Shrub	Food	Fruit	40
	Solanum torvum Sw.	Terung Pipit	Shrub	<sup>1</sup> Medicinal/ <sup>2</sup> Vegetable	<sup>1,2</sup> Fruit	25
Thymelaeaceae	<i>Aquilaria</i> <i>malaccensis</i> Benth.	Gaharu	Tree	Miscellaneou s	Stem	2.5
Turneraceae	Tunera ulmifolia L.	Bunga Lidah Kucing	Shrub	Ornamental	-	2.5
Verbenaceae	Clerodendron paniculatum L.	Pepanggil	Shrub	Medicinal	Root	5
	Stachytarpheta jamaicensis (L.) Vahl	Cabai Tali	Shrub	Medicinal	Leaves	10
	Vitex pubescens Vahl.	Halban	Tree	Medicinal	Bark	2.5
Xanthorrhoeaceae	Aloe vera (L.) Burm.f.	Lidah Buaya	Shrub	Ornamental/ <sup>1</sup> Medicinal	<sup>1</sup> Leaves	12.5
Zingiberaceae	Alpinia officinarum Hance	Lengkuas Ranting	Herb	<sup>1</sup> Spices/ <sup>2</sup> Medicinal	<sup>1,2</sup> Rhizom e	2.5
	<i>Curcuma</i> <i>domestica</i> Valeton	Kunyit	Herb	<sup>1</sup> Spices/ <sup>2</sup> Medi cinal	<sup>1,2</sup> Rhizom e	67.5
	Etlingera coccinea (Blume) S.Sakai & Nagam.]]	Kapur Kesing	Herb	Medicinal	Leaves	7.5
	Etlingera elatior (Jack)	Kantan	Shrub	Spices	Flowers	40

R.M.Sm.					
Etlingera megalocheilos (Griff.) A.D.Poulsen	Tepus Gajah	Shrub	Food	Stem	12.5
Languas galanga (L.) Stuntz	Lengkuas	Shrub	Spices	Rhizome	45
Zingiber efficinale Roscoe	Halia	Shrub	Spices <sup>1</sup> / Medicinal <sup>2</sup>	<sup>1,2</sup> Rhizom e	20
Zingziber zerumbet (L.) Smith	Lempoyang	Shrub	Medicinal	Rhizome	7.5