

Traffic flow simulation of modified cellular automata model based on producer-consumer algorithm

Xuefeng Deng^{Corresp., 1}, Yi Shao¹, Jiaxin Song¹, Hui Wu¹

¹ College of Information Science and Engineering, Shanxi Agricultural University, Taigu, Shanxi, China

Corresponding Author: Xuefeng Deng
Email address: dxf@sxau.edu.cn

With the rise of new technologies such as the Internet of Vehicles and the Internet of Things, research on the intelligent connected vehicle has become a hot topic in contemporary times. The modeling and simulation of traffic flow are mainly used to analyze the characteristics of traffic flow and study the formation and dissipation mechanism of traffic congestion to better guide the real traffic. Cellular automata are suitable for the simulation of complex giant systems. Because of the randomness and discreteness of vehicle driving, cellular automata are often used to model and analyze traffic flow. This paper mainly studies the traffic flow formed by intelligent connected vehicles. Based on the traditional NaSch model, the producer-consumer algorithm is introduced to form a multi-buffer vehicle information access mode, and an improved cellular automata model with random updates is constructed. The simulation results show that the improved cellular automata model improves the traffic congestion significantly compared with the original NaSch model in the intelligent network environment, which is consistent with the actual traffic situation. Therefore, the algorithm proposed in this paper can effectively simulate the traffic flow characteristics of intelligent connected vehicles, and provide a theoretical basis for solving traffic problems.

Traffic flow simulation of modified cellular automata model based on producer-consumer algorithm

Xuefeng Deng¹, Yi Shao¹, Jiaxin Song¹, Hui Wu¹

¹ College of Information Science and Engineering, Shanxi Agricultural University,
Taigu, China

Corresponding Author:

Xuefeng Deng¹

1 Mingxian South Road, Taigu District, Jinzhong City, Shanxi Province, 030801, China

Email address: dxf@sxau.edu.cn

Abstract

With the rise of new technologies such as the Internet of Vehicles and the Internet of Things, research on the intelligent connected vehicle has become a hot topic in contemporary times. The modeling and simulation of traffic flow are mainly used to analyze the characteristics of traffic flow and study the formation and dissipation mechanism of traffic congestion to better guide the real traffic. Cellular automata are suitable for the simulation of complex giant systems. Because of the randomness and discreteness of vehicle driving, cellular automata are often used to model and analyze traffic flow. This paper mainly studies the traffic flow formed by intelligent connected vehicles. Based on the traditional NaSch model, the producer-consumer algorithm is introduced to form a multi-buffer vehicle information access mode, and an improved cellular automata model with random updates is constructed. The simulation results show that the improved cellular automata model improves the traffic congestion significantly compared with the original NaSch model in the intelligent network environment, which is consistent with the actual traffic situation. Therefore, the algorithm proposed in this paper can effectively simulate the traffic flow characteristics of intelligent connected vehicles, and provide a theoretical basis for solving traffic problems.

Subjects Algorithm Optimization, Traffic Flow Simulation, Cellular Automata Modeling

Keywords Cellular automata, Traffic flow, Simulation, Producer-consumer, NaSch model

Introduction

In recent years, with the rapid development of social economy, the number of urban car ownership is on the rise. However, the expansion of urban roads and the construction of transportation infrastructure are far from being able to meet the substantial increase in the number of cars, thus causing traffic problems such as traffic congestion (Yao et al., 2021). In order to alleviate urban traffic congestion and improve road traffic efficiency, intelligent networked vehicles emerge as the times require (Chu et al., 2021).

At present, the proportion of intelligent connected vehicles in urban traffic is increasing day by day (Wei et al., 2020). Scholars at home and abroad have researched the traffic flow simulation of new intelligent connected vehicles. Zhang et al. (2021) constructed a mixed traffic flow model with intelligent connected vehicles and analyzed the factors influencing the stability of traffic flow. Liu et al. (2021) studied the traffic flow characteristics of intelligent connected vehicles under different proportions in mixed traffic flow and showed that with the increase of intelligent connected vehicles, the speed and density of traffic flow increased to a certain extent. Pan et al. (2021) constructed a microscopic traffic flow model to analyze the behavioral decisions of intelligent connected vehicles at no-signal intersections. There are still many deficiencies in the research of urban road traffic flow model under an intelligent network environment, which can not fully show the traffic flow characteristics of new intelligent connected vehicles. Therefore, the traffic flow modeling analysis of intelligent connected vehicles still needs further research.

The discreteness of cellular automata model in time, space and state can simplify complex traffic flow problems (You et al., 2021), so it is widely used in the study of traffic flow and becomes a powerful tool for studying road traffic flow problems (Tian et al., 2020). Matcha et al. (2020) summarized the car following model and simulation framework under mixed traffic flow, constructed 2D driver behavioral models, discussed the interaction between vehicles under mixed traffic flow, and provided a scheme to alleviate traffic congestion. Jiang et al. (2002) used cellular automata to simulate synchronous traffic flow and analyze the congestion, dissipation, and other characteristics of traffic flow. Through the difference in acceleration and deceleration behavior under different driving conditions, the Jiang and Wu model was improved by Tian et al. (2009), and the deceleration difference was used to reproduce the synchronous flow. Tian et al. (2021) discussed the cellular automata model for studying synchronous flow in traffic flow. And the importance of randomness in cellular automata model is proposed. Hua et al. (2020) studied driving behaviors on roads with three-dimensional facilities such as toll stations and construction areas and proposed a traffic flow model with changes in cellular space width. Wahle et al. (2001) proposed a theoretical model of online simulated road traffic flow that can reproduce traffic quality and carried out dynamic management of the road traffic network. Tong et al. (2020) evaluated the cellular automata models in the past 20 years, summarized the specific evaluation indicators, and analyzed the simulation quality and reproduction reliability of the models.

For intelligent networked vehicles that need to share information in a large range, the traditional traffic flow research based on cellular automata cannot show the randomness of information transmission in information sharing due to its parallelism. This paper proposes an improved cellular automata model based on the producer-consumer algorithm to study the traffic

flow characteristics of intelligent connected vehicles.

The main contributions of this paper are: (1) The idea of the producer-consumer algorithm is introduced into the cellular automata model, which makes the simulation of road traffic flow more in line with the information sharing mechanism of vehicles under the condition of intelligent network connection. (2) Effectively analyze the application of intelligent network to traffic flow problems, and verify the analysis results that intelligent networked vehicles can improve road traffic congestion. (3) Through the analysis of the simulation results, theoretical guidance is provided for increasing the free flow area in road traffic, increasing the speed of vehicles, and accelerating the dissipation phenomenon of congestion.

Related work

Traffic flow theory appeared in the 1930s and was mainly studied using the methods of probability theory. [Kinzer et al. \(1933\)](#) introduced probability theory to highways in 1933, and discussed the application of Poisson distribution in traffic problems. In 1935, [Greenshields et al. \(1935\)](#) conducted research on traffic capacity, which constructed a mathematical model through the methods of probability theory and mathematical statistics, and the relationship between flow and speed was proposed. In 1936, [Adams et al. \(1936\)](#) treated road traffic as a random sequence and published numerical examples. In 1947, [Greenshields et al. \(1947\)](#) used Poisson's law to analyze the traffic performance of urban intersections. In the 1950s, as the industry developed, probabilistic methods could not represent the interactions between vehicles. Car following theory, traffic wave theory and vehicle queuing theory appeared one after another. In December 1959, the convening of the International Symposium on Traffic Flow Theory marked that the traffic flow theory entered a period of rapid development. Scholars mainly conduct research on traffic flow characteristics, traffic flow models, and traffic flow simulation. Due to the complexity and dynamics of the traffic system ([Esser et al., 1997](#)), the use of simulation technology to study traffic behavior can more intuitively reveal the basic laws and formation mechanisms of traffic flow phenomena ([Monteil et al., 2014](#)). According to the different simulation objects, traffic simulation can be divided into microscopic, mesoscopic and macroscopic traffic flow simulation ([Burghout et al., 2005](#)). The microscopic traffic flow simulation studies the individual behavior of vehicles, mainly represented by the car following model and the cellular automaton model ([Ming et al., 2012](#)). The real traffic system has a large scale and a wide variety. The cellular automata model has developed rapidly in the field of traffic flow simulation with the progress of computer application technology due to its simple structure and fast calculation ([Brilon et al., 1999](#)). Therefore, cellular automata has a wide application prospect in the field of transportation.

In the early 1950s, Von Neumann proposed the theory of cellular automata to solve the problem of self-replication of machines ([Neumann, 1951](#)). In the 1970s, John Horton Conway created a "game of life" that simulates the characteristics of natural life by formulating three simple rules of survival ([Martin et al., 1970](#)). In 1986, Cremer and Ludwig first applied cellular

automata theory to the simulation modeling of traffic flow, and achieved rapid development in the field of traffic ([Cremer et al., 1986](#)). In the 1980s, Wolfram conducted a comprehensive study of the models produced by the 256 rules of one-dimensional cellular automata. Among them, the cellular automata model of Rule 184 was applied in the field of traffic flow and became the basic model to simulate complex traffic flow phenomenon ([Wolfram et al., 1984](#)). In 1992, Nagel and Schreckenberg introduced cellular automata into highway modeling and proposed the classic NaSch model ([Nagel et al., 1992](#)). NaSch model formulates four evolution rules of acceleration, deceleration, random slowing down and position update to realize the simple simulation of single-lane traffic flow. As a classic case of cellular automata applied to two-lane traffic flow, STNS(symmetric two-lane Nagel-Schreckenberg) model was introduced by [Chowdhury et al. \(1997\)](#). The STNS model adds two lane-changing rules based on the NaSch model, which are the driver's lane-changing motivation and the safety distance between vehicles, which can be used to simulate lane-changing behavior in multi-lane traffic flow. After that, [Knospe et al. \(2002\)](#) proposed an asymmetric lane-changing rule by extending the expected driving single-lane model, and an asymmetric two-lane cellular automaton model was constructed. These are all studies of discrete cellular automata. In 2012, a continuous cellular automaton based on fuzzy reasoning was proposed by [Yeldan et al. \(2012\)](#). The cellular automata theory has been keeping up with the changes of the times to improve the traffic flow model.

Based on 184 model, the applications of cellular automata models in traffic flow can be divided into two categories. The research on urban road traffic flow represented by NaSch model and the research on urban traffic network represented by BML model are respectively. Their extended models are shown in [Table 1](#).

[Table 1](#)

Theoretical basis

Cellular automata theory

A cellular automaton is a dynamic system that evolves in the discrete-time dimension in the cellular space composed of discrete and finite-state cells according to certain local rules([Chai et al., 2015](#)). Cellular automata are mainly composed of cellular, cellular space, neighbor, and cellular state evolution rules, which can simulate many complex giant systems in real life according to simple evolution rules ([Valente et al., 2018](#)). Cellular can also be called cell, unit, which is the most basic component of cellular automata. Cell space is the collection of all grid points in the cell space. Among them, the cellular space of two-dimensional cellular automata can be divided into a triangular grid, quadrilateral grid, and hexagonal grid according to the geometric space division. The local cell space searched by the central cell to update its status is called the neighbor cell of that cell. One-dimensional cellular automata can determine neighbor cells according to a radius. The common neighbor types of two-dimensional cellular automata include Von Neumann type, Moore type, and extended Moore type. The evolution rule of

cellular state is the dynamic function that the central cellular determines the state at the next moment according to its neighbor cellular and its state. The rationality of the setting of evolution rules determines whether the cellular automata model can objectively show the essential characteristics of the system, which is the core of the whole cellular automata model construction.

Basic cellular automata model -- NaSch model

In NaSch model, $1 \times n$ squares are used to represent driving roads and form cellular space. The current cell takes the left and right cells as the neighbor cell. The current cell can be empty, or it can be occupied by a vehicle. When occupied by a vehicle, the vehicle speed is between 0 and V_{\max} . NaSch model added stochastic factors based on model 184, which is used to simulate various influencing factors in the driving process, and random slowing down probability P is introduced. There are four evolution rules at the moment of cellular $t \sim t + 1$, which are:

Accelerate:

$$V_n(t + 1) \rightarrow \min\{V_n(t) + 1, V_{\max}\}$$

Indicates that the driver always wishes to travel at maximum speed.

Decelerate:

$$V_n(t + 1) \rightarrow \min\{V_n(t), D_n\}$$

The driver slowed down to avoid a rear-end collision.

Random slowing down (With probability P):

$$V_n(t + 1) \rightarrow \min\{V_n(t) - 1, 0\}$$

Driver deceleration measures caused by various uncertainties.

Location Update:

$$X_n(t + 1) \rightarrow X_n(t) + V_n(t + 1)$$

The car continued to drive at the updated speed.

Where X_n represents the position of vehicle n , V_n represents the speed of vehicle n . D_n represents the distance between vehicle n and vehicle $n + 1$, $D_n = X_{n+1} - X_n - L$, where L represents the length of the vehicle.

Producer-consumer model

Producer-consumer problem ([Zhang et al., 2017](#)) was first proposed by Dijkstra in 1956. Producers and consumers share a buffer concurrently for the same period, and producers send the data they produce into the buffer for consumption by consumers. The consumer fetches data from the buffer and frees the buffer. When a producer produces data, if the buffer is full, it needs to wait for the consumer to release an empty buffer before it can continue to put data into the buffer. If the buffer is empty, the consumer must wait for the producer to put data into the buffer before continuing to consume.

The traditional producer-consumer model is mainly used to solve the problem of multi-thread concurrent execution in the operating system. In recent years, the technology of the Internet of Vehicles and the Internet of Things have developed rapidly. The producer consumer model is

introduced into the modeling of multi-vehicle intelligent networking model optimization (*Vazquez et al., 2021*) to solve the problems of information sharing and vehicle positioning between intelligent connected vehicles, which is of great significance to the research of intelligent connected vehicle traffic flow in real life.

Improved cellular automata model

Intelligent connected vehicles are equipped with multiple types of sensors, which are used for large-scale information communication between vehicles (*Limbsiya et al., 2019*). The driving information update of intelligent connected vehicles on the road is not carried out at the same time due to the influence of the distance difference between the vehicle in front, network quality, the driver's psychological state, driving habits and other factors. The NaSch model can simulate the basic acceleration and deceleration operations of vehicles, simulate the phenomenon of random slowing down caused by external factors, and study the formation and dissipation mechanism of traffic flow congestion. However, due to the concurrent execution mechanism of the cellular automata model, the random sharing of information between intelligent connected vehicles cannot be simulated.

The idea of sharing information with multiple buffers in the producer-consumer model can extend the single buffer mode used for information processing in traditional cellular automata models (such as NaSch model), and provide a solution to the problem of random information sharing among intelligent connected vehicles. Based on NaSch model, the location information and speed information of intelligent connected vehicles are stored in a multi-buffer group. Information sharing between vehicle sensors in the same period is stored randomly according to the sequence of data generation. After the data is passed into the buffer space, the following vehicle accelerates, decelerates, randomly slows down, and updates its position according to the shared information of the preceding vehicle. After data update, information is passed into the buffer space, forming a closed-loop of information sharing. The order of information access is related to the information processing of intelligent connected vehicles and has randomness. The sequential access mode of the previous cellular automata model is changed, and an improved cellular automata model with multi-buffer random access without putting back based on the producer-consumer algorithm is constructed. The model is used to simulate and analyze the traffic flow of intelligent connected vehicles with sensors, which can effectively show the situation of information processing error updates of intelligent connected vehicles in the same period in real life. The problem of updating traditional cellular automata data at the same time is solved, which is consistent with the randomness of actual road traffic flow.

The algorithm in the case of the improved cellular automata model can be summarized as shown in [Table 2](#):

[Table 2](#)

Results and discussions

[Table 3](#)

The initialization of simulation parameters is shown in Table 3. The experimental road is a single lane with a total length of 1000 cells, and 200 vehicles are randomly distributed on the road in the initial state. Assuming the length of the vehicle is 1 cell, the maximum speed is 5 cells/s. At the start of the simulation, the vehicle is traveling at a speed of 1 cell/s. In the traffic flow graph, the white square represents a vehicle at the position, and the black square represents an empty cell, that is, there is no vehicle at the position. In this experiment, the simulation step size is set to 1000 steps, and the opening boundary condition is used.

Figure 1

Figure 1 A~D represent the space-time diagrams of the NaSch model, the improved cellular automata model, the model considering the driver factor, and the improved model considering the driver factor, respectively. The abscissa represents the spatial position of the cell, and the ordinate represents the simulation time. Select the most representative 500~1000 spatial positions and 0~200s time cells to form the space-time map of the vehicle for discussion. The white square in the figure indicates that there is no car at the location, and the black square indicates that there is a car at the location. The driving direction of the vehicle is from left to right, and the time goes from bottom to top. As shown in Figure A, the NaSch model shows that the traffic congestion gradually propagates upstream of the road over time, and there is a large number of wide congestion bands. The improved cellular automata model after adding the producer-consumer concept changes the rules of sequential update of vehicles on the road. And the position and speed of the vehicle are updated in a random form, which is more in line with the reality that the vehicle moves forward randomly. As shown in Figure B, as time goes by, the number of blocking strips decreases and the width narrows, the traffic congestion on the upstream side of the road gradually dissipates, and the free flow area in the lane becomes larger, and there is no large-scale congestion area. Compared with the NaSch model, the improved cellular automata model significantly reduces the number of congestion zones, and the traffic congestion situation is greatly improved. It can be seen that the improved cellular automata model can effectively alleviate the traffic congestion on the road.

When the current vehicle speed is low, the driver tends to increase the acceleration with a high probability, thereby rapidly increasing the driving speed of the vehicle. At the same time, some drivers tend to maintain the existing acceleration and gradually increase the speed. Based on this phenomenon, a new model is constructed by adding conditions to the classical NaSch model, which is called the model considering the driver factor, which considers the acceleration changes of the vehicle and integrates human behavior with a fuzzy variable. As shown in Figure C, the congestion spreads upstream of the road over time. A wide blocking strip is gradually formed in front of the road and tends to expand. The space-time diagram of the improved model considering the driver factor after adding the producer-consumer concept is shown in Figure D. Compared with Figure C, the traffic congestion dissipates significantly over time, the number of blocking strips on the road decreases, and the width of the blocking strips narrows. The comparison shows that the improved model considering the driver factor can accelerate the dissipation of the congested area and expand the free flow area on the road.

Figure 2

Figure 2 A~D represent the flow-density diagrams of the NaSch model, the improved cellular automata model, the model considering the driver factor, and the improved model considering the driver factor, respectively. The NaSch model is shown in Figure A, when the vehicle density increases, the traffic flow also increases. When the density increases to about 0.165, the flow reaches the maximum value of 0.49, that is, the optimal density is 0.165. Before reaching the optimal density, the traffic flow on the road is generally in a free-flow state. After reaching the optimal density, the traffic flow changes from a free-flow state to a blocked state, and the traffic is congested and the traffic flow decreases. The flow-density diagram of the improved cellular automata model is shown in Figure B. Compared with Figure A, the optimal density value of the improved cellular automata model is the same as that of the NaSch model. The improved cellular automata model is stronger in overall compactness of the image, and the traffic flow value before reaching the optimal density value is higher than that in the NaSch model. Therefore, compared with the NaSch model, the improved cellular automata model has higher vehicle velocity, less traffic congestion, less metastable traffic flow, and better road traffic conditions.

The flow-density diagram of the model considering the driver factor is shown in Figure C. Before reaching the maximum traffic flow, with the increase of vehicle density, the traffic flow showed an upward trend. After that, with the increase of vehicles, the traffic congestion situation intensified, and the traffic flow showed a downward trend. When the vehicle density is about 0.17, the traffic flow reaches a maximum value of about 0.58, that is, the optimal density is 0.17. The flow-density diagram of the improved model considering the driver factor is shown in Figure D. When the vehicle density is about 0.155, the traffic flow reaches a maximum value of about 0.57, that is, the optimal density is 0.155. The improved model after the introduction of the producer-consumer concept reduces the optimal density value and increases the overall traffic flow compared to Figure C. The improved model accelerates the dissipation of traffic congestion and the expansion of free-flow areas on the road.

Figure 3

Build a thermodynamic diagram based on the speed of vehicles on the road. In this experiment, the vehicle speed is divided into six levels from 0 to 5, in which the yellow is the maximum speed of 5cells/s, and the blue is the stationary state, that is, 0cells/s. The abscissa of the thermodynamic diagram represents the spatial position of the cell, and the ordinate represents the simulation time. The driving direction of the vehicle is from left to right, and time moves in a top-to-bottom direction. Select the space-time region composed of 700-1000 spatial positions and 0-300s time cells for thermodynamic diagram analysis.

Figure 3 A~D represent the thermodynamic diagrams of the NaSch model, the improved cellular automata model, the model considering the driver factor, and the improved model considering the driver factor, respectively. The NaSch model is shown in Figure A, with the passage of time, the vehicles on the road show a state of low speed, the vehicles stop and go, and the congestion increases. The thermodynamic diagram of the improved cellular automaton model is shown in Figure B, with the passage of time, the blocking bars are reduced, the number of vehicles stop and go is reduced, and the number of vehicles traveling at the maximum desired speed of 5cells/s is increased. Compared with Figure A, the improved cellular automata model

improves road congestion, the area of the vehicle free flow state is increased, and most vehicles are in a high-speed driving state. Therefore, the improved cellular automata model can effectively dissipate traffic jams, improve the overall flow speed of the road, and meet the needs of drivers who always expect to travel at the maximum speed.

The thermodynamic diagram of the model considering the driver factor is shown in Figure C. With the passage of time, the free flow area on the road decreases, traffic congestion increases, and low-speed vehicles gradually increase. The thermodynamic diagram of the improved model considering the driver factor is shown in Figure D. With the passage of time, the free flow area of the improved model increases, traffic congestion is greatly improved, and most vehicles on the road travel at high speeds. Compared with Figure C, the improved model has fewer stationary vehicles, more high-speed vehicles, and the overall flow velocity of the road is improved. This satisfies the driver's need to always expect to travel at the maximum speed, and improves the driver's driving experience on the road.

Conclusions

Based on the NaSch model, this paper introduces the producer-consumer model to improve it. According to the experimental results, the improved cellular automata model is more consistent with the driving conditions of vehicles on the road in real life. According to the analysis of experimental data, it shows that the improved cellular automata model can effectively ease road congestion and accelerate the dissipation of traffic jam. Compared with NaSch model, traffic flow and driving speed are improved to a certain extent, which can meet drivers' requirements on driving roads to a large extent and provide a theoretical basis for alleviating traffic congestion.

Limitations and future work

First, the modified model based on the NaSch model proposed in this paper lacks validation and calibration under real-time traffic conditions. At present, only the theoretical model has been improved and simulated, and the model needs real-time traffic flow verification and data collection to be more perfect.

Second, the study of road traffic flow is an extremely complex issue. This paper only studies and discusses the road model under single-lane conditions. Traffic flow problems such as driving rules under multi-lane changing conditions, drivers' psychological influences, weather conditions, and manual-automatic mixed traffic flow under vehicle interconnection conditions need further research and discussion.

Third, further validation is needed as to whether the model is applicable to both homogeneous and mixed traffic conditions.

References

Adams WF. 1936. Road traffic considered as a random series. *Journal of the Institution of Civil Engineers* **4(1)**:121-130 DOI [10.1680/ijoti.1936.14802](https://doi.org/10.1680/ijoti.1936.14802).

Burghout W, Koutsopoulos HN, Andreasson I. 2005. Hybrid mesoscopic – microscopic

- 349 traffic simulation. *Transportation Research Record* **1934**(1):218-225 DOI
350 [10.3141/1934-23](https://doi.org/10.3141/1934-23).
- 351 **Brilon W, Wu N. 1999.** Evaluation of cellular automata for traffic flow simulation on
352 freeway and urban streets. *Springer Berlin Heidelberg*, 163-180 DOI [10.1007/978-3-](https://doi.org/10.1007/978-3-642-60236-8_11)
353 [642-60236-8_11](https://doi.org/10.1007/978-3-642-60236-8_11).
- 354 **Chai C et al., 2015.** Fuzzy cellular automata models for crowd movement dynamics at
355 signalized pedestrian crossings. *Transportation research record* **2490**(1):21-31 DOI
356 [10.3141/2490-03](https://doi.org/10.3141/2490-03).
- 357 **Chowdhury D, Wolf DE, Schreckenberg M. 1997.** Particle hopping models for two-lane traffic
358 with two kinds of vehicles: Effects of lane-changing rules. *Physica A: Statistical Mechanics*
359 *and its Applications* **235**(3-4):417-439 DOI [10.1016/S0378-4371\(96\)00314-7](https://doi.org/10.1016/S0378-4371(96)00314-7).
- 360 **Chu W et al., 2021.** Cloud control system architectures, technologies and applications on
361 intelligent and connected vehicles: a review. *Chinese Journal of Mechanical*
362 *Engineering* **34**(1):1-23 DOI <https://doi.org/10.1186/s10033-021-00638-4>.
- 363 **Cremer M, Ludwig J. 1986.** A fast simulation model for traffic flow on the basis of Boolean
364 operations. *Mathematics and computers in simulation* **28**(4):297-303 DOI [10.1016/0378-](https://doi.org/10.1016/0378-4754(86)90051-0)
365 [4754\(86\)90051-0](https://doi.org/10.1016/0378-4754(86)90051-0).
- 366 **Esser J, Schreckenberg M. 1997.** Microscopic simulation of urban traffic based on cellular
367 automata. *International Journal of Modern Physics C* **8**(05):1025-1036 DOI
368 [10.1142/S0129183197000904](https://doi.org/10.1142/S0129183197000904).
- 369 **Greenshields BD et al., 1935.** A study of traffic capacity. *Highway research board proceedings*
370 **1935** DOI: <http://dx.doi.org/>.
- 371 **Greenshields BD. 1947.** Application of statistical sampling methods to traffic performance
372 at urban intersections. *Highway Research Board Proceedings* **26**:377-389
373 DOI <https://onlinepubs.trb.org/Onlinepubs/hrbproceedings/26/26-030.pdf>.
- 374 **Hua W et al., 2020.** A cellular automata traffic flow model with spatial variation in the cell
375 width. *Physica A: Statistical Mechanics and Its Applications* **556** DOI
376 [10.1016/j.physa.2020.124777](https://doi.org/10.1016/j.physa.2020.124777).
- 377 **Jiang R, Wu QS. 2002.** Cellular automata models for synchronized traffic flow. *Journal of*
378 *Physics A: Mathematical and General* **36**(2):381 DOI [10.1088/0305-4470/36/2/307](https://doi.org/10.1088/0305-4470/36/2/307).
- 379 **Kinzer JP. 1933.** *Application of the theory of probability to problems of highway traffic.*
380 Polytechnic Institute of Brooklyn.
- 381 **Knospe W et al., 2002.** A realistic two-lane traffic model for highway traffic. *Journal of Physics*
382 *A: Mathematical and General* **35**(15):3369-3388 DOI [10.1088/0305-4470/35/15/302](https://doi.org/10.1088/0305-4470/35/15/302).
- 383 **Limbasiya T, Das D. 2019.** IoVCom: Reliable comprehensive communication system for
384 internet of vehicles. *IEEE Transactions on Dependable and Secure Computing* **18**(6):2752-
385 2766 DOI [10.1109/TDSC.2019.2963191](https://doi.org/10.1109/TDSC.2019.2963191).
- 386 **Liu PQ. 2021.** Analysis of traffic flow characteristics in intelligent networking environment.
387 *IOP Conference Series: Earth and Environmental Science* **791**(1) DOI [10.1088/1755-](https://doi.org/10.1088/1755-1315/791/1/012191)
388 [1315/791/1/012191](https://doi.org/10.1088/1755-1315/791/1/012191).
- 389 **Matcha BN et al., 2020.** Simulation strategies for mixed traffic conditions: A review of car-

- 390 following models and simulation frameworks. *Journal of engineering* **2020** DOI
391 <https://doi.org/10.1155/2020/8231930>.
- 392 **Martin G. 1970.** Mathematical games: the fantastic combinations of john conway's new solitaire
393 game "life". *Scientific American* **223**:120-123 DOI [10.1038/scientificamerican1070-120](https://doi.org/10.1038/scientificamerican1070-120).
- 394 **Ming J et al., 2012.** Two-lane cellular automaton traffic model based on car following behavior.
395 *Acta Physica Sinica* **61**(24) DOI [10.7498/aps.61.244502](https://doi.org/10.7498/aps.61.244502).
- 396 **Monteil J et al., 2014.** Microscopic cooperative traffic flow: calibration and simulation based on
397 a next generation simulation dataset. *IET Intelligent Transport Systems* **8**(6):519-525 DOI
398 [10.1049/iet-its.2013.0035](https://doi.org/10.1049/iet-its.2013.0035).
- 399 **Nagel K, Schreckenberg M. 1992.** A cellular automaton model for freeway traffic. *Journal de*
400 *physique I* **2**(12):2221-2229 DOI [10.1051/jp1:1992277](https://doi.org/10.1051/jp1:1992277).
- 401 **Neumann JV. 1951.** The general and logical theory of automata. *Papers of John Von Neumann*
402 *on Computing & Computer Theory*.
- 403 **Pan X, Lin X. 2021.** Research on the Behavior Decision of Connected and Autonomous Vehicle
404 at the Unsignalized Intersection. *2021 IEEE International Conference on Computer Science,*
405 *Electronic Information Engineering and Intelligent Control Technology (CEI)* **2021**:440-
406 444 DOI [10.1109/CEI52496.2021.9574485](https://doi.org/10.1109/CEI52496.2021.9574485).
- 407 **Tian J et al., 2021.** Review of the cellular automata models for reproducing synchronized traffic
408 flow. *Transportmetrica A: Transport Science* **17**(4):766-800 DOI
409 <https://doi.org/10.1080/23249935.2020.1810820>.
- 410 **Tian JF et al., 2009.** Synchronized traffic flow simulating with cellular automata model.
411 *Physica A: Statistical Mechanics and its Applications* **388**(23):4827-4837 DOI
412 [10.1016/j.physa.2009.07.043](https://doi.org/10.1016/j.physa.2009.07.043).
- 413 **Tong X, Feng Y. 2020.** A review of assessment methods for cellular automata models of land-
414 use change and urban growth. *International Journal of Geographical Information Science*
415 **34**(5):866-898 DOI [10.1080/13658816.2019.1684499](https://doi.org/10.1080/13658816.2019.1684499).
- 416 **Valente E et al., 2018.** An innovative approach for modelling urban road traffic using timed
417 automata and formal methods. *Journal of Advanced Transportation* **2018**:1-15 DOI
418 [10.1155/2018/6269526](https://doi.org/10.1155/2018/6269526).
- 419 **Vazquez-Lopez R et al., 2021.** Sensor information sharing using a producer- consumer
420 algorithm on small vehicles. *Sensors* **21**(9) DOI [10.3390/s21093022](https://doi.org/10.3390/s21093022).
- 421 **Wahle J et al., 2001.** A cellular automaton traffic flow model for online simulation of traffic.
422 *Parallel Computing* **27**(5):719-735
423 DOI [10.1016/S0167-8191\(00\)00085-5](https://doi.org/10.1016/S0167-8191(00)00085-5).
- 424 **Wei F et al., 2020.** An intelligent terminal based privacy-preserving multi-modal implicit
425 authentication protocol for internet of connected vehicles. *IEEE Transactions on Intelligent*
426 *Transportation Systems* **22**(7):3939-3951 DOI [10.1109/TITS.2020.2998775](https://doi.org/10.1109/TITS.2020.2998775).
- 427 **Wolfram S. 1984.** Computation theory of cellular automata. *Communications in mathematical*
428 *physics* **96**(1):15-57 DOI [10.1007/BF01217347](https://doi.org/10.1007/BF01217347).
- 429 **Yao D et al., 2021.** Revisiting the interactions between bus service quality, car ownership and
430 mode use: a case study in changzhou, china. *Transportation Research Part A: Policy and*

- Practice **154**:329-344 DOI [10.1016/j.tra.2021.10.017](https://doi.org/10.1016/j.tra.2021.10.017).
- Yeldan Ö et al., 2012.** A stochastic continuous cellular automata traffic flow model with a multi-agent fuzzy system. *Procedia-Social and Behavioral Sciences* **54**:1350-1359 DOI [10.1016/j.sbspro.2012.09.849](https://doi.org/10.1016/j.sbspro.2012.09.849).
- You S, Zhou Y. 2021.** Optimization driven cellular automata for traffic flow prediction at signalized intersections. *Journal of Intelligent & Fuzzy Systems* **40(1)**:1547-1566 DOI [10.3233/JIFS-192099](https://doi.org/10.3233/JIFS-192099).
- Zhang R et al., 2021.** Analysis of progressive stability of mixed traffic flow of intelligent networked vehicles. *Advances in transportation studies* **2021**:13-22.
- Zhang Y et al., 2017.** CHAUS: scalable VM-Based channels for unbounded streaming. *Journal of Computer Science and Technology* **32(6)**:1288-1304 DOI [10.1007/s11390-017-1801-4](https://doi.org/10.1007/s11390-017-1801-4).

Figure 1

Space-time diagram

(A)NaSch model ; (B)Improved cellular automata model ; (C)Model considering driver factors ; (D)Improved model considering driver factors.




Figure 2

Flow-density diagram

(A)NaSch model ; (B)Improved cellular automata model ; (C)Model considering driver factors ; (D)Improved model considering driver factors.

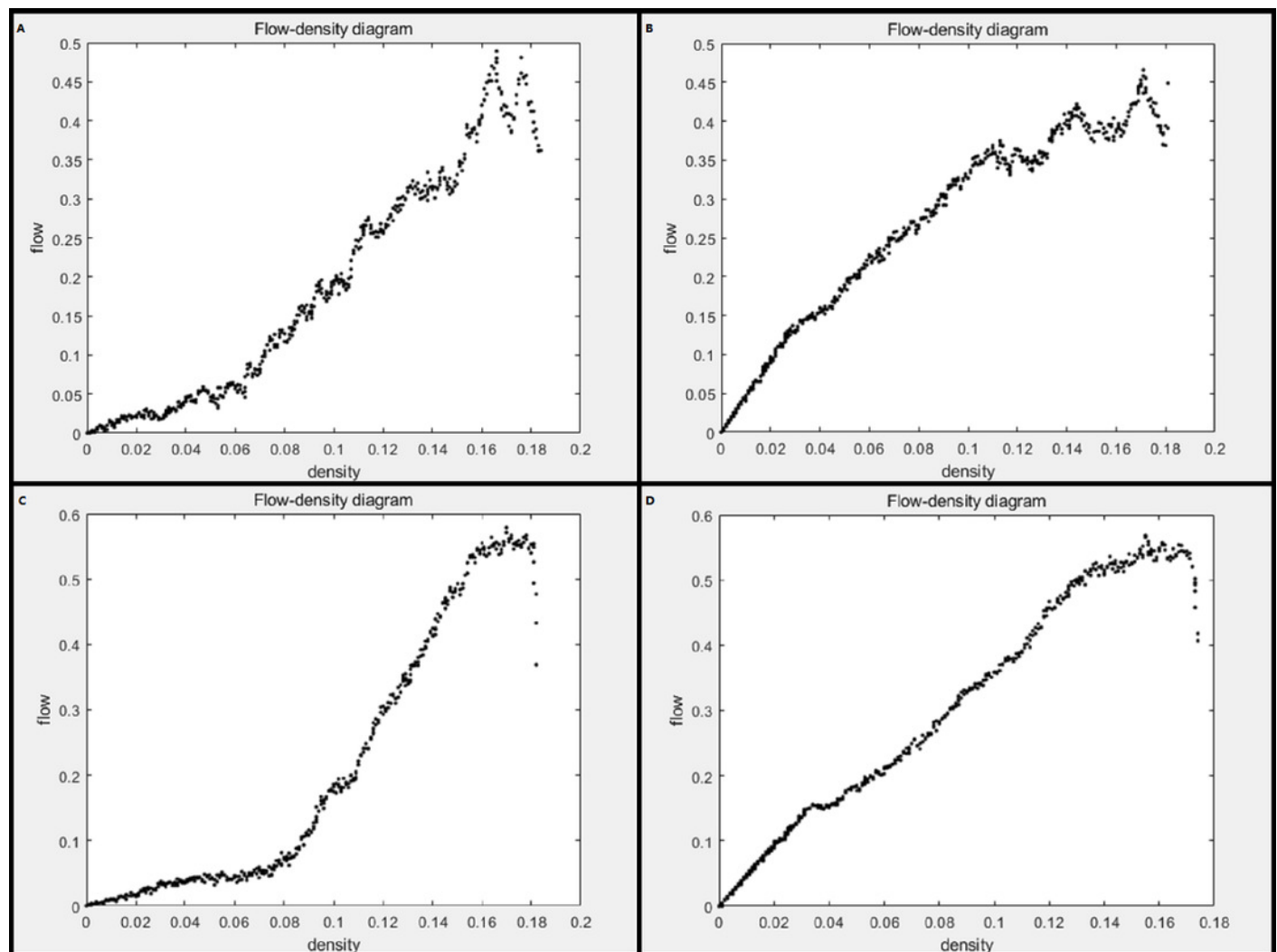


Figure 3

Thermodynamic diagram

(A)NaSch model ; (B)Improved cellular automata model ; (C)Model considering driver factors ; (D)Improved model considering driver factors.

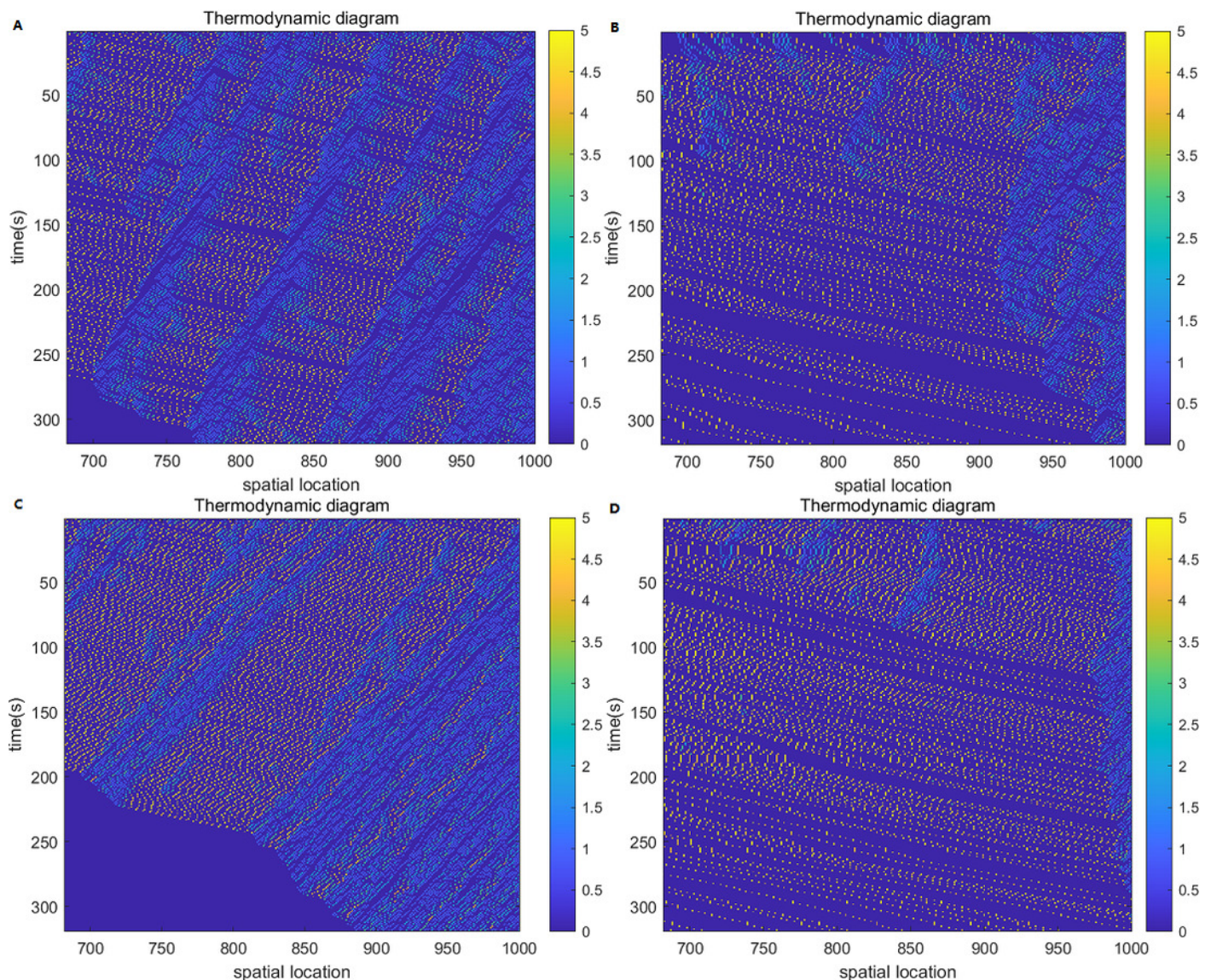


Table 1 (on next page)

Summary of cellular automata models

1 Table 1:

2 Summary of cellular automata models

Application	Model	Methods for improvement	Advantage	Disadvantage
Study on the model of expressway traffic	NaSch model	Random slowing down probability is introduced and maximum speed is no longer 1	The rules are simple and can describe the actual traffic phenomenon	The simulation of complex traffic flow phenomenon cannot be completely realized
	TT model	Add slow start rule	Metastable and hysteresis phenomena can be obtained	Traffic flow is lower than NaSch model
	FI model	Improve acceleration rule	Easy to analyze and study	There is a big gap between rules and reality
	KKW model	Consider the speed effect of the front vehicle	There is a new phase called synchronous flow	The influence of the car behind on the car in front is not considered
Study on the model of urban road network traffic	BML model	The first two-dimensional traffic flow cellular automata model	The rules are simple and reveal some basic characteristics of urban traffic flow	Unable to accurately describe some problems in real urban road network traffic
	Gu proposed extended BML model	Change 2D uniform mesh to non-uniform mesh	The traffic lights at each intersection can freely choose the cycle and phase	The model needs to be further refined
	ChSch model	Applying NaSch model rules to the vehicle update process in BML model	Describes the movement of traffic flow on a road between adjacent intersections	A cell represents an intersection
	Freund proposed extended BML model	Change one-way traffic to two-way traffic	Extend the vehicle movement direction to four	The model can be further expanded

Table 2(on next page)

Improved cellular automata algorithm

1 **Table 2:**

2 **Improved cellular automata algorithm**

Improved cellular automata algorithm

1: Initialize road parameters

2: index=randperm(i); %i represents the position of the first car.

%The randperm function is used to randomly extract integers between 1 and i without putting back.

3: for j=1:index %Loop iteration

4: v(i-j+1)=min(v(i-j+1)+1,vmax); %Acceleration process

5: v(i-j+1)=min(v(i-j+1),d); %Deceleration process

6: v(i-j+1)=randslow(v(i-j+1)); %Random slowing of vehicles

7: z(i-j+1+new_v)=1; %Location update

8: v(i-j+1+new_v)=new_v; %Velocity update

9: end

3

4

Table 3(on next page)

Simulation parameters of experimental model

1 **Table 3:**
2 **Simulation parameters of experimental model**

Parameters	NaSch model	Improved model	Model considering driver factors	Improved model considering driver factors
Cell space(cells)	1*1000	1*1000	1*1000	1*1000
Initial number of vehicles(cells)	200	200	200	200
Initial vehicle speed(cells/s)	1	1	1	1
Maximum speed(cells/s)	5	5	5	5
Acceleration(cells/s ²)	1	1	1/2	1/2
Iterations(time)	1000	1000	1000	1000
Random moderation probability(%)	0.3	0.3	0.3	0.3
Whether the vehicle update is random	No	Yes	No	Yes

3

4