PeerJ

Effects of personality and rearing-history on the welfare of captive Asiatic lions (*Panthera leo persica*)

Sitendu Goswami¹, Praveen C. Tyagi¹, Pradeep K. Malik¹, Shwetank J. Pandit², Riyazahmed F. Kadivar², Malcolm Fitzpatrick³ and Samrat Mondol¹

¹ Wildlife Institute of India, Chandrabani, Uttarakhand, India

² Sakkarbaug Zoological Garden, Junagadh, Gujarat, India

³ London Zoo, Zoological Society of London, London, United Kingdom

ABSTRACT

Background. The long-term success of ex-situ conservation programmes depends on species-appropriate husbandry and enrichment practices complemented by an accurate welfare assessment protocol. Zoos and conservation breeding programmes should employ a bottom-up approach to account for intraspecific variations in measures of animal welfare. We studied 35 (14:21) captive Asiatic lions in Sakkarbaug Zoological Garden, Junagadh, India to understand the implications of individual variations on welfare measures. We categorized the subjects based on personality traits (bold or shy), rearing history (wild-rescued or captive-raised), sex, and social-grouping. We explored the association of these categorical variables on welfare indices such as behavioural diversity, latency to approach novel objects, enclosure usage and aberrant repetitive behaviours. Further, we assessed the inter-relationships between different behavioural measures of welfare.

Results. Our results show that intraspecific variations based on rearing-history and personality traits are significantly associated with the welfare states of captive Asiatic lions. Asiatic lions with bold personality traits (M = 0.50, SD = 0.12, N = 21) and those raised in captivity (M = 0.47, SD = 0.12, N = 16) used enclosure space more homogenously compared to shy (M = 0.71, SD = 0.15, N = 14) and wild-rescued (M = 0.67, SD = 0.15, N = 19) animals. Behaviour diversity was significantly higher in captive-raised (M = 1.26, SD = 0.3, N = 16) and bold (M = 1.23, SD = 0.26, N = 21) subjects compared to wild-rescued (M = 0.83, SD = 0.35, N = 19) and shy (M = 0.73, SD = 0.34, N = 14) individuals. Aberrant repetitive behaviours (stereotypy) were significantly lower in bold (M = 7.01, SD = 4, N = 21) and captive-raised (M = 7.74, SD = 5.3) individuals compared to wild-rescued (M = 13.12, SD = 6.25, N = 19) and shy (M = 16.13, SD = 5.4, N = 16) lions. Sex and social-grouping of subjects did not show significant associations with behavioural welfare indices. Interestingly, behaviour diversity was reliably predicted by the enclosure usage patterns and aberrant repetitive behaviours displayed by subjects.

Discussion. Our findings underline the importance of individual-centric, behaviourbased, and multi-dimensional welfare assessment approaches in ex-situ conservation programmes. The results suggest that behavioural welfare indices complemented with individual variations can explain inter-individual differences in behavioural welfare measure outcomes of Asiatic lions. These findings also provide zoo managers with a non-invasive tool to reliably assess and improve husbandry practices for Asiatic lions.

Submitted 17 January 2019 Accepted 17 December 2019 Published 6 February 2020

Corresponding author Samrat Mondol, samrat@wii.gov.in

Academic editor Jennifer Vonk

Additional Information and Declarations can be found on page 18

DOI 10.7717/peerj.8425

Copyright 2020 Goswami et al.

Distributed under Creative Commons CC-BY 4.0

OPEN ACCESS

Understanding the unique welfare requirement of individuals in captivity will be crucial for the survival of the species.

Subjects Animal Behavior, Conservation Biology

Keywords Animal personality, Cognition, Ex-situ conservation, Behaviour diversity, Latency, Stereotypy, Captive animal welfare

INTRODUCTION

Welfare defines a fine balance between pathophysiology and affective states, or the state of the animal as it copes with its environment (Broom, 1991; Spruijt, Bos & Pijlman, 2001; Meehan & Mench, 2007; Boissy et al., 2007; Butterworth, Mench & Wielebnowski, 2011; Panksepp, 2011). Modern welfare science advocates the creation of opportunities for animals to experience positive emotions (Fraser & Duncan, 1998; Fraser, 1999; Fraser, 2009; Dawkins, 2004; Whitham & Miller, 2016). Pro-welfare husbandry practices are vital for the biopsychosocial health of captive animals and long-term success of conservation breeding programmes (Hediger, 1968; Rabin, 2003; Broom, 2011). Studies show that animals housed under poor welfare conditions experience allostatic overload and chronic stress, that manifest as loss of behaviour diversity and cognitive abilities (Sheperdson, Carlstead & Wielebnowski, 2004; Mendl et al., 2009; Kroshko et al., 2016; Razal, Pisacane & Miller, 2016), ultimately reducing their survival and reproductive potential (Broom, 1991; Schreck, 2010). Ideally conservation breeding programs should conduct periodic welfare evaluations for the improvement of incumbent housing and husbandry practices, and realign with conservation goals (Engel, 1980; Korte, Olivier & Koolhaas, 2007; Broom, 2011; Moorhouse et al., 2015). In practice, ex-situ institutions continue to rely on unidimensional measures such as keeper ratings, physiological, and behavioural measures without accounting for individuality (Mason & Mendl, 2007; Boissy & Erhard, 2014; Chadwick, 2014). Intraspecific variations originating from personality (Locurto, 2006) and earlylife experiences (Watters & Powell, 2012; Gartner, Powell & Weiss, 2016) determine the umwelt of individuals (Loehlin, 1992; Stamps & Groothuis, 2010), affective states (Harding, Paul & Mendl, 2004; Boissy & Erhard, 2014), and ultimately welfare (Carere & Locurto, 2011; Izzo, Bashaw & Campbell, 2011). Inter-individual differences in bold/shy personality traits (Mills, 1998; Gosling & John, 1999; Gartner, Powell & Weiss, 2016; Gartner & Powell, 2011; Gartner, Powell & Weiss, 2014) are associated with differential decision-making abilities (Carter et al., 2013), cognition (Morton, Lee & Buchanan-Smith, 2013; Griffin, Guillette & Healy, 2015) and coping responses (Wilson et al., 1993) to welfare deprivation (Koolhaas et al., 1999; Moneta & Spada, 2009; Goold & Newberry, 2017; Franks, Higgins & Champagne, 2014), and ultimately have a bearing on post-release fitness (Bremner-Harrison, *Prodohl & Elwood*, 2004). Early-life experiences can also have a bearing on the personality development of animals (Ainsworth & Bowlby, 1991; Higley et al., 1991; Loehlin, 1992; Frost et al., 2007; Stamps & Groothuis, 2010; Watters & Powell, 2012). Therefore, addressing early-life experiences and personality traits in welfare evaluation protocols can be vital to the success of ex-situ conservation breeding programmes (Wemelsfelder, 1997; Rabin,

2003; *Reading, Miller & Shepherdson, 2013*). Unfortunately, parameters of individuality are seldom addressed while designing housing and husbandry protocols for wild animals at conservation breeding programmes. Focused multi-species studies are required to understand how personality and early life-experiences (rearing-history) may be associated with behavioural welfare measures. Using captive Asiatic lions as a study system, we tried to understand the relationship between individual variations (viz., bold-shy traits, rearing history, sex, social grouping) with behavioural welfare measures.

The endangered Asiatic lion (Panthera leo persica) is now relegated to a fraction of its historic range, across scattered patches of the Greater Gir landscape of Gujarat, India (Banerjee et al., 2013). With a global wild and captive population of about 523 and 359 individuals (Srivastav, 2014; Pant, 2015), the future survival of Asiatic lions can be secured through a successful conservation-breeding program complemented by repatriation across historic ranges (Jhala et al., 2006; Meena, 2009). While extensive research on population ecology (Joslin, 1973; Jhala et al., 2009), behaviour (Meena, 2008), social dynamics (Meena, 2009; Chakrabarti & Jhala, 2017), and human-animal interaction (Joslin, 1973; Banerjee, Jhala & Pathak, 2010; Banerjee et al., 2013) of wild Asiatic lions has been conducted, the captive populations and their welfare needs have received relatively less attention. Pastorino et al. (2016) and Pastorino et al. (2017) studied feline-keeper interactions, personality variations, and behavioural aspects of welfare in captive Asiatic lions at London Zoo, but were limited by a small sample size (N = 4) and a short study period. There is a paucity of information on detailed welfare status of captive Asiatic lions despite a large ex-situ population spread among global zoological institutions. It is vital to standardize the welfare evaluation practices for this species to meet its long-term conservation goals. Since Indian ex-situ facilities account for more than 60 percent of the global captive Asiatic lion population (Srivastav, 2014), holistic welfare assessments at these sites can have a tangible impact on the conservation goals for the species.

We studied 35 Asiatic lions housed in the ex-situ conservation breeding centre of Sakkarbaug Zoological Garden (SZG), Gujarat, India to understand if rearing-history and personality (Allport & Allport, 1921) are important factors associated with intraspecific variations in behavioural welfare indices (Broom, 1986; Fraser, 2009). We categorized these subjects based on their rearing histories (wild-rescued and captive-raised), sex, social grouping (pair-housed and group-housed) and personality traits (bold and shy) (Wilson et al., 1994). We measured species-typical behaviour diversity (Powell, 1995; Wemelsfelder et al., 2000; Rabin, 2003; Clark & Melfi, 2012; Miller, Pisacane & Vicino, 2016; Watanabe, 2007; Skrzypczak, 2016; Owen, Swaisgood & Blumstein, 2017), space usage patterns (Kessel & Brent, 1996; Mallapur, Qureshi & Chellam, 2002; Ross & Shender, 2016), latency to novel objects (Murphy, 1977; Meehan & Mench, 2002; Sneddon, Braithwaite & Gentle, 2003), and proportion of aberrant behaviours (Mason & Rushen, 2006; Tan et al., 2013; Japyassú & Malange, 2014; Kroshko et al., 2016) understand the relationship between individual variations and welfare measures. We believe that this study will address knowledge gaps in animal welfare evaluation procedures, leading to the adoption of individualfocused husbandry and management practices at ex-situ endangered species conservation programmes.

MATERIALS & METHODS

Research permit and ethical considerations

Research permit for this study was granted by the Gujarat Forest Department, India (Permit no: WLP/28/A/1316-21/2015-16). This study complies with the regulations of zoo animal welfare standards set by the Central Zoo Authority, Government of India.

Study area

We conducted the study at Sakkarbaug Zoological Garden (SZG), which is situated within the natural range of Asiatic lions (*Panthera leo persica*). SZG is the coordinating zoo for the Asiatic lion conservation-breeding programme in India and hosts the largest captive population (N = 60) with the highest reported number of wild founders (*Srivastav*, 2014) The conservation breeding programme aims to stock a healthy population of captive Asiatic lions for possible repatriation to lost range habitats. The zoo has a separate off-display conservation breeding facility, which houses 47 Asiatic lions. A map (unscaled) of the off-display conservation breeding enclosures of SZG is provided in Fig. S1.

Subjects and housing

We collected data from 38 (Male = 15, Female = 23) healthy Asiatic lions housed in the conservation breeding facility of SZG. During the study we removed three individuals (Male = 1, Female = 2) due to ongoing veterinary treatments, reducing our sample size to 35 individuals (Male = 14, Female = 21) (Table 1). The study subjects were either born in captivity (N = 16; Male = 3, Female = 13) or rescued from wild (N = 19; Male = 13)11, Female = 8). Individuals born in the zoo (N = 14) and rescued as cubs (N = 2) were categorized as captive-raised since they have similar life experiences. Lions that were rescued at a young age and spent most of their lives in captivity cannot have similar life-experiences as adult wild-rescued lions and hence were grouped in the captive-raised category. Most wild-rescued lions were rehabilitated as adults for treatment of injuries incurred due to infighting, and after making full recovery were assimilated in the conservation breeding programme. Some wild-rescued animals (N = 3) were rescued to ameliorate conflict caused by livestock depredation. All subjects were either housed in pairs (N = 17) or housed in a sex ratio of 1:2 (N = 18). All subjects (including the wild-rescued lions) were in socially cohesive groups and were housed in the same enclosure (with the same enclosure mates) for at least a year prior to the commencement of the study. This facility provided us with a unique opportunity to study the behaviour of wild-rescued and captive-raised lions under similar housing conditions.

Subjects were housed in 15 naturalistic enclosures spread across 8-ha area resembling the habitat of Asiatic lions. All enclosures were similar in design, devoid of enrichment devices, evenly populated with leafy trees (for shade and cover) and provided similar enclosure space per animal (400 m²), ensuring uniformity of housing conditions for all subjects. Due to the absence of complexity and an active enrichment intervention programme, all enclosures were deemed functionally barren to the subjects. The enclosure sizes ranged from 1,100–6,542 m², with an average size of (M = 1,970 m², SD = 1,685.24m²). Only one enclosure was 6,542 m² in size, and most other enclosures were similar in sizes (M

housing, Enclosure size, age in days, age class, and personality profiles.									
Sl no	Subject name	Sex	Origin	Sex ration(M:F)	Enclosure size (m ²)	Age in days	Space/animal	Age class	personality
1.	A1	М	W	1:1	1,300	3,414.00	650	old	shy
2.	Aftab	М	W	1:1	1,200	3,500.00	600	old	bold
3.	Amal	М	С	1:2	1,576	2,214.74	788	prime	bold
4.	Ambica	F	С	0:2	1,123	3,984.56	561.5	old	bold
5.	Amiya	F	С	0:2	1,123	2,037.56	561.5	prime	bold
6.	Ani	F	W	1:1	1,600	1,946.00	800	prime	shy
7.	Bahadur	М	С	1:2	1,600	653.33	533.33	sub	bold
8.	Bigtwin (Amrapur)	F	W	1:2	1,600	800.33	533.33	sub	shy
9.	Dharicub	М	W	1:2	1,100	619.50	366.6	sub	bold
10.	Dheer	М	W	2:0	1,600	5,389.08	800	old	bold
11.	Gina	F	С	1:1	1,100	1,316.90	550	prime	shy
12.	Girm	М	W	1:1	1,123	3,337.92	562.5	old	bold
13.	Hemal	М	W	1:2	1,700	2,029.00	566.6	prime	shy
14.	Hemali	F	W	1:2	1,271	2,149.00	635.5	prime	shy
15.	Jenifer	F	С	1:1	1,700	1,491.33	850	prime	bold
16.	Jesal	М	W	1:2	1,300	5,722.18	433.3	old	bold
17.	Maheswari	F	С	1:2	1,300	3,411.26	433.3	old	bold
18.	Mariyam	F	С	1:2	1,300	3,423.35	433.3	old	bold
19.	Maytri	F	С	1:1	1,123	3,072.90	562.5	old	bold
20.	Nagraj	М	W	1:2	6,542	3,227.00	2,180	old	shy
21.	Patvad	F	W	1:1	1,200	3,729.00	600	old	shy
22.	Patvadm	М	W	1:1	1,271	1,537.00	635.5	prime	shy
23.	Radha	F	С	1:2	1,576	1,291.30	525.3	prime	bold
24.	Rani	F	С	1:2	1,576	1,291.30	525.3	prime	bold
25.	Ranita	F	С	1:2	6,542	2,119.00	2,180	prime	bold
26.	Ranshi	F	W	1:2	6,542	5,109.00	2,180	old	shy
27.	Rudi	F	W	1:1	1,600	4,700.00	800	old	shy
28.	Smt (Amrapur)	F	W	1:2	1,600	800.33	533.3	sub	shy
29.	Subhi	F	С	1:1	1,700	2,240.33	850	prime	shy
30.	Sujan	F	W	1:1	1,300	2,790.80	650	prime	shy
31.	Taukir	М	С	1:1	1,303	2,448.00	651.5	prime	bold
32.	Teeta	F	С	1:2	1,700	2,166.93	566.6	prime	bold
33.	Tejaswini	F	С	1:2	1,700	4,320.93	566.6	old	bold
34.	Trakuda	М	W	1:2	1,700	3,956.93	566.6	old	bold
35.	Veer	М	W	2:0	1,600	5,387.30	800	old	bold

Table 1Details of subjects included in the study, viz., house name, sex (M = Male, F = Female), origin (C = Captive, W = Wild), sex ratio for
housing, Enclosure size, age in days, age class, and personality profiles.

= 1,424 m², SD = 224 m²). All enclosures included outdoor (paddocks) and indoor (retiring/feeding cells) areas (3 m \times 3 m \times 2 m dimensions) with continuous access to drinking water. Enclosure barriers consisted of v-shaped dry moats with walls at the proximal side and chain-linked fences with dual overhangs (4 m high) on the other three sides. Adjacent enclosures were separated by visual barriers in the form of dense bamboo

thickets. Subjects were confined to feeding cubicles only during feeding time and had free access to all enclosure areas (including feeding cubicles) for the rest of the day. Subjects were fed separately at the indoor cubicles between 1,700–1,900 h six days a week, with a fast on Sundays. Subjects were fed in-house slaughtered and quality-inspected buffalo meat. The average meat consumption was 3.5 kg (SD = 0.5 kg) for females (N = 21) and 4.9 kg (SD = 1.4 kg) for males (N = 14). Most subjects were group-housed (1:2) (N = 18) or pair-housed (1:1) (N = 20). Four subjects were iso-sexually paired which included two male lions (2:0) and a mother-daughter dyad (0:2).

A group of animal keepers carried out all husbandry work for the subjects on a rotational basis, which meant that all subjects were accustomed to the same group of keepers. Since the conservation breeding area is off-display and restricts access to unauthorized personnel, subjects' interactions with humans were limited to keeper interactions. The animal-keepers had trained the subjects to respond to their house names and vocal instructions for moving in and out of the feeding cubicles.

Study design

We aimed to answer two broad research questions in this study; (a) how differences in bold/shy personality traits, rearing history, sex, and social grouping are associated with variations in behavioural welfare outcomes in a group of captive Asiatic lions? (b) How are the behavioural welfare indices (viz., enclosure usage, behaviour diversity, and aberrant repetitive behaviours) interlinked?

To answer the above questions, we categorized subjects and recorded outcomes of welfare measures. The detailed design for the study is given below.

Personality assessment

We adopted a combination of keeper-rating and behaviour-coding techniques to reliably assess personality traits (*Funder & Colvin, 1988; Funder, 1995; Gosling & Vazire, 2002; Highfill et al., 2010; Gartner & Powell, 2011*). We separately interviewed three animal keepers with at least ten years of work experience to rate 38 subjects (15:23) on a scale of 1–9 (1-very low and 9- very high) for pre-selected bold (N = 10) and shy traits (N = 10) (Table S1). We found that all keepers agreed on their ratings for subjects (high inter-rater reliability, Cronbach's alpha > 0.8). First, we averaged all keeper ratings (N = 3) subjectwise for all personality traits. Next, we calculated the average rating on bold (N = 10) and shy (N = 10) traits for each subject. Subjects that received an average score above seven on bold traits were categorized as bold, whereas an average rating above seven on shy traits were categorized as shy.

To validate keeper ratings for personality traits of subjects (bold/shy), we conducted novel-object tests in day kraals for ten minutes using video recorders in the absence of keepers and observers (*Highfill et al., 2010*). Naive observers (N = 3) with no prior exposure to study subjects, recorded the latency of subjects to interact with novel objects (*Sih, Bell & Johnson, 2004*; *Frost et al., 2007*) and calculated the percentage of bold vs shy behaviours (*Powell & Svoke, 2008*; *Gartner & Powell, 2011*; *Corsetti et al., 2018*) performed by the subjects during these tests (Tables S2 & S3). During these tests, the subjects were

exposed to (a) unknown conspecifics, (b) unknown person and (c) non-food novel objects (lion-sam ball and bungee cord). All novel-object tests were conducted in an open-air day kraal adjacent to the paddock area of the enclosures. For the first test, we simultaneously released two subjects (same sex but unknown to one another) at adjacent day kraals and recorded their reactions to encountering a same-sex unknown conspecific. The latency counter was started as soon as both lions were released inside their respective day kraals. For the second test, we released the subject inside the day kraal and had a volunteer (unknown to the lion and not wearing a keeper's uniform) approach the kraal, and stop at the median section facing the day kraal for ten minutes. The volunteer did not make any eye contact or vocal communication with the animal. The latency counter was started as soon as the volunteer reached the day kraal. For the final test, we placed a novel object (lion-sam ball or bungee cord) at the centre of the enclosure, and then released the subject inside the day kraal. The latency counter was started when the subject was released inside the day kraal. Observers used focal animal sampling (Altmann, 1974; Martin & Bateson, 1993) to calculate duration of all behavioural states and events performed by subjects during each of these tests. These focal observations were used to calculate the percentage of bold and shy behaviour performed by subjects (Table S3). We tested each subject separately to avoid confounding personality with dominance. We conducted the latency tests simultaneously for 12 individuals daily between 0900-1100 h. Since we did not want to overwhelm the animals with multiple novel stimuli on a single day, three sessions of novel-object tests were conducted for each subject on consecutive days. The novel object tests were conducted for ten minutes, and if subjects failed to approach the novel object after five minutes, they were categorized as shy. We repeated the novel object tests with unknown human and novel object after a month to check for trait consistency and calculated the average latency values for each subject. In the first session, lion-sam ball was used as the novel object which was replaced in the second session with a hanging bungee cord. The order of the latency tests was kept the same for all subjects. Three Asiatic lions undergoing veterinary treatments for physical injuries (Male = 1, Female = 2) showed inconsistencies in trait measures across different sessions. We excluded these animals from the study, thus reducing the number of subjects to 35 individuals (Male = 14, Female = 21). We found that keepers (N = 3) and observers (N = 3) reliably agreed on the personality type (Cronbach's alpha > 0.9) of these 35 subjects. These subjects were further categorized based on rearing history (wild-caught = 19, captive-raised = 16), sex (Male = 14, Female = 21), and social grouping (pair-housed = 17, group-housed = 18).

Behaviour data collection

For behaviour data collection, we used pre-existing ethograms for felids (*Powell, 1995*; *Stanton, Sullivan & Fazio, 2015*) and modified them to include unique behaviours displayed by subjects (Table 2). Two independent observers collected all behaviour data. To minimize inter-observer bias, behaviour recording was commenced after inter-observer reliability reached satisfactory levels from the same group of animals (Cronbach's $\alpha > 0.9$) (*Caro et al., 1979*; *Gliem & Gliem, 2003*). We recorded ten hour-long behaviour observation sessions (for four subjects) and found one-minute instantaneous scans (*Altmann, 1974; Martin*)

& Bateson, 1993; Amato, Van Belle & Wilkinson, 2013) were comparable to focal animal behaviour observation data (Altmann, 1974; Gilby, Pokempner & Wrangham, 2010; Amato, Van Belle & Wilkinson, 2013) in recording behavioural states and events for multiple subjects. We chose instantaneous scans as it provided a good balance between dataaccuracy and observer fatigue. We recorded behaviour at three different time periods: 0500-1100 h, 1300-1800 h and 2200-0500 h in six-hour blocks. During each six-hour block, we conducted four one-hour sessions of instantaneous scans at one-minute intervals for one-hour duration followed by a 15-minute rest. During each scan, we recorded the behavioural state of the subject and its location in the enclosure. All occurrences of behaviour events were recorded separately. We used the frequencies of behavioural states and events to measure behaviour diversity of each subject during an observation session (one hour). We measured the directionality of all social interactions between subjects to gain a better understanding of the social cohesiveness of each enclosure group. We also video recorded behaviour observation sessions, which were used to fill any potential gaps in observer recording of instantaneous scans. We gathered a total of 2,009 h of behaviour observation data (average data of 57 h/subject) across 486 observation days. We collected information on the following behavioural welfare indices:

Enclosure usage

Enclosure use is a critical behavioural parameter that is influenced by the biological relevance of different zones of the captive environment (*Traylor-Holzer & Fritz, 1985*; *Plowman, 2003*; *Rose & Robert, 2013*; *Ross & Shender, 2016*). Homogenous usage is indicative of a complex and novel enclosure design (*Ross & Shender, 2016*; *Mallapur, Qureshi & Chellam, 2002*; *Rose & Robert, 2013*) which are considered more important drivers of welfare than enclosure area (*Traylor-Holzer & Fritz, 1985*). We divided each enclosure into ten equal zones, which included three broad zones viz. (a) proximal, (b) medial, and (c) distal zones. Each of these broad zones was further subdivided into three smaller zones as (i) left, (ii) middle, and (iii) right. The tenth zone was the paddock area next to the retiring cell (Fig. 1). We recorded the enclosure zone location of subjects during each scan. We calculated the spread of participation index (SPI) (*Plowman, 2003*) of enclosure usage for all 35 subjects across 486 observation days using instantaneous scan data. We calculated the SPI values using the following formula:

$$SPI = \frac{\sum |fo - fe|}{2(N - femin)}$$

where f_o stands for the observed frequency of usage of enclosure zones, f_e stands for the expected frequency of enclosure usage. N stands for gross observations in all zones of the enclosure and f_{emin} stands for the expected frequency of observation for the smallest zone (*Plowman*, 2003). SPI measures indicate the homogeneity of space usage. A high SPI value (close to 1) indicates that subjects are biased towards certain areas of the enclosure, while a lower SPI value (close to 0.5 or lower) indicates that lions use most areas of the enclosure equitably.

It is noteworthy to point out that social animals like lions are likely to have hierarchies and dominant animals are likely to monopolize preferred areas, but an ideal enclosure should provide equal opportunities for exploration and free movement to all individuals.

Behaviour class	Behavior	Description				
Behavioural states	Locomotion	Walking or moving inside the enclosure.				
	Rest	In a reclined position, head up or down.				
	Sit	Haunches on the ground.				
	Sleep	Reclined position, eyes closed.				
	Climb	Climbing trees.				
Discrete Behaviours	Defecate	Passing urine or fecal matter.				
	Drink	Drinking water with distinct lapping sound.				
	Groom	Lick or bite or scratch with paw self or conspecific.				
	Lick	Running tongue over lips and nose multiple times in quick succession.				
	Mark	Spraying object via perianal secretions or rubbing paws or the ground.				
	Grab	Cautiously reaching or touching an object or conspecific with the forepaw in jabbing fashion.				
	Roll	Body in the prostate position and rolling from side to side usually with the belly up.				
	Rub	Pushing head or body against an object with head or part the body.				
	Scratch	Rubbing claws on an object (e.g. tree).				
	Sniff	Inhaling scent from the air or an object.				
	Vocalize	growling, roaring, grunting, humming, chuffing.				
	Yawn	Opening mouth wide while showing canines and inhaling deeply.				
	Stalk	Silently shadowing an object, conspecific, birds or keepers				
	Other	Any other behaviour observed.				
Stereotypy	Pacing	Walking up and down on a fixed path occasionally raising its head to look up.				
	Swaying	Subject moves head and body from side to side while standing next to a wall and shifting bodyweight from left t right foot.				
	Head bobbing	Nodding head up and down while the animal is stationery				
	Nose rubbing	Subject rubs nose on enclosure wall or enclosure barrier continuously without any aim or purpose.				

 Table 2
 Ethogram showing Asiatic lion behaviour (states and events) used in this study.

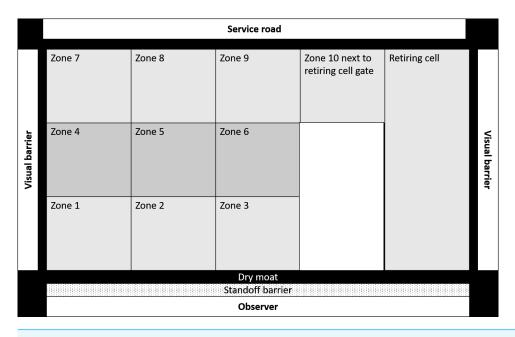
Notes.

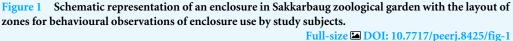
*Ethogram showing Asiatic lion behaviour (states and events) used in this study.

In this study, we aimed to measure the enclosure zone usage pattern of each subject in a social configuration to ascertain how it met individual welfare requirements and related to other welfare indices.

Species-typical behaviour diversity

Behaviour diversity is indicative of the scope of novelty, and complexity afforded to animals in captivity (*Wemelsfelder et al., 2000; Haskell et al., 2018*). Maintaining behaviour diversity of captive animals housed at breeding programmes is essential for the preservation of essential learned behaviours required for post-release survival (*Rabin, 2003*). Complex and cognitively enriching enclosures have been shown to stimulate captive animals to display





a diverse behaviour repertoire (*Spiezio et al., 2018*). We used Shannon-Weiner diversity index (SWI) to measure species-typical behaviour diversity as this approach considers both richness and evenness of species-typical behaviours in the data set (*Clark & Melfi, 2012; Miller, Pisacane & Vicino, 2016; Spiezio et al., 2018*). We compiled an ethogram of all behaviour states and events observed from all subjects during the study period (Table 2). We pooled all behaviour observations of each subject to calculate behaviour diversity. We excluded aberrant repetitive behaviours from the calculations since they did not qualify as species-typical behaviours.

Aberrant repetitive behaviours (ARB)

Aberrant repetitive behaviours (ARB) are reliable measures of poor welfare conditions (*Dawkins, 2004; Watters, 2009; Kroshko et al., 2016*) as they are precursors of cognitive dysfunction and neurophysiological changes (*Muehlmann & Lewis, 2012*). For this study, we measured the proportion of scans spent by each subject performing ARBs as an indicator of poor welfare (*Mason & Latham, 2004*). ARBs mostly included, stereotypic swaying, pacing, and nose rubbing behaviours (Table 2). We did not record anticipatory displacement behaviours, for example, pacing before feeding (Watters, 2014) or during interaction with conspecifics as ARB. We considered behaviours persisting over five consecutive scans and without an observer-discernible cause as ARB. Therefore, displacement behaviours performed before feeding time, or in response to keeper activities were not considered as aberrant repetitive behaviours.

Data analysis

We tested the following hypotheses in this study:

- 1. There would be no variations in behaviour indices between male and female subjects and the measures would perform uniformly for both sexes.
- 2. The wild-rescued lions would display higher behaviour diversity than captive-raised animals.
- 3. Bold individuals would differ in behavioural welfare indices compared to shy individuals.
- 4. There would be no difference in behavioural welfare parameters between pair-housed and group-housed subjects.
- 5. There will be no significant prediction of behavioural diversity by the proportion of aberrant repetitive behaviour and the enclosure usage patterns of subjects.

We used R statistical software version 3.4 and 3.5.2 through RStudio (*RStudio*, 2015) using packages, dplyr (*Wickham*, 2016), ggplot2 (*Wickham*, 2016), lubridate (*Spinu*, *Grolemund & Wickham*, 2018), tidyverse (*Wickham*, 2017), and funModeling (*Casas*, 2019). For exploratory data analyses, we used Shapiro–Wilk test and Levene's test to ascertain the normal distribution and homogeneity of variance in SPI, SWI, latency and ARB values, respectively. We conducted bivariate Pearson's correlation to ascertain the strength of association between four above-mentioned welfare indices. We also checked for correlation between enclosure area and zone usage bias.

For statistical analysis, we had four categorical predictor variables (personality trait, rearing history, sex, and social grouping), each with two levels (viz. bold & shy, wild-rescued & captive-raised, male & female and pair-housed & group-housed). We compared welfare indices across groups (categorical predictor variables) using independent samples *t*-tests for normally distributed dependent variables (enclosure usage, behaviour diversity, and ARBs). We used non-parametric Kolmogorov–Smirnov test for latency measures and the proportion of bold and shy behaviours performed by subjects during the novel object test. When comparing between means of two groups with different sample sizes, it is important to report effect sizes in addition to p-values to indicate the scale-independent degree of difference. We calculated effect sizes to quantify differences in welfare measures between groups (*Cohen, 1992; Lakens, 2013*).

Finally, we conducted multiple regression analysis to understand how the behaviour diversity of captive animals were predicted by their enclosure usage patterns and ARB levels. Before conducting a regression analysis, we checked for multicollinearity between independent variables using measures of VIF (variance inflation factor). Since enclosure usage and ARBs were not highly correlated, we used them as predictors for behaviour diversity in regression analysis.

RESULTS

Validation of keeper ratings

The mean latency times for all subjects after averaging both trials was 47.76 s (SD = 46.85). Subjects categorized as bold by keepers (M = 11.13, SD = 3.65, N = 21) showed significantly lower latency values (z = 2.89, p < 0.01, Cohen's d = 7.28) compared to subjects categorized as shy (M = 102.71, SD = 17.4, N = 14)(Table 3, Fig. 2). Bold subjects

Life-histories	Captive-raised	Wild-rescued	t(33)	<i>p</i> -value	Effect size (Cohen's d)
Enclosure usage	0.47 ± 0.12	0.67 ± 0.15	4.28	< 0.000	1.47
Behaviour diversity	1.26 ± 0.3	0.83 ± 0.35	-3.94	< 0.00	1.35
Aberrant behaviours	7.74 ± 5.3	13.12 ± 6.25	2.71	0.10	0.92
Latency to novel object	18.61 ± 21.55	72.30 ± 48.7	2.89*	0.000	1.42
Personality	Bold	Shy	t(33)	<i>p</i> -value	Effect size (Cohen's d)
Enclosure usage	0.5 ± 0.12	0.71 ± 0.15	-4.572	< 0.000	1.54
Behaviour diversity	1.23 ± 0.26	0.73 ± 0.34	4.897	< 0.000	1.64
Aberrant behaviours	7.01 ± 3.9	16.13 ± 5.4	-5.825	< 0.000	1.94
Latency to novel object	11.13 ± 3.65	102.71 ± 17.4	-4.95^{*}	< 0.000	7.28
Sex	Male	Female	t(33)	<i>p</i> -value	Effect size (Cohen's d)
Enclosure usage	0.61 ± 0.2	0.57 ± 0.15	5.28	0.60	0.17
Behaviour diversity	0.96 ± 0.43	1.1 ± 3.5	-0.85	0.4	0.28
Aberrant behaviours	11.04 ± 7.05	10.41 ± 6.02	0.282	0.78	0.09
Latency to novel object	$37.02 \pm \ 45$	54.91 ± 47.8	-1.11^{*}	0.27	0.38
Social grouping	Pair housed $(n = 17)$	Group housed $(n = 18)$	t(33)	<i>p</i> -value	Effect size (Cohen's d)
Enclosure usage	0.6 ± 0.13	0.56 ± 0.19	-0.69	0.49	0.22
Behaviour diversity	0.99 ± 0.33	1.06 ± 0.42	0.46	0.64	0.18
Aberrant behaviours	11.33 ± 6.12	10.02 ± 6.69	-0.6	0.55	0.2
Latency to novel object	55.14 ± 48.2	40.78 ± 45.81	0.95*	0.31	0.3

 Table 3
 Comparison of welfare indices (viz., enclosure usage, behaviour diversity, aberrant behaviours, and latency to novel objects) between

 Asiatic lions of different categories (captive-raised vs wild-rescued, bold vs shy, male vs female, and pair-housed vs group- housed).

Notes.

*Zvalues from Kolmogorov Smirnov test for independent samples.

also showed significantly higher percentage of bold behaviours (M = 87.24, SD = 8.74) than shy individuals (M = 15.86, SD = 9.5) (t(33) = -10.57, p < 0.01) (Table S3). These results validate the keeper rating of subjects on the bold-shy scale.

Comparison of welfare measures across categorical independent variables Latency to novel objects

Captive-raised individuals (M = 18.61, SD = 21.55, N = 16) displayed significantly (z = 1.86, p = 0.02, Cohen's d = 1.42) lower latency compared to wild-rescued individuals (M = 72.30, SD = 48.7, N = 19) (Table 3, Fig. 2). We found no difference in latency scores between male (M = 37.02, SD = 45, N = 14) and female (M = 54.9, SD = 47.8, N = 21) subjects (z = 0.89, p = 0.39, Cohen's d = 0.38). Latency values did not vary significantly between pair-housed (M = 55.14, SD = 48.2, N = 17) and group-housed (M = 40.78, SD = 45.81, N = 18) lions (z = 0.9, p = 0.31, Cohen's d = 0.3).

Enclosure usage

Enclosure space usage patterns varied significantly between subjects with different personality types and rearing histories. Wild-rescued individuals used enclosure space less homogeneously (M = 0.67, SD = 0.15, N = 19) than captive-raised individuals (M = 0.47, SD = 0.12, N = 16) (t (33) = 4.28, p < 0.01, Cohen's d = 1.47) (Table 3, Fig. 2). Subjects with bold personality traits showed significantly less enclosure-zone bias (M = 0.5, SD

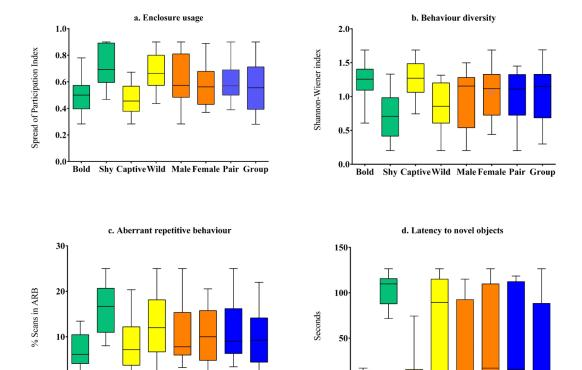


Figure 2 Comparison of behavioural welfare indices of Asiatic lions across personality (bold and shy), life-history (wild and captive), sex (male and female), and social grouping (pair-housed vs group-housed) categories. The behavioural welfare indices used here are (A) Enclosure usage; (B) Behaviour diversity; (C) Aberrant repetitive behaviour; and (D) Latency to novel objects. Full-size DOI: 10.7717/peerj.8425/fig-2

Bold

Shy CaptiveWild Male Female Pair Group

= 0.12, N = 21) compared to individuals with shy traits (M = 0.71, SD = 0.15, N = 14) (t(33) = -4.572, p < 0.01, Cohen's d = 1.54). Overall, the SPI value of males (M = 0.61, SD = 0.20, N = 14) was not significantly different from female (M = 0.57, SD = 0.15, N = 21) lions (t (33) = 5.28, p = 0.6, Cohen's d = 0.17). The enclosure usage patterns of group-housed (M = 0.56, SD = 0.19, N = 18) and pair-housed subjects (M = 0.60, SD = 0.13, N = 17) (t(33) = -0.69, p = 0.49, Cohen's d = 0.22) were similar.

Species-typical behaviour diversity

Shy CaptiveWild Male Female Pair Group

Bold

We found that species-typical behaviour diversity of captive-raised animals (M = 1.26, SD = 0.3, N = 16) was significantly higher than wild-rescued animals (M = 0.83, SD = 0.35, N = 19) (t(33) = -3.94, p < 0.01, Cohen's d = 1.35) (Table 3, Fig. 2). Further, bold subjects displayed higher behaviour diversity (M = 1.23, SD = 0.26, N = 21) than shy individuals (M = 0.73, SD = 0.34, N = 14) (t(33) = 4.89, p < 0.01, Cohen's d = 1.64) (Table 3, Fig. 2). Behaviour diversity levels were similar between male (M = 0.96, SD = 0.43, N = 14) and female (M = 1.1, SD = 0.35, N = 21) lions (t(33) = -0.85, p = 0.4). Group-housed (M = 1.06, SD = 0.42, N = 18) and pair housed subjects (M = 0.99, SD = 0.33, N = 17) showed similar levels of behaviour diversity (t(33) = 0.64, p = 0.64, Cohen's d = 0.18).

Table 4 Tearsons bivariate correlations between behavioural wenare indices, age of subjects and enclosure size.							
	Enclosure usage	Behaviour diversity	Aberrant behaviours	Latency to novel object	Age	Enclosure size	
Enclosure usage							
Behaviour diversity	-0.71***						
Aberrant repetitive behaviours	0.66***	-0.91***					
Latency to novel object	0.66***	-0.67^{***}	0.70***				
Age	0.26	0.04	-0.19	-0.09			
Enclosure size	0.36	-0.3	0.26	0.16	0.14		

Table 4 Pearsons bivariate correlations between behavioural welfare indices, age of subjects and enclosure size.

Notes.

 $p^{***} p < 0.001.$

 $p^* < 0.01$.

**p* < 0.05.

Aberrant repetitive behaviours (ARB)

Wild-rescued individuals (M = 13.12, SD = 6.25, N = 19) expressed higher proportions of ARBs than captive-raised individuals (M = 7.74, SD = 5.3, N = 16) (t(33) = 2.71, p = 0.01, Cohen's d = 0.92) (Table 3, Fig. 2). Bold individuals (N = 21) showed significantly lower levels of stereotypic behaviour such as pacing and swaying (M = 7.01, SD = 4, N = 21)compared to shy individuals (M = 16.13, SD = 5.4, N = 14) (t(33) = -5.82, p < 0.01, Cohen's d = 1.94) (Table 3, Fig. 2). We found no difference in the expression of ARBs between male (M = 11.04, SD = 7.05, N = 14) and female (M = 10.41, SD = 6.02, M = 10.41, M = 10.41)N = 21) subjects (t(33) = 0.282, p = 0.78, Cohen's d = 0.09), as well as between grouphoused (M = 10.02, SD = 6.69, N = 17) and pair-housed subjects (M = 11.33, SD = 6.12, N)N = 17) (t(33)=-0.6, p = 0.55, Cohen's d = 0.2).

Inter-relationship between welfare indices

Latency was positively correlated (Fig. S2, Table 4) to enclosure zone bias (r = 0.67, N = 35, p < 0.01), and proportion of ARBs (r = 0.70, N = 35, p < 0.01). Latency was negatively correlated to behaviour diversity (r=-0.67, N = 35, p < 0.01). Enclosure zone bias was positively correlated with latency values (r = 0.66, p < 0.01), and proportion of ARBs (r = 0.66, p < 0.01) (Fig. S2, Table 4), but was negatively correlated with behaviour diversity (r = -0.71, p < 0.01). We found that enclosure zone bias was weakly positively correlated to enclosure size (r = 0.36, p = 0.05). Behaviour diversity was negatively correlated with latency to novel objects, (r = -0.67, p = 0.01), ARBs (r = 0.91, p = 0.01), and enclosure usage (r = -0.71, p = 0.01) (Supplementary Fig. 2, Table 4). ARB was positively correlated with latency to novel objects (r = 0.70, p = 0.01), and enclosure usage (r = 0.66, p = 0.01) but was negatively correlated with behaviour diversity (r = -0.91, p = 0.01)p = 0.01) (Supplementary Fig. 2, Table 4). Multiple regression analysis (Table 5) indicated that ARBs and space usage homogeneity explained 85% of the variance in the behaviour diversity $(R^2 = 0.85, F(2, 32) = 90.92, p < 0.01)$ (Table 5). The predicted regression equation is Behaviour diversity = 1.8 + (-0.046)x(ARB) + (-0.46)x (Enclosure usage). The results from the regression indicate that subjects that show less ARB and use enclosure space more homogenously are likely to have higher behaviour diversity.

Table 5 Multiple regression results for inter-relationships between behavioural welfare measures.								
Independent variables	Estimates	Std error	t	<i>p</i> values	<i>R</i> -squared	F	Durbin-Watson	
Behaviour diversity								
(Intercept)	1.793	0.09	18.870	2e-				
Enclosure space usage	-0.459	0.20	-2.258	0.030	0.85	90.92	1.78	
Aberrant repetitive behaviour	-0.046	0.005	-8.49	1.04e-09				

DISCUSSION

To the best of our knowledge, this is the first empirical study to showcase the association of personality traits in wild-rescued and captive-raised Asiatic lions across multiple behavioural welfare measures. Our sample size constitutes 10% of the global captive stock of Asiatic lions, making the results relevant for the global conservation initiatives for this species. Several studies have asserted the importance of multiple indices for welfare assessment at zoos and conservation breeding programmes viz., behaviour diversity (Powell, 1995; Clark & Melfi, 2012), enclosure usage (Ross & Shender, 2016; Kistler et al., 2010) and stereotypy in captive animals (Dawkins, 2004; Kroshko et al., 2016; Clegg, 2018). However, most ex-situ institutions continue to use uni-dimensional measures to assess welfare and seldom address individuality (Van der Harst & Spruijt, 2007; Volpato et al., 2009; Hill & Broom, 2009; McMahon et al., 2013). We addressed this issue by showcasing the importance of an individual-focused multi-dimensional approach to welfare assessments. Overall, Asiatic lions with different personality traits (bold and shy) and rearing-history (captiveraised and wild-rescued) differed significantly on measures of welfare, which supports earlier studies linking animal welfare with individuality (Carere & Locurto, 2011; Gartner & Powell, 2011; Boissy & Erhard, 2014; Gartner, Powell & Weiss, 2016). We did not observe any sex-specific variations in behavioural welfare measures of the subjects, confirming our first hypothesis. Contrary to our second hypothesis, wild-rescued lions showed low behaviour diversity, high enclosure-use bias, increased stereotypy and higher latency to novel objects compared to captive-raised subjects. Our results challenge existing research findings that report wild-rescued animals to be less likely to develop stereotypies than captive-raised individuals, while not accounting for animal personality (Cooper & Nicol, 1996; Schoenecker, Heller & Freimanis, 2000). It is possible that such pattern in our study is driven by higher proportion of shy individuals (N = 12) in the wild-rescued category compared to the captive-raised subjects (N = 2). Nevertheless, these results clearly show that wild-rescued lions may not necessarily be at a better state of welfare by default when compared to captive-raised individuals under similar housing conditions. Further empirical studies with equal sampling across bold and shy continuum between captive-raised and wild-rescued individuals are required to confirm these patterns. Our results supported the third hypothesis that lions with bold personalities are more resilient to functionally barren housing conditions than shy subjects, which supports earlier studies (Cole & Quinn, 2014; Japyassú & Malange, 2014). Moreover, present welfare assessment protocols often do not consider individual requirements as modifiers for species-specific husbandry

practices. The effects of animal personality on welfare (Izzo, Bashaw & Campbell, 2011; Coelho, De Azevedo & Young, 2012; Razal, Pisacane & Miller, 2016) and its implications for post-release survival (Bremner-Harrison, Prodohl & Elwood, 2004; Watters, 2009) are well documented. This study aligns with the conservation goals for Asiatic lions by addressing individuality in welfare assessment (Rabin, 2003; Izzo, Bashaw & Campbell, 2011; Coelho, De Azevedo & Young, 2012; Razal, Pisacane & Miller, 2016). Group-housed and pair-housed subjects were similar across all behavioural welfare indices, supporting our fourth hypothesis. Although the enclosures were aesthetically pleasing, appropriate in terms of size, naturalistic vegetation and social grouping of animals; the abject lack of multisensory stimulation in terms of enrichment and novel experiences rendered them functionally barren to the subjects (Reading, Miller & Shepherdson, 2013). In this study we measured the evenness of enclosure use, which represents the functional space of the enclosure rather than available space. We found that small variations in enclosure sizes do not associate with significant shifts in behavioural welfare of Asiatic lions, which is in line with previous studies that place more importance on enclosure design (Tan et al., 2013), complexity and species-appropriateness than enclosure area (Rose & Robert, 2013; Herrelko, Buchanan-Smith & Vick, 2015; Neal Webb, Hau & Schapiro, 2018). The correlation between enclosure size and space usage bias was weak but positive, which means that increasing enclosure sizes were associated with higher zone-usage bias. This underlines the urgent need to provide complex captive environments that promote homogenous space usage and stimulate expression of species-typical behaviours.

Bivariate correlations and regression model presented in this study underline strong inter-linkages between behaviour diversity, enclosure usage and ARBs (Rabin, 2003; Melotti et al., 2011; Rose & Robert, 2013; Kroshko et al., 2016). Our results provided evidence that behaviour diversity can be explained by level of ARB and space usage patterns, which is in line with findings from existing studies (Wemelsfelder et al., 2000; Watters, Margulis & Atsalis, 2009; Clark & Melfi, 2012). From our results it can be surmised that subjects that are under less stress (low ARB) are likely to show homogenous enclosure space usage and a diverse behaviour repertoire and vice versa. Zoo managers must pay close attention to the development of high enclosure-zone biases (Ross & Shender, 2016) conjugated with low behaviour diversity (Clark & Melfi, 2012; Rose & Robert, 2013) as that may develop into severe levels of ARBs (Konjević et al., 2015). Overall, these findings indicate that behavioural welfare measures (enclosure usage, behaviour diversity, and ARB) have strong interlinkages and vary across inter-individual differences (viz., personality, rearing-history, sex, and social grouping). Zoo managers must take a proactive approach to improve the welfare status (Mendl et al., 2009) of captive Asiatic lions. Since enrichment interventions are effective in bringing complexity to sterile enclosures (Swaisgood & Shepherdson, 2005; Reading, Miller & Shepherdson, 2013), tailored-enrichment interventions must be integrated with husbandry practices for Asiatic lions (Powell, 1995; Cannon et al., 2016). Studies also show that positive keeper-animal relationships can improve welfare (Whitham & Wielebnowski, 2013). Finally, regular behaviour monitoring of captive wild animals should be incorporated into the husbandry practices to improve welfare and prevent development of stereotypy (Watters, Margulis & Atsalis, 2009).

CONCLUSION

Felids are among the most represented taxa across zoological institutions, which necessitates an effective and holistic welfare evaluation protocol (*Szokalski, Litchfield & Foster, 2013*). Our findings underline the importance of individual-tailored husbandry design (*Boissy & Erhard, 2014*) to promote animal welfare at conservation breeding centers (*Dawkins, 1990; Fraser & Duncan, 1998; Bateson & Matheson, 2007; Fraser, 2009; McMahon et al., 2013*). Our results highlight that personality traits, enclosure usage patterns, behavioural diversity and stereotypy measurement as cost-effective and non-invasive tools that can reliably diagnose welfare needs in captive wild animals (*Broom, 1991; Mason & Mendl, 2007*) and conduct post-occupancy evaluations of enclosures (*Wilson et al., 2003*). These assessments can also help in effective management of endangered species through personality-matched pairings for breeding success (*Fox & Millam, 2014; Martin-Wintle et al., 2017*), and profiling of individuals most suited for repatriation (*Bremner-Harrison, Prodohl & Elwood, 2004; Watters, 2009*).

More specifically for Asiatic lions, Indian and Southeast Asian zoos account for more than 60% of the global captive Asiatic lion population (Srivastav, 2014). Unlike many European or North American zoological institutions most Indian zoos are state-funded and follow husbandry guidelines delineated by governmental animal-welfare agencies. Current governmental policies and guidelines for managing captive wild animals in Indian zoos do not explicitly consider inter-individual variations in animal welfare practises. Even existing studies on captive African (Powell, 1995; Watters & Powell, 2012) and Asiatic lions (Pastorino et al., 2016; Pastorino et al., 2017) have not translated into tangible shift in ongoing husbandry practises. Our findings provide strong scientific evidence that can lead to a paradigm shift in Government policies towards animal management in the Indian zoos and the global conservation breeding programmes. These results will be crucial to the large-scale uptake of individual-focused welfare assessment practices at Indian zoos. Such policy-level changes to animal welfare guidelines will strengthen ex-situ conservation practices in this region. Future cross-institutional studies on how internal (physiology) or external factors (enrichment interventions) interact with personality to predict welfare outcomes can shed light on some of the trends highlighted in this study. We hope that this study encourages managers and biologists to revisit traditional husbandry protocols and change them to meet the cognitive needs of individual animals under their care.

ACKNOWLEDGEMENTS

We thank Dr. A. P. Singh, Chief Conservator of Forest, Junagadh for providing research permits and Gujarat Forest Department and Sakkarbaug Zoological Garden for logistical support in this study. We are thankful to Salim Chuvan and Ashkar Bloch for their support during sampling. We acknowledge timely technical inputs from Gitanjali Bhattacharya, Craig Bruce, Julien Godfrey, Jim Mackie, and Graeme Williamson from ZSL. We thank the Director, Dean and Research Coordinator of Wildlife Institute of India for their support. We extend our gratitude to the editor and three anonymous reviewers for their constructive critiques to improve this manuscript.

ADDITIONAL INFORMATION AND DECLARATIONS

Funding

The Zoological Society of London funded this study. Samrat Mondol was supported by the INSPIRE Faculty Award from Department of Science and Technology, Government of India. The funders had no role in study design, data collection and analysis, decision to publish, or preparation of the manuscript.

Grant Disclosures

The following grant information was disclosed by the authors: Zoological Society of London. Department of Science and Technology, Government of India.

Competing Interests

The authors declare there are no competing interests.

Author Contributions

- Sitendu Goswami conceived and designed the experiments, performed the experiments, analyzed the data, prepared figures and/or tables, authored or reviewed drafts of the paper, and approved the final draft.
- Praveen C. Tyagi and Pradeep K. Malik conceived and designed the experiments, authored or reviewed drafts of the paper, critical evaluations of the work, and approved the final draft.
- Pradeep K. Malik conceived and designed the experiments, authored or reviewed drafts of the paper, critical evaluations of the work, and approved the final draft.
- Shwetank J. Pandit, Riyazahmed F. Kadivar and Malcolm Fitzpatrick performed the experiments, authored or reviewed drafts of the paper, and approved the final draft.
- Samrat Mondol conceived and designed the experiments, prepared figures and/or tables, authored or reviewed drafts of the paper, and approved the final draft.

Animal Ethics

The following information was supplied relating to ethical approvals (i.e., approving body and any reference numbers):

For behavioural data collection, we obtained the appropriate approvals from Gujarat Forest Department (Permit no: WLP/28/A/1316-21/2015-16). All data were collected non-invasively and complies with the regulations of zoo animal welfare standards set by the Central Zoo Authority, Government of India.

Data Availability

The following information was supplied regarding data availability:

Details of the housing areas and conditions for the captive subjects are available in the Study Area section of the article. Related schematic diagrams are available in Fig. 1 and Fig. S1. All details related to the individual subjects, their personality and bold/shy behaviour details are available in Table 1. The ethogram used in this study is available

in Table 2. The compiled behaviour data used for all analyses is available in Data S1. No additional data is required to replicate the results presented in this study.

Supplemental Information

Supplemental information for this article can be found online at http://dx.doi.org/10.7717/ peerj.8425#supplemental-information.

REFERENCES

- **Ainsworth MS, Bowlby J. 1991.** An ethological approach to personality development. *American Psychologist* **46**:333–341 DOI 10.1037/0003-066X.46.4.333.
- Allport FH, Allport GW. 1921. Personality traits: their classification and measurement. *The Journal of Abnormal Psychology and Social Psychology* 16:640 DOI 10.1037/h0069790.
- Altmann J. 1974. Observational study of behaviour: sampling methods. *Behaviour* 49:227–267 DOI 10.1163/156853974X00534.
- Amato KR, Van Belle S, Wilkinson B. 2013. A comparison of scan and focal sampling for the description of wild primate activity, diet and intragroup spatial relationships. *Folia Primatologica* 84:87–101 DOI 10.1159/000348305.
- Banerjee K, Jhala YV, Chauhan KS, Dave CV. 2013. Living with lions: the economics of coexistence in the Gir forests, India. PLOS ONE 8:1–11 DOI 10.1371/journal.pone.0049457.
- Banerjee K, Jhala YV, Pathak B. 2010. Demographic structure and abundance of Asiatic lions *Panthera leo persica* in Girnar Wildlife Sanctuary, Gujarat, India. *Oryx* 44:248–251 DOI 10.1017/S0030605309990949.
- Bateson M, Matheson SM. 2007. Performance on a categorisation task suggests that removal of environmental enrichment induces pessimism in captive European starlings (*Sturnus vulgaris*). *Animal Welfare* 16:33–36.
- **Boissy A, Erhard HW. 2014.** How studying interactions between animal emotions, cognition, and personality can contribute to improve farm animal welfare. In: *Genetics and the behavior of domestic animals*. Cambridge: Elsevier, 81–113 DOI 10.1016/B978-0-12-394586-0.00003-2.
- Boissy A, Manteuffel G, Jensen MB, Moe RO, Spruijt B, Keeling LJ, Winckler C, Forkman B, Dimitrov I, Langbein J, Bakken M, Veissier I, Aubert A. 2007. Assessment of positive emotions in animals to improve their welfare. *Physiology & Behavior* 92:375–397 DOI 10.1016/j.physbeh.2007.02.003.
- Bremner-Harrison S, Prodohl PA, Elwood RW. 2004. Behavioural trait assessment as a release criterion: boldness predicts early death in a reintroduction programme of captive-bred swift fox (*Vulpes velox*). *Animal Conservation* 7:313–320 DOI 10.1017/S1367943004001490.
- Broom D. 1986. Indicators of poor welfare. *British Veterinary Journal* 142:524–526 DOI 10.1016/0007-1935(86)90109-0.

- **Broom DM. 1991.** Animal welfare: concepts and measurement. *Journal of Animal Science* **69**:4167–4175 DOI 10.2527/1991.69104167x.
- Broom DM. 2011. A history of animal welfare science. *Acta Biotheoretica* 59:121–137 DOI 10.1007/s10441-011-9123-3.
- Butterworth A, Mench JA, Wielebnowski N. 2011. Practical strategies to assess (and improve) welfare. *Animal Welfare* 200–214.
- Cannon TH, Heistermann M, Hankison SJ, Hockings KJ, McLennan MR. 2016. Tailored enrichment strategies and stereotypic behavior in captive individually housed macaques (*Macaca spp.*). *Journal of Applied Animal Welfare Science* 19:171–182 DOI 10.1080/10888705.2015.1126786.
- **Carere C, Locurto C. 2011.** Interaction between animal personality and animal cognition. *Current Zoology* **57**:491–498 DOI 10.1093/czoolo/57.4.491.
- Caro TM, Roper R, Young M, Dank GRR. 1979. Inter-observer reliability. *Behaviour* 69:303–315 DOI 10.1163/156853979X00520.
- Carter AJ, Marshall HH, Heinsohn R, Cowlishaw G. 2013. Personality predicts decision making only when information is unreliable. *Animal Behaviour* 86:633–639 DOI 10.1016/j.anbehav.2013.07.009.
- **Casas P. 2019.** funModeling: exploratory data analysis and data preparation tool-box. R package version 1.9.3. *Available at https://CRAN.R-project.org/package=funModeling*.
- **Chadwick C. 2014.** Social behaviour and personality assessment as a tool for improving the management of cheetahs (*Acinonyx jubatus*) in captivity. Doctoral dissertation, University of Salford.
- Chakrabarti S, Jhala YV. 2017. Selfish partners: resource partitioning in male coalitions of Asiatic lions. *Behavioral Ecology* 28:1532–1539 DOI 10.1093/beheco/arx118.
- Clark FE, Melfi VA. 2012. Environmental enrichment for a mixed-species nocturnal mammal exhibit. *Zoo Biology* 31:397–413 DOI 10.1002/zoo.20380.
- Clegg ILK. 2018. Cognitive bias in zoo animals: an optimistic outlook for welfare assessment. *Animals* 8:1–25 DOI 10.3390/ani8070104.
- Coelho CM, De Azevedo CS, Young RJ. 2012. Behavioral responses of maned wolves (*Chrysocyon brachyurus*, *Canidae*) to different categories of environmental enrichment stimuli and their implications for successful reintroduction. *Zoo Biology* 31:453–469 DOI 10.1002/zoo.20410.
- **Cohen J. 1992.** A power primer. *Psychological Bulletin* **112**:155–159 DOI 10.1037/0033-2909.112.1.155.
- **Cole EF, Quinn JL. 2014.** Shy birds play it safe: personality in captivity predicts risk responsiveness during reproduction in the wild. *Biology Letters* **10**:1–5 DOI 10.1098/rsbl.2014.0178.
- **Cooper JJ, Nicol CJ. 1996.** Stereotypic behaviour in wild caught and laboratory bred bank voles (Clethrionymus glareolus). *Animal Welfare* **5**:245–257.
- Corsetti S, Borruso S, Di Traglia M, Lai O, Alfieri L, Villavecchia A, Cariola G, Spaziani A, Natoli E. 2018. Bold personality makes domestic dogs entering a shelter less vulnerable to diseases. *PLOS ONE* 13(3):e0193794 DOI 10.1371/journal.pone.0193794.

- **Dawkins MS. 1990.** From an animal's point of view: motivation, fitness, and animal welfare. *Behavioral and Brain Sciences* **13**:1–9 DOI 10.1017/S0140525X00077104.
- Dawkins MS. 2004. Using behaviour to assess animal welfare. *Animal Welfare* 13:3–7 DOI 10.1177/1091581812471490.
- **Engel GL. 1980.** The clinical application of the biopsychosocial model. *American Journal of Psychiatry* **137**:535–544 DOI 10.1176/ajp.137.5.535.
- Fox RA, Millam JR. 2014. Personality traits of pair members predict pair compatibility and reproductive success in a socially monogamous parrot breeding in captivity. *Zoo Biology* 33:166–172 DOI 10.1002/zoo.21121.
- Franks B, Higgins ET, Champagne FA. 2014. A theoretically based model of rat personality with implications for welfare. *PLOS ONE* 9(4):e95135 DOI 10.1371/journal.pone.0095135.
- **Fraser D. 1999.** Animal ethics and animal welfare science: bridging the two cultures. *Applied Animal Behaviour Science* **65**:171–189 DOI 10.1016/S0168-1591(99)00090-8.
- **Fraser D. 2009.** Animal behaviour, animal welfare and the scientific study of affect. *Applied Animal Behaviour Science* **118**:108–117 DOI 10.1016/j.applanim.2009.02.020.
- **Fraser D, Duncan IJ. 1998.** Pleasures, pains and animal welfare: toward a natural history of affect. *Animal Welfare* **7**:383–396.
- **Frost AJ, Winrow-giffen AA, Ashley PJ, Sneddon LU. 2007.** Plasticity in animal personality traits: does prior experience alter the degree of boldness? *Proceedings of the Royal Society: Biological Sciences* **274**:333–339 DOI 10.1098/rspb.2006.3751.
- **Funder DC. 1995.** On the accuracy of personality judgment: a realistic approach. *Psychological Review* **102**:652–670 DOI 10.1037/0033-295X.102.4.652.
- Funder DC, Colvin CR. 1988. Friends and strangers: acquaintanceship, agreement, and the accuracy of personality judgment. *Journal of Personality and Social Psychology* 55:149–158 DOI 10.1037//0022-3514.55.1.149.
- Gartner MC, Powell DM. 2011. Personality assessment in snow leopards (*Uncia uncia*). *Zoo Biology* 29:1–15 DOI 10.1002/zoo.20385.
- Gartner MC, Powell DM, Weiss A. 2014. Personality structure in the domestic cat (*Felis silvestris catus*), Scottish wildcat (*Felis silvestris grampia*), clouded leopard (*Neofelis nebulosa*), snow leopard (*Uncia uncia*). *Journal of Comparative Psychology* 128:414–426 DOI 10.1037/a0037104.
- Gartner MC, Powell DM, Weiss A. 2016. Comparison of subjective well-being and personality assessments in the clouded leopard (*Neofelis nebulosa*), snow leopard (*Panthera uncia*), and African lion (*Panthera leo*). Journal of Applied Animal Welfare Science 19:294–302 DOI 10.1080/10888705.2016.1141057.
- Gilby IC, Pokempner AA, Wrangham RW. 2010. A direct comparison of scan and focal sampling methods for measuring wild chimpanzee feeding behaviour. *Folia Primatologica* 81:254–264 DOI 10.1159/000322354.
- **Gliem JA, Gliem RR. 2003.** Calculating, interpreting, and reporting Cronbach's alpha reliability coefficient for Likert-type scales. In: *Midwest research-to-practice conference in adult, continuing, and community education.*

- **Goold C, Newberry RC. 2017.** Modelling personality, plasticity and predictability in shelter dogs. *Royal Society Open Science* **4**:170618–170618 DOI 10.1101/145367.
- **Gosling SD, John OP. 1999.** Personality dimensions in nonhuman animals: a cross-species review. *Current Directions in Psychological Science* **8**:69–75 DOI 10.1111/1467-8721.00017.
- **Gosling SD, Vazire S. 2002.** Are we barking up the right tree? Evaluating a comparative approach to personality. *Journal of Research in Personality* **36**:607–614 DOI 10.1016/S0092-6566(02)00511-1.
- Griffin AS, Guillette LM, Healy SD. 2015. Cognition and personality: an analysis of an emerging field. *Trends in Ecology and Evolution* **30**:207–214 DOI 10.1016/j.tree.2015.01.012.
- Harding EJ, Paul ES, Mendl M. 2004. Cognitive bias and affective state. *Nature* 427:312 DOI 10.1038/427312a.
- Haskell M, Wemelsfelder F, Mendl MT, Calvert S, Lawrence AB. 2018. The effect of substrate-enriched and substrate-impoverished housing environments on the diversity of behaviour in pigs. *Behaviour* 133:741–761.
- **Hediger H. 1968.** *The psychology and behaviour of animals in zoos and circuses.* New York: Dover Publications.
- Herrelko ES, Buchanan-Smith HM, Vick S. 2015. Perception of available space during chimpanzee introductions: number of accessible areas is more important than enclosure size. *Zoo Biology* 34:397–405 DOI 10.1002/zoo.21234.
- Highfill L, Hanbury D, Kristiansen R, Kuczaj S, Watson S. 2010. Rating vs. coding in animal personality research. *Zoo Biology* 29:509–516 DOI 10.1002/zoo.20279.
- Higley JD, Hasert MF, Suomi SJ, Linnoila M. 1991. Nonhuman primate model of alcohol abuse: effects of early experience, personality, and stress on alcohol consumption. *Proceedings of the National Academy of Sciences of the United States of America* 88:7261–7265 DOI 10.1073/pnas.88.16.7261.
- Hill SP, Broom DM. 2009. Measuring zoo animal welfare: theory and practice. *Zoo Biology* 28:531–544 DOI 10.1002/zoo.20276.
- Izzo GN, Bashaw MJ, Campbell JB. 2011. Enrichment and individual differences affect welfare indicators in squirrel monkeys (*Saimiri sciureus*). *Journal of Comparative Psychology* 125:347–352 DOI 10.1037/a0024294.
- Japyassú HF, Malange J. 2014. Plasticity, stereotypy, intra-individual variability and personality: handle with care. *Behavioural Processes* 109:40–47 DOI 10.1016/j.beproc.2014.09.016.
- Jhala YV, Chellam R, Qureshi Q, Meena V, Chauhan KS, Dave C, Banerjee K. 2006. Social organization and dispersal of Asiatic lions and ecological monitoring of Gir. Technical Report. Wildlife Institute of India, Dehradun, India.
- Jhala YV, Mukherjee S, Shah N, Chauhan KS, Dave CV, Meena V, Banerjee K. 2009. Home range and habitat preference of female lions (*Panthera leo persica*) in Gir forests, India. *Biodiversity and Conservation* 18:3383–3394 DOI 10.1007/s10531-009-9648-9.

- Joslin P. 1973. *The Asiatic Lion: a study of ecology and behaviour*. University of Edinburgh.
- Kessel AL, Brent L. 1996. Space utilization by captive-born baboons (*Papio sp.*) before and after provision of structural enrichment. *Animal Welfare* 5:37–44.
- Kistler C, Hegglin D, Würbel H, König B. 2010. Structural enrichment and enclosure use in an opportunistic carnivore: the red fox (*Vulpes vulpes*). *Animal Welfare* 19:391–400.
- Konjević D, Bata I, Sindičić M, Njemirovskij V. 2015. Zoochosis as a cause of excessive dental wear in captive Siberian tiger-a case report. *Veterinarska Stanica* **46**:59–63.
- Koolhaas J, Korte S, De Boer S, Van Der Vegt B, Van Reenen C, Hopster H, De Jong I, Ruis M, Blokhuis H. 1999. Coping styles in animals: current status in behavior and stress-physiology. *Neuroscience & Biobehavioral Reviews* 23:925–935 DOI 10.1016/S0149-7634(99)00026-3.
- Korte SM, Olivier B, Koolhaas JM. 2007. A new animal welfare concept based on allostasis. *Physiology & Behavior* 92:422–428 DOI 10.1016/j.physbeh.2006.10.018.
- Kroshko J, Clubb R, Harper L, Mellor E, Moehrenschlager A, Mason G. 2016. Stereotypic route tracing in captive Carnivora is predicted by species-typical home range sizes and hunting styles. *Animal Behaviour* 117:197–209 DOI 10.1016/j.anbehav.2016.05.010.
- Lakens D. 2013. Calculating and reporting effect sizes to facilitate cumulative science: a practical primer for t-tests and ANOVAs. *Frontiers in Psychology* 4:1–12 DOI 10.3389/fpsyg.2013.00863.
- Locurto C. 2006. Individual differences and animal personality. *Comparative Cognition & Behavior Reviews* 2:67–78 DOI 10.3819/ccbr.2008.20004.
- **Loehlin JC. 1992.** *Genes and environment in personality development.* New York: Sage Publications, Inc.
- Mallapur A, Qureshi Q, Chellam R. 2002. Enclosure design and space utilization by Indian leopards (Panthera *pardus*) in four zoos in southern India. *Animal Welfare* 5:111–124 DOI 10.1207/S15327604JAWS0502_02.
- Martin P, Bateson PPG. 1993. *Measuring behaviour: an introductory guide*. Cambridge: Cambridge University Press.
- Martin-Wintle MS, Shepherdson D, Zhang G, Huang Y, Luo B, Swaisgood RR.
 2017. Do opposites attract? Effects of personality matching in breeding pairs of captive giant pandas on reproductive success. *Biological Conservation* 207:27–37 DOI 10.1016/j.biocon.2017.01.010.
- Mason GJ, Latham NR. 2004. Can't stop, won't stop: is stereotypy a reliable animal welfare indicator? *Animal Welfare* 13:57–69 DOI 10.2307/4493573.
- Mason G, Mendl M. 2007. Why is there no simple way of measuring animal welfare? *Animal Welfare* 2:301–319.
- Mason G, Rushen J. 2006. Stereotypic behaviour in captive animals: fundamentals and implications for welfare and beyond.

- McMahon CR, Harcourt R, Bateson P, Hindell MA. 2013. Animal welfare and conservation, the debate we must have: a response to Draper and Bekoff (2012). *Biological Conservation* 158:424 DOI 10.1016/j.biocon.2012.10.027.
- Meehan CL, Mench JA. 2002. Environmental enrichment affects the fear and exploratory responses to novelty of young Amazon parrots. *Applied Animal Behaviour Science* 79:75–88 DOI 10.1016/S0168-1591(02)00118-1.
- Meehan CL, Mench JA. 2007. The challenge of challenge: can problem solving opportunities enhance animal welfare? *Applied Animal Behaviour Science* 102:246–261 DOI 10.1016/j.applanim.2006.05.031.
- **Meena V. 2008.** *Reproductive strategy and behaviour of male Asiatic lions.* Dehradun: Forest Research Institute.
- Meena V. 2009. Variation in social organisation of lions with particular reference to the Asiatic Lions *Panthera leo persica* (Carnivora: Felidae) of the Gir forest, India. *Africa* 1:158–165.
- Melotti L, Oostindjer M, Bolhuis JE, Held S, Mendl M. 2011. Coping personality type and environmental enrichment affect aggression at weaning in pigs. *Applied Animal Behaviour Science* 133:144–153 DOI 10.1016/j.applanim.2011.05.018.
- Mendl M, Burman OHP, Parker RMA, Paul ES. 2009. Cognitive bias as an indicator of animal emotion and welfare: emerging evidence and underlying mechanisms. *Applied Animal Behaviour Science* 118:161–181 DOI 10.1016/j.applanim.2009.02.023.
- Miller LJ, Pisacane CB, Vicino GA. 2016. Relationship between behavioural diversity and faecal glucocorticoid metabolites: a case study with cheetahs (*Acinonyx jubatus*). *Animal Welfare* 25:325–329 DOI 10.7120/09627286.25.3.325.
- **Mills D. 1998.** Personality and individual differences in the horse, their significance, use and measurement. *Equine Veterinary Journal* **30**:10–13.
- Moneta GB, Spada MM. 2009. Coping as a mediator of the relationships between trait intrinsic and extrinsic motivation and approaches to studying during academic exam preparation. *Personality and Individual Differences* **46**:664–669 DOI 10.1016/j.paid.2009.01.012.
- Moorhouse TP, Dahlsjö CAL, Baker SE, Cruze NCD. 2015. The customer isn't always right—conservation and animal welfare implications of the increasing demand for wildlife tourism. *PLOS ONE* **10**:10 DOI 10.1371/journal.pone.0138939.
- **Morton FB, Lee PC, Buchanan-Smith HM. 2013.** Taking personality selection bias seriously in animal cognition research: a case study in capuchin monkeys (*Sapajus apella*). *Animal Cognition* **16**:677–684 DOI 10.1007/s10071-013-0603-5.
- Muehlmann AM, Lewis MH. 2012. Abnormal repetitive behaviours: shared phenomenology and pathophysiology. *Journal of Intellectual Disability Research* 56:427–440 DOI 10.1111/j.1365-2788.2011.01519.
- Murphy LB. 1977. Responses of domestic fowl to novel food and objects. *Applied Animal Ethology* 3:335–349 DOI 10.1016/0304-3762(77)90058-X.
- Neal Webb SJ, Hau J, Schapiro SJ. 2018. Captive chimpanzee (*Pan troglodytes*) behavior as a function of space per animal and enclosure type. *American Journal of Primatology* 80(1):e22947 DOI 10.1002/ajp.22947.

- Owen MA, Swaisgood RR, Blumstein DT. 2017. Contextual influences on animal decision-making: significance for behavior-based wildlife conservation and management. *Integrative Zoology* 12:32–48 DOI 10.1111/1749-4877.12235.
- Panksepp J. 2011. The basic emotional circuits of mammalian brains: do animals have affective lives? *Neuroscience and Biobehavioral Reviews* 35:1791–1804 DOI 10.1016/j.neubiorev.2011.08.003.
- Pant SC. 2015. 14th Lion population estimation report-2015.
- Pastorino GQ, Soares NRP, Mazzola S, Preziosi R. 2016. Personality assessment and feline—keepers' relationship in lions (*Panthera leo*). *International Journal of Health Animal Science & Food Safety* III:1–2.
- Pastorino GQ, Viau A, Curone G, Pearce-kelly P, Faustini M, Vigo D, Mazzola SM, Preziosi R. 2017. Role of personality in behavioral responses to new environments in captive Asiatic lions (*Panthera leo persica*). Veterinary Medicine International DOI 10.1155/2017/6585380.
- Plowman AB. 2003. A note on a modification of the spread of participation index allowing for unequal zones. *Applied Animal Behaviour Science* 83:331–336 DOI 10.1016/S0168-1591(03)00142-4.
- **Powell D. 1995.** Preliminary evaluation of environmental enrichment techniques for African lions (*Panthera leo*). *Animal Welfare* **4**:361–370.
- Powell D, Svoke JT. 2008. Novel environmental enrichment may provide a tool for rapid assessment of animal personality: a case study with giant pandas (Ailuropoda melanoleuca). *Journal of Applied Animal Welfare Science* 11:301–318 DOI 10.1080/10888700802329673.
- **Rabin LA. 2003.** Maintaining behavioural diversity in captivity for conservation: natural behaviour management. *Animal Welfare* **12**:85–94.
- **Razal CB, Pisacane CB, Miller LJ. 2016.** Multifaceted approach to personality assessment in cheetahs (*Acinonyx jubatus*). *Animal Behaviour* **3**:22–31 DOI 10.12966/abc.03.01.2016.
- Reading RP, Miller B, Shepherdson D. 2013. The value of enrichment to reintroduction success. *Zoo Biology* 32:332–341 DOI 10.1002/zoo.21054.
- **Rose P, Robert R. 2013.** Evaluating the activity patterns and enclosure usage of a littlestudied zoo species, the sitatunga (*Tragelaphus spekii*). *Journal of Zoo and Aquarium Research* 1:14–19.
- Ross SR, Shender MA. 2016. Daily travel distances of zoo-housed chimpanzees and gorillas: implications for welfare assessments and space requirements. *Primates* 57:395–401 DOI 10.1007/s10329-016-0530-6.
- **RStudio. 2015.** RStudio: integrated development environment for R. Boston: RStudio Inc.
- Schoenecker B, Heller KE, Freimanis T. 2000. Development of stereotypies and polydipsia in wild caught bank voles (Clethrionomys glareolus) and their laboratory-bred offspring. Is polydipsia a symptom of diabetes mellitus? *Applied Animal Behaviour Science* 68:349–357 DOI 10.1016/S0168-1591(00)00108-8.

Schreck CB. 2010. Stress and fish reproduction: the roles of allostasis and hormesis. *General and Comparative Endocrinology* 165:549–556 DOI 10.1016/j.ygcen.2009.07.004.

- Sheperdson D, Carlstead K, Wielebnowski N. 2004. Cross-institutional assessment of stress response in zoo animals using longitudinal monitoring of faecal corticoids and behaviour. *Animal Welfare* 13:105–113.
- Sih A, Bell A, Johnson JCC. 2004. Behavioral syndromes: an ecological and evolutionary overview. *Trends in Ecology & Evolution* 19:372–378 DOI 10.1016/j.tree.2004.04.009.
- **Skrzypczak N. 2016.** Personality traits in the Atlantic spotted dolphin (Stenella frontalis): syndromes and predictors of neophilia. ProQuest dissertations and theses, 55.
- Sneddon LU, Braithwaite VA, Gentle MJ. 2003. Animal studies repository novel object test: examining nociception and fear in the rainbow trout. *The Journal of Pain* 4:431–440 DOI 10.1067/S1526-5900(03)00717-X.
- Spiezio C, Valsecchi V, Sandri C, Regaiolli B. 2018. Investigating individual and social behaviour of the Northern bald ibis (*Geronticus eremita*): behavioural variety and welfare. *PeerJ* 6:e5436 DOI 10.7717/peerj.5436.
- **Spinu V, Grolemund G, Wickham H. 2018.** lubridate: make dealing with dates a little easier. R package version 1.7.4. *Available at http://www.jstatsoft.org/v40/i03/*.
- **Spruijt BM, Bos R Van den, Pijlman FT. 2001.** A concept of welfare based on reward evaluating mechanisms in the brain: anticipatory behaviour as an indicator for the state of reward systems. *Applied Animal Behaviour Science* **72**:145–171 DOI 10.1016/S0168-1591(00)00204-5.
- **Srivastav A. 2014.** International Studbook of Asiatic lion (*Panthera leo persica*). WII. Dehradun.
- Stamps J, Groothuis TGG. 2010. The development of animal personality: relevance, concepts and perspectives. *Biological Reviews* 85:301–325 DOI 10.1111/j.1469-185X.2009.00103.x.
- Stanton LA, Sullivan MS, Fazio JM. 2015. A standardized ethogram for the Felidae: a tool for behavioral researchers. *Applied Animal Behaviour Science* 173:3–16 DOI 10.1016/j.applanim.2015.04.001.
- Swaisgood RR, Shepherdson DJ. 2005. Scientific approaches to enrichment and stereotypies in zoo Animals: what's been done and where should we go next? *Zoo Biology* **518**:499–518 DOI 10.1002/zoo.
- Szokalski MS, Litchfield CA, Foster WK. 2013. What can zookeepers tell us about interacting with big cats in captivity? *Zoo Biology* 32:142–151 DOI 10.1002/zoo.21040.
- Tan HM, Ong SM, Langat G, Bahaman AR, Sharma RSK, Sumita S. 2013. The influence of enclosure design on diurnal activity and stereotypic behaviour in captive Malayan Sun bears (*Helarctos malayanus*). *Research in Veterinary Science* 94:228–239 DOI 10.1016/j.rvsc.2012.09.024.
- Traylor-Holzer K, Fritz P. 1985. Utilization of space by adult and juvenile groups of captive chimpanzees (*Pan troglodytes*). Zoo Biology 4:115–127 DOI 10.1002/zoo.1430040205.
- Van der Harst JE, Spruijt BM. 2007. Tools to measure and improve animal welfare: reward-related behaviour. *Animal Welfare* 16:67–73.

- Volpato GL, Giaquinto PC, De Castilho MF, Barreto RE, De Freitas EG. 2009. Animal welfare: from concepts to reality. *Oecologia Australis* 13:05–15 DOI 10.4257/oeco.2009.1301.01.
- Watanabe S. 2007. How animal psychology contributes to animal welfare. *Applied Animal Behaviour Science* 106:193–202 DOI 10.1016/j.applanim.2007.01.003.
- Watters JV. 2009. Toward a predictive theory for environmental enrichment. *Zoo Biology* 28:609–622 DOI 10.1002/zoo.20284.
- Watters JV, Margulis SW, Atsalis S. 2009. Behavioral monitoring in zoos and aquariums: a tool for guiding husbandry and directing research. *Zoo Biology* 28:35–48 DOI 10.1002/zoo.20207.
- Watters JV, Powell DM. 2012. Measuring animal personality for use in population management in zoos: suggested methods and rationale. *Zoo Biology* 31:1–12 DOI 10.1002/zoo.20379.
- Wemelsfelder F. 1997. The scientific validity of subjective concepts in models of animal welfare. *Applied Animal Behaviour Science* 53:75–88.
- Wemelsfelder F, Haskell M, Mendl MT, Calvert S, Lawrence AB. 2000. Diversity of behaviour during novel object tests is reduced in pigs housed in substrateimpoverished conditions. *Animal Behaviour* **60(3)**:385–394 DOI 10.1006/anbe.2000.1466.
- Whitham J, Miller L. 2016. Using technology to monitor and improve zoo animal welfare. *Animal Welfare* 25:395–409 DOI 10.7120/09627286.25.4.395.
- Whitham JC, Wielebnowski N. 2013. New directions for zoo animal welfare science. *Applied Animal Behaviour Science* 147:247–260 DOI 10.1016/j.applanim.2013.02.004.
- Wickham H. 2016. ggplot2. Wiley Interdisciplinary Reviews: Computational Statistics 3:180–185.
- Wickham H. 2017. Tidyverse: easily install and load 'tidyverse' packages. R package version 1. *Available at https://CRAN.R-project.org/package=tidyverse*.
- Wilson DS, Clark AB, Coleman K, Dearstyne T. 1994. Shyness and boldness in humans and other animals. *Trends in Ecology and Evolution* 9:442–446 DOI 10.1016/0169-5347(94)90134-1.
- Wilson DS, Coleman K, Clark AB, Biederman L. 1993. Shy-bold continuum in pumpkinseed sunfish (Lepomis gibbosus): an ecological study of a psychological trait. *Journal of Comparative Psychology* 107:250–260 DOI 10.1037/0735-7036.107.3.250.
- Wilson M, Kelling A, Poline L, Bloomsmith M, Maple T. 2003. Post-occupancy evaluation of zoo Atlanta's Giant Panda Conservation Center: staff and visitor reactions. *Zoo Biology* 22(4):365–382 DOI 10.1002/zoo.10102.