PeerJ

The host range of *Aphis gossypii* is dependent on aphid genetic background and feeding experience

Lin Ma, Meng-Yue Li, Chun-Yan Chang, Fang-Fang Chen, Yang Hu and Xiang-Dong Liu

Department of Entomology, Nanjing Agricultural University, Nanjing, China

ABSTRACT

Background. A polyphagous insect herbivore has a wide range of host plants. However, it has been found that many polyphagous herbivores commonly exhibit a strong preference for a subset of species in their broad host range, and various host biotypes exist in herbivore populations. Nutrition and secondary metabolites in plants affect herbivore preference and performance, but it is still not clear which factors determine the host range and host preference of polyphagous herbivores.

Method. Cotton-melon aphids, *Aphis gossypii* Glover, collected from cotton and cucumber crops, were used in this study. The genetic backgrounds of these aphids were detected using microsatellite PCR and six genotypes were evaluated. Performance of these six aphid genotypes on excised leaves and plants of cotton and cucumber seedlings were examined through a reciprocal transplant experiment. In order to detect whether the feeding experience on artificial diet would alter aphid host range, the six genotypes of aphids fed on artificial diet for seven days were transferred onto cotton and cucumber leaves, and then their population growth on these two host plants was surveyed.

Results. Aphids from cotton and cucumber plants could not colonize the excised leaves and intact plants of cucumber and cotton seedlings, respectively. All six genotypes of aphids collected from cotton and cucumber plants could survive and produce offspring on artificial diet, which lacked plant secondary metabolites. The feeding experience on the artificial diet did not alter the ability of all six genotypes to use their native host plants. However, after feeding on this artificial diet for seven days, two aphid genotypes from cotton and one from cucumber acquired the ability to use both of the excised leaves from cucumber and cotton plants. The two aphid genotypes from cotton conditioned by the feeding experience on artificial diet and then reared on excised cucumber leaves for >12 generations still maintained the ability to use intact cotton plants but did not establish a population on cucumber plants. However, one cucumber genotype conditioned by artificial diet and then reared on excised cotton plants but did not establish a population on cucumber plants. However, one cucumber genotype conditioned by artificial diet and then reared on excised cotton plants but did not establish a population on cucumber plants. However, one cucumber genotype conditioned by artificial diet and then reared on excised cotton leaves could use both the intact cotton and cucumber plants, showing that the expansion of host range was mediated by feeding experience.

Conclusion. Feeding experience on artificial diet induced the expansion of host range of the cucurbit-specialized *A. gossypii*, and this expansion was genotype-specific. We speculated that feeding on a constant set of host plants in the life cycle of aphids may contribute to the formation of host specialization.

Submitted 13 September 2018 Accepted 27 August 2019 Published 27 September 2019

Corresponding author Xiang-Dong Liu, liuxd@njau.edu.cn

Academic editor Michael Singer

Additional Information and Declarations can be found on page 14

DOI 10.7717/peerj.7774

Copyright 2019 Ma et al.

Distributed under Creative Commons CC-BY 4.0

OPEN ACCESS

Subjects Ecology, Entomology

Keywords Cotton-melon aphid, Feeding experience, Genotype, Host range expansion, Artificial diet, Host specialization

INTRODUCTION

Most insect herbivores have specialized diets (Jaenike, 1990; Via, 1991; Caballero, Ramirez & Niemeyer, 2001; Stone et al., 2009). Even polyphagous species show some degree of dietary specialization, and they often perform better on some host plants than on others. Particular insect herbivore populations may perform better on their natal hosts than on non-natal or novel hosts (Jaenike, 1990). The formation of host biotypes and the potential flexibility of dietary specialization within polyphagous species is not well understood. For example, host specialization in the polyphagous aphids, Acyrthosiphon pisum and Rhopalosiphum maidis, could not be modified by feeding experience on a novel host (Via, 1991; Caballero, Ramirez & Niemeyer, 2001). However, host specialization in other insect herbivore species was alterable (Singer, Thomas & Parmesan, 1993; Messina, Mendenhall & Jones, 2009; Wu et al., 2013). The introduction of a novel plant into a region led to a change in host availability for Euphydryas editha butterflies, and even resulted in a local population's refusal to accept their ancestral hosts (Singer, Thomas & Parmesan, 1993). The seed beetles, Callosobruchus maculatus (F.), performed worse when they were fed on lentil than on mung bean, but after ten generations on lentil, their survival rate increased up to 88% which was similar to the value (97%) on mung bean, and consequently a self-sustaining population on lentil resulted (Messina, Mendenhall & Jones, 2009). These results illustrate that the diet of insect herbivores can change in response to resource availability (Cates, 1980).

The cotton-melon aphid, Aphis gossypii Glover, has a wide host range, perhaps 900 species belonging to 116 plant families, such as Cucurbitaceae, Malvaceae, Solanaceae, Rutaceae, and Asteraceae (Ebert & Cartwright, 1997; Blackman & Eastop, 2000). However, many studies illustrate that A. gossypii populations have formed obvious host races, which use only a subset of host plant species in their recorded host range (Kring, 1959; Guldemond, Tigges & De Vrijer, 1994; Liu, Zhai & Zhang, 2002; Liu, Zhai & Zhang, 2008; Liu et al., 2004). Numerous cases of host race, biotype, and host-specialized strains in A. gossypii populations have been found all over the world. In Europe, the aphid A. gossypii from chrysanthemum could not colonize cucumber and vice-versa, cucumber aphids did not use chrysanthemum (Guldemond, Tigges & De Vrijer, 1994). Five host races (cucurbits, cotton, eggplant, potato, and chili- or sweet-pepper races) were identified in A. gossypii populations collected from five plant families in five large geographical regions (Carletto et al., 2009). In China, A. gossypii populations on cotton could not colonize cucumber seedlings, and the populations collected from cucumber could not colonize cotton seedlings either (Liu, Zhai & Zhang, 2008; Wang et al., 2016). The populations on cucumber could not use chrysanthemum, but these on cotton could use this plant (Liu, Xu & Lei, 2017). These results indicate that A. gossypii populations have differentiated into at least two host biotypes: cotton- and cucurbit-specialized aphids.

Moreover, recent experimental data show that host specialization in *A. gossypii* populations is conditional. The host range expansion of host-specialized *A. gossypii* has been found under some specific conditions (*Liu, Zhai & Zhang, 2008; Wu et al., 2013; Xu, Ma & Liu, 2014; Liu, Xu & Lei, 2017; Hu et al., 2017*). Feeding experience on cowpea for one generation or on hibiscus plants for three generations extended the host range of the cucurbit-specialized biotype, and this biotype gained the ability to use both the cotton and cucumber seedlings (*Liu, Zhai & Zhang, 2008; Wu et al., 2013*). When the cotton-specialized biotype was reared for five or more generations on zucchini plants, it acquired the ability to use cucumber seedlings, but consequently lost the ability to use cotton at the infructescence stage acted as a refuge for the cotton- and cucumber-specialized aphid biotypes, respectively, when these aphids encountered a food deficiency (*Liu, Xu & Lei, 2017*). These previous studies illustrate that the host range of aphid populations varies with the population's feeding experience, and the host specialization of aphids to a specific host plant can change over a small number of generations.

Feeding experience, or host shifts, give aphids an opportunity to ingest some novel substances from new plants. Nutritional quality and secondary metabolites in plants affect the food quality of host plants for insect herbivores (*Felton et al., 1989; Felton, 1996; Couture et al., 2016*). Only the populations or species of insects adapted to the nutrients and the secondary metabolites of plants can survive and colonize the plant. That feeding experience on specific host plants shifted the host specialization of *A. gossypii* suggests that substances in host plants might determine the host range of aphids. How feeding experience over a small number of generations can maintain or change the host range of aphids is not clear.

On the other hand, genetic backgrounds of aphids may affect their host range. It has been found that the genetic structure of insect populations changed in association with the use of novel host plants (*Singer, Thomas & Parmesan, 1993*). High genetic differentiation between host races was found in the pea aphid (*Jaquiéry et al., 2012*). The main genotypes of *A. gossypii* on cotton and cucurbit plants were also different (*Carletto et al., 2009; Wang et al., 2016; Liu, Xu & Lei, 2017*).

In this study, we propose the hypothesis that the host range of the cotton-melon aphid is determined by aphid genetic background and feeding experience. Due to the coexistence of nutrition and defensive contents in plants, it is difficult to distinguish the roles of nutrition and secondary metabolites in aphid feeding experience. Therefore, experiments using artificial diets can reveal how feeding experience alters insect host range, because the contents in artificial diet are wholly controllable. In this study, we firstly confirmed that three aphid genotypes in *A. gossypii* populations collected from cotton did not establish populations on intact plants or excised leaves of cucumber, and the other three genotypes collected from cucumber did not establish populations on intact plants or excised leaves of cotton. Secondly we examined the performance of these six aphid genotypes on artificial diet without plant secondary metabolites, and found that all of them could complete their life cycles. And then, these six aphid genotypes reared on artificial diet were transferred onto cotton and cucumber excised leaves to examine their ability to use leaves of both plant species. Finally, the genotypes that established populations on both the cotton and

Genotype	Host plant	Sampling date	Sampling location	Microsatellite loci				
				Ago-24	Ago-53	Ago-59	Ago-66	Ago-89
CO-1	Cotton	Jul 2001	Nanjing	114 114	118 118	161 161	147 167	151 151
CO-2	Cotton	Aug 2014	Huangshan	114 153	118 160	167 182	147 167	151 163
CO-3	Cotton	Jul 2014	Nanjing	153 163	118 160	161 167	147 167	151 163
CU-1	Cucumber	Jul 2001	Nanjing	153 153	118 118	182 200	147 167	151 163
CU-2	Cucumber	Aug 2014	Nanjing	153 217	118 118	182 200	147 167	151 163
CU-3	Cucumber	Aug 2014	Anyang	114 153	118 118	161 161	147 147	151 151

 Table 1
 Collection information and genotypes of the cotton-melon aphids used in this study.

cucumber leaves via feeding experience on artificial diet were transferred back onto the cotton and cucumber seedlings to examine the change in host range. The study addresses the role of feeding experience on artificial diet in determining aphid host range, and provides a better understanding of the formation of aphid host specialization.

MATERIALS AND METHODS

Aphids and genotyping

The cotton-melon aphids, A. gossypii, used in this study were originally collected from cotton and cucumber fields in Nanjing, Huangshan, and Anyang, China. The collection sites for each aphid sample were at least 100 m apart to reduce the risk of sampling offspring from the same clone. The genotype of each aphid was examined by five microsatellite loci (Vanlerberghe-Masutti, Chavigny & Fuller, 1999). The six aphid genotypes used in this study were genetically distant (Table 1). Three were collected from cotton (CO-1, CO-2, CO-3), and three from cucumber (CU-1, CU-2, CU-3) (Table 1). These six aphid genotypes were reared under conditions of 27 °C, L:D = 14 h:10 h and RH = 75% using their original host plant seedlings of cotton (Sumian 4) and cucumber (Lufeng). Host plants were cultured in a greenhouse at 27 °C in the campus of Nanjing Agricultural University, Nanjing, China, from September 2016 to June 2017. Each genotype reproduced parthenogenetically throughout the rearing period. Endosymbionts in all six genotypes of aphids were examined by diagnostic PCR with specific primers based on 16S rRNA gene sequences from Buchnera aphidicola, Regiella insecticola, Hamiltonella defense, Serratia symbiotica, Arsenophonus, Rickettsia, Rickettsiella, Spiroplasma, and X type and the wsp gene from Wolbachia (Zhang et al., 2016). We found that all six aphid genotypes did not host these symbionts except B. aphidicola, an obligate symbiont.

Population establishment of six aphid genotypes on the cotton and cucumber plants

Cotton and cucumber genotypes CO1-3 and CU1-3 were transferred onto cotton and cucumber plants with six leaves and reared at 27 °C and 75% RH in a laboratory growth chamber. Twenty 7-day-old apterous aphids were placed onto each individual plant, and then covered with a plastic chamber. The number of aphids (population size) in a chamber was counted every two days until all the aphids died or the aphid population increased. The death of aphids indicated that the genotype could not establish a population on the tested plant; an increase of population size indicated that the genotype could establish a population. Each aphid genotype had three replicates on both cotton and cucumber plants.

Population establishment of six aphid genotypes on the cotton and cucumber excised leaves

Leaves cut from cotton and cucumber seedlings at the growth stage with 4–9 leaves were used to rear six aphid genotypes at 27 °C and 75% RH. The leaf petiole was wrapped in wet cotton wool to keep it fresh. One leaf was placed into a Petri dish (90 mm diameter, 20 mm height), and then 40 7-day-old apterous aphids were released into the dish. The total number of aphids in a Petri dish was investigated every three days for six time points to determine if the aphid population increased or died on the tested leaf. The leaf in a dish was replaced with a fresh one every three days. The experiment for each genotype reared on excised leaves from the natal and alternative host plants was performed with five and ten replicates, respectively.

Performance of aphids on artificial diet and excised leaves

The liquid artificial diet of aphids was prepared according to the method by *Mittler & Dadd* (1962) and *Auclair* (1967*a*), *Auclair* (1967*b*). The main ingredients of this artificial diet are amino acids, sugar and vitamin B, excluding any secondary metabolites in host plants (Table 2). Life tables of each aphid genotype on the artificial diet were established. During the experiment, 150 μ l artificial diet was placed between two layers of thin Parafilm which was fixed to one end of a glass tube (25 mm in diameter and 30 mm height). Fifteen to twenty apterous adult aphids were transferred onto the Parafilm in the tube, and then the other end of the tube was covered with one layer of Parafilm to prevent escape of aphids (Fig. 1). The next day, all the adults in the tube were removed, and ten newly-born nymphs were maintained as the original cohort for establishing the population documented in the life table. The survival and reproductive period, nymphs were counted and then removed. The artificial diet was replaced every three days. The life tables of six aphid genotypes were performed on the artificial diet with 4 or 5 replications.

The life tables of three genotypes from cotton and three genotypes from cucumber were also performed on the excised cotton and cucumber leaves, respectively. The leaf petiole was wrapped in wet cotton wool to keep leaf fresh, and then the leaf was placed into a Petri dish. Five apterous adult aphids were transferred onto the leaf for producing offspring at night, and then the mother aphids were removed and ten new-born aphids were kept for surveying their survival and reproduction. The survey was performed every two days


Table 2 Ingredient of th		-	
Ingredient	Dosage/mg	Ingredient	Dosage/mg
Cholesterol	5.0	Sucrose	30,000.0
L-Arginine	400.0	KH ₂ PO ₄	500.0
L-Threonine	200.0	$MgCl_2 \cdot 6H_2O$	200.0
L-Leucine	200.0	Biotin (VB ₇)	0.2
L-Tryptophane	120.0	Folic acid	0.5
L-Aspartic acid	600.0	Riboflavin (VB ₂)	2.5
Glycine	100.0	Pyridoxol (VB ₆)	2.5
L-Tyrosine	20.0	Calcium pantothenate (VB ₅)	5.0
γ-aminobutyric acid	20.0	Choline chloride	50.0
L-Histidine	200.0	Thiamine hydrochloride (VB ₁)	2.5
L-Lysine	200.0	Nicotinic acid (VB ₃)	10.0
L-Phenylalanine	120.0	Inose	50.0
L-Asparagine	110.0	P-Aminobenzoic acid	10.0
L-Glutamin	600.0	Ascorbic acid	100.0
L-Serine	100.0	$Ca(H_2PO_4)_2$	1.4
L-Cysteine	50.0	$FeC_6H_5O_7\cdot 5H_2O$	0.4
L-Methionine	120.0	$MgSO_4$	1.4
L-Valine	200.0	$CuCl_2 \cdot 2H_2O$	0.6
L-Isoleucine	150.0	$ZnCl_2$	2.6
L-Glutamic acid	200.0	$Ca(C_3H_5O_3)_2 \cdot 5H_2O$	3.4
L-Alanine	100.0	$NaH_2PO_4 \cdot 2H_2O$	1.0
L-Proline	100.0	NaCl	0.6
L-Cystine	10.0	$MnCl_2 \cdot 4H_2O$	1.0

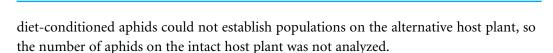
Table 2 Ingredient of the artificial diet in 100 ml H	I ₂ O .
---	-----------------------

following the method used in the artificial diet experiment above. Five replications were performed for each genotype on the cotton and cucumber excised leaves. The intrinsic rate of natural increase (r_m) was used to indicate the performance of aphids on artificial diet or host leaves which was calculated by the formula: $r_m = \ln(R_0)/T$, where $R_0 = \sum l_x m_x$, $T = \sum x l_x m_x / R_0$, l_x is the proportion of individuals in the initial cohort alive at age x days, and m_x is the mean number of progeny produced per mother aphid alive on day x.

Population growth of the artificial diet-conditioned aphids on cotton and cucumber leaves

The population growth of six aphid genotypes conditioned by artificial diet was measured on the excised cotton and cucumber leaves. Forty 7-day-old apterous aphids fed on artificial diet for seven days were transferred onto an excised cotton or cucumber leaf in a Petri dish, and then the number of aphids (population size) was observed every three days until all the aphids died or the aphid population increased. The observation lasted for at least 16 days. The experiments for all six genotypes on cotton and cucumber leaves were replicated 10 times except the genotype CU-1 on cucumber with five replications because of the lower progeny of CU-1 on artificial diet and stable survival rate on cucumber. These artificial





Population establishment on cotton and cucumber plants for these aphids adapted to the alternative host leaves via artificial diet conditioning

We found that two aphid genotypes (CO-2 and CO-3) from cotton and one genotype (CU-3) from cucumber could establish populations on excised leaves of the alternative host plants, cucumber and cotton, respectively, when they fed on artificial diet for seven days. Therefore, we reared these genotypes on their alternative host plant leaves for more than 150 days (>12 generations), and then we transferred them onto an intact cotton and cucumber plant (with 4–6 leaves) to examine whether these novel leaf-conditioned aphids could use both the cotton and cucumber plants. Twenty 7-day conditioned apterous aphids were transferred from the alternative host leaves onto cotton and cucumber plants, and then the population sizes were observed every two days. The observation lasted for 17–49 days according to the rate of population increase. When the number of aphids had grown more than 10-fold on the alternative host plant, the observation ended. Three replications were performed for each genotype and host plant.

Data analysis

The r_m of different aphid genotypes on artificial diet and excised leaves was analyzed using a general linear model and the aphid genotype and food type (excised leaf and artificial diet) were considered as fixed factors. The r_m of each genotype reared on artificial diet and excised leaves was compared using student's t test. Comparisons of the r_m among different genotypes on artificial diet or excised leaves, and population sizes among aphid genotypes

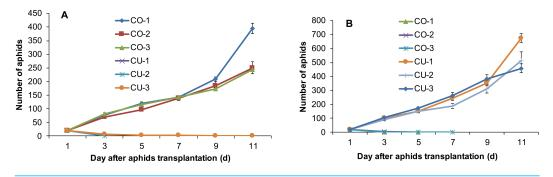


Figure 2 Population sizes of six aphid genotypes. (A) Aphids on cotton plants. (B) Aphids on cucumber plants. Full-size 🖬 DOI: 10.7717/peerj.7774/fig-2

on cotton and cucumber were analyzed using ANOVA followed by Tukey HSD post hoc comparisons. All the statistical analyses were performed using software SPSS 17.

RESULTS

Population establishment of different aphid genotypes on intact plants of cotton and cucumber

The aphids from intact cotton and cucumber plants did not establish populations on the alternative host plant. The three aphid genotypes collected from cotton CO-1, CO-2, and CO-3 established populations on cotton plants, but the three genotypes from cucumber CU-1, CU-2, and CU-3 did not establish populations on cotton (Fig. 2A). The aphid genotypes from cucumber survived 3-11 days on cotton plants (Fig. 2A). Similarly, the three aphid genotypes collected from cucumber CU-1, CU-2, and CU-3 established populations on cucumber plants, but genotypes from cotton CO-1, CO-2, and CO-3 did not establish populations on cucumber plants, and they survived only 3–7 days (Fig. 2B).

Population growth of different aphid genotypes on excised leaves of the alternative host plant

The aphids on cotton and cucumber did not establish populations on the excised leaves from the alternative host plant. The aphid populations of six genotypes increased well on the excised leaves from their natal host plants (Figs. 3A 3B), but the genotypes from cucumber survived 4–10 days on the excised cotton leaves (Fig. 3A), and the genotypes form cotton survived 25–37 days on the excised cucumber leaves (Fig. 3B).

Performance of different aphid genotypes on artificial diet

The artificial diet was not very suitable for the six aphid genotypes, compared to the host leaf. The intrinsic rates of natural increase (r_m) of aphid populations were significantly affected by food type ($F_{1,59} = 2,316.782, P < 0.001$) and aphid genotype ($F_{5,59} = 14.095, P < 0.001$) (Fig. 4). The r_m of all six aphid genotypes on excised leaves from the natal host plant were significantly higher than that on the artificial diet (CO-1: t = 14.141, P < 0.001; CO-2: t = 14.265, P < 0.001; CO-3: t = 16.483, P < 0.001; CU-1: t = 29.805, P < 0.001; CU-2: t = 42.605, P < 0.001; CU-3: t = 17.075, P < 0.001) (Fig. 4). The r_m values on natal

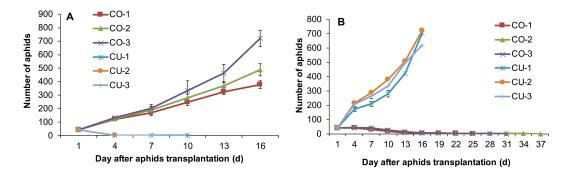


Figure 3 Population sizes of six aphid genotypes on excised leaves. (A) Leaves from cotton. (B) Leaves from cucumber.

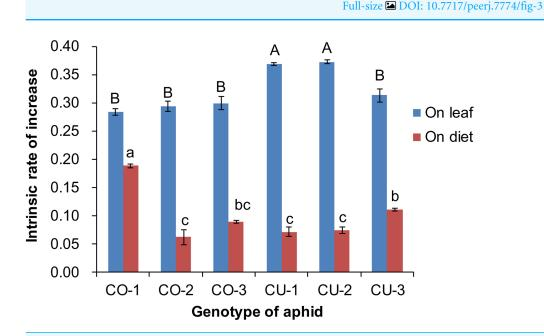


Figure 4 Intrinsic rate of increase (r_m) of six aphid genotypes on artificial diet and native host leaves. Different lowercases and uppercase represent significant difference among aphid genotypes on host leaves and artificial diet, respectively at P < 0.05.

Full-size 🖾 DOI: 10.7717/peerj.7774/fig-4

host leaves were 1.5 to 5.2 times higher than the values on the artificial diet for all six aphid genotypes. The r_m of CO-1 was significantly higher on the artificial diet than that of the other five genotypes, and the r_m of CU-3 was significantly higher than that of CO-2, CU-1, and CU-2 on artificial diet ($F_{5,24} = 42.634$, P < 0.001) (Fig. 4).

Feeding experience on artificial diet affects host range of aphids

Feeding experience on artificial diet altered host plant range of some aphid genotypes. Three aphid genotypes from cotton CO-1, CO-2, and CO-3 still maintained the ability to use their natal host cotton leaf when they were conditioned to the artificial diet for seven days (Fig. 5A). Moreover, two aphid genotypes CO-2 and CO-3 acquired the ability to use cucumber leaf, an alternative host plant (Fig. 5A). The population sizes of CO-2 and

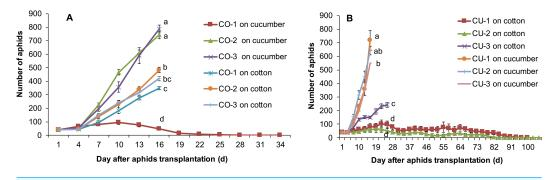


Figure 5 Population growth of artificial diet-conditioned aphids on cotton and cucumber excised leaves. (A) three aphid genotypes from cotton. (B) three genotypes from cucumber. Different lowercase means significant difference in population size after 16 days of aphid transplantation on leaves between genotypes on cotton and cucumber leaves at P < 0.05.

Full-size DOI: 10.7717/peerj.7774/fig-5

CO-3 on excised cucumber leaves were significantly higher than that of CO-1, CO-2 and CO-3 on excised cotton leaves ($F_{5,54} = 181.42$, P < 0.001; Fig. 5A). Although genotype CO-1 conditioned to artificial diet could survive a long time on excised cucumber leaves (34 days), it did not establish a population (Fig. 5A).

Three aphid genotypes from cucumber CU-1, CU-2, and CU-3 established populations on excised cucumber leaves after they fed on artificial diet for seven days (Fig. 5B). Interestingly, one aphid genotype (CU-3) established a population on excised cotton leaves too after feeding experience on artificial diet, and the population size of this genotype on cotton leaves was significantly larger than those of genotypes CU-1 and CU-2 ($F_{5,49} = 126.91$, P < 0.001) (Fig. 5B). Genotypes CU-1 and CU-2 could survive more than 100 days on cotton leaves after feeding experience on artificial diet, but eventually all of them died (Fig. 5B).

Feeding experience on the excised leaf affects aphid host range

Host range expansion of aphids mediated by feeding experience was genotype-dependent. The aphid genotypes CO-2 and CO-3 established populations on the excised leaves of cucumber after feeding experience on artificial diet. However, after they were reared for 12 successive generations on the cucumber leaves, both genotypes still could use cotton plants, but could not use cucumber plants (Fig. 6A). By contrast, the genotype CU-3 fed on excised cotton leaves for 12 generations after experience on artificial diet could use both the cucumber and cotton plants (Fig. 6B), suggesting the expansion of host range. The population growth of these CU-3 on cotton plants was faster in one replicate after 25 days than in the other two, and therefore, the average number of aphids showed a high variance (Fig. 6B).

DISCUSSION

Phytophagous insects, including dietary generalist species, often exhibit host specialization (*Futuyma & Moreno, 1988; Jaenike, 1990; Sword, Joern & Senior, 2005; Stilmant et al., 2008*). However, several factors, including both evolutionary and ecological processes,

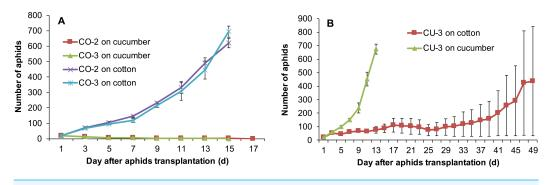


Figure 6 Population growth of three aphid genotypes on cotton and cucumber plants. (A) Two genotypes from cotton. (B) One genotype from cucumber. These three genotypes were reared for 12 generations on the alternative host leaves after conditioning to artificial diet for seven days. Full-size DOI: 10.7717/peerj.7774/fig-6

may induce changes in the host range of insect herbivores, and result in the acquisition or loss of specific host plants in their host range (West-Eberhard, 1989; Gorur, Lomonaco & Mackenzie, 2007). The host specialization of phytophagous insects is not wholly conservative (Nosil, 2002; Gorur, Lomonaco & Mackenzie, 2005; Liu, Zhai & Zhang, 2008). The results of the present study indicate that some aphid genotypes acquired the ability to survive and establish populations on excised leaves of a novel host plant which they did not use, after they underwent a feeding experience on artificial diet, but some genotypes did not acquire this ability. A previous study also found that a specific host plant could lead to a host shift of the host-specialized aphids (*Wu et al., 2013*). Because the experimental plants included both nutrients and secondary metabolites, it was unclear how each of these substances or if both contributed to the host shift of aphids. In this study, we found that the artificial diet lacking in secondary metabolites could alter the host range of a part of genotypes in A. gossypii aphids from cotton and cucumber. This result shows that feeding experience with nutrients alone can contribute to a change in host range of some aphid genotypes. Aphids feeding on different host plants may ingest different nutrients, and each genotype may adapt specifically to this nutrient profile (Via, 1991; Carletto et al., 2009; Alkhedir et al., 2016). Further study is needed to determine which specific nutrients are involved.

Plant resistance to aphids is related to host quality in terms of free amino acids composition, phytohormone content (abscisic acid, jasmonic acid, salicylic acid), and secondary metabolite profiles (*Kant et al., 2004; Schilmiller & Howe, 2005; Chiozza, O'Neal & MacIntosh, 2010; Vos et al., 2013; Agut et al., 2014; Agut et al., 2016*). Nutritional quality and secondary metabolite profiles vary dramatically between the natal and alternative host plants for aphids (*Wang et al., 2015; Wang et al., 2017*). As key nutrients for insects, free amino acids in plants are closely related to insect feeding, development, and reproduction (*Mittler, 1970; Wilkinson & Douglas, 2003*). Within a host plant species, phenotypic variation, sometimes characterized as plant vigor, affects the performance of aphids (*Price, 1991; White, 2009*); variation in plant vigor would result from variation in nutrients and secondary metabolites. In previous studies, we found that the cucurbit-specialized *A*.

gossypii aphids could not survive on vigorous cotton plants, but they could colonize the old cotton plants by feeding on their old leaves. In contrast, the cotton-specialized aphids preferentially chose the vigorous seedlings of cotton and fed on the new leaves (Xu, Ma & Liu, 2014; Liu, Xu & Lei, 2017). In this study, the results indicate that the excised leaves and intact plants have different effects on performance of aphids. Other studies point to some of the specific differences between excised leaves and intact plants. The excised leaves of corn seedlings produced more jasmonic acid- and volicitin-induced sesquiterpene volatile than intact plants (Schmelz, Alborn & Tumlinson, 2001). Leaf excision stimulated increased ethylene production in rice leaves (*Tsai, Hung & Kao, 1996*). The amino acid content in the excised turnip leaves was higher than that in the intact leaves (*Thomas, Sorensen & Painter*, 1966). Plant secondary metabolites and nutrients have a strong impact on consumption and growth in dietary generalist herbivores, such as the cabbage looper Trichoplusia ni (Kaplan, McArt & Thaler, 2014). Excised leaves and old plants might have reduced defensive traits and improved nutrients to aphids compared to vigorously growing tissues, so aphids from other hosts might survive on them. For example, survival of spotted aphids was higher on excised than intact leaves of alfalfa (Thompson, Stewart & Morris, 1966). However, in this study, we also found that an artificial diet lacking secondary metabolites not only changed performance of aphids, but also induced host range expansion of these aphids. The result indicates that just host nutrients and not the secondary metabolites which aphids ingest from food can affect aphid host range. We speculated that the cucurbit-specialized and cotton-specialized biotypes in A. gossypii populations might result from different nutrient profiles, such as amino acids, in cotton and cucumber plants. Better understanding of the relationships between plant nutrients and the host range of herbivorous insects will inform the physiological mechanism by which feeding experience alters host range shifts in A. gossypii.

In this study, we also found that the effect of feeding experience on aphid host range was dependent on aphid genotypes. Feeding experience induced the expansion of host range in some aphid genotypes but not all. Aphids with different genetic backgrounds may have different requirements for nutrition, and consequently live on different host plants. Therefore, the nutrients which can induce changes in host range for different genotypes may be different. It has been found that feeding experience of two clones of the pea aphid, Acyrthosiphon pisum, on alfalfa or red clover did not alter aphid's specialization to the natal host plant (Via, 1991), and some genotypes of Rhopalosiphum maidis could withstand wheat stressing conditions, but the conditioning on wheat did not decrease the capacity to use their native host Johnson grass (Caballero, Ramirez & Niemeyer, 2001). Genetic differentiations may contribute to host shifts of insects. The rapid adaptation of seed beetle Callosobruchus maculatus to a poor host was mediated by genetic variation at multiple genetic loci, and the contribution of genetic drift was small (Gompert & Messina, 2016). Genetic trade-offs associated with host use have been found in phytophagous insects (Hawthorne & Via, 2001; Gompert & Messina, 2016). Genetic structures of A. gossypii populations on cotton and cucumber plants were different (Liu, Xu & Lei, 2017). Feeding on a constant set of host plants in the life cycle of aphids may result in the genetic differentiation among different host strains, causing the formation of host specialization and evolution of host

plant use. Therefore, using genomics techniques will clarify the molecular mechanisms of evolutionary adaptation of insect herbivores to their host plants.

Epigenetic effects and microbial symbionts cannot be ignored in changes of aphid host range (Kim, Thairu & Hansen, 2016). DNA methylation is a general epigenetic mechanism for organisms to adapt to environmental changes. For example, two biotypes of the Russian wheat aphid, Diuraphis noxia, using different host plants showed different methylation levels (Gong et al., 2012). The high variance in the population size of CU3 conditioned by artificial diet and the alternative host plant appeared on cotton plants, and only some aphid genotypes, but not all, could change their host range via the feeding experience on artificial diet. These results imply that there may be epigenetic effects of aphid host range mediated by feeding experience. On the other hand, insect symbionts may be hidden players in insect-plant interactions (Frago, Dicke & Godfray, 2012). Host plant specialization of the pea aphids was found to be governed by a facultative symbiont, R. insecticola (Tsuchida, Koga & Fukatsu, 2004). Although all the aphid genotypes used in this study were not infected with facultative symbionts, the obligate symbiont B. aphidicola was present. The B. aphidicola can supply nutrients for aphids, such as amino acids (Douglas & Prosser, 1992), and changes in the population size of this symbiont can affect fitness of aphids (Chen, Lai & Kuo, 2009; Vogel & Moran, 2011). Symbiont density in aphids was different when aphids fed on different host plants (*Zhang et al., 2016*). Insect symbionts contributed to a variety of extended insect host phenotypes (Kim, Thairu & Hansen, 2016). We speculate that different dietary nutrients may affect the changes of aphids in epigenomics or microbial symbionts, and consequently results in the change of aphid host range.

CONCLUSIONS

The cotton-melon aphid populations exhibit obvious host specialization to cotton and cucumber plants. The aphids on cotton do not use cucumber, and aphids on cucumber cannot establish populations on cotton. Aphids from both the cotton and cucumber can establish populations on an artificial diet, and the short-term feeding experience on this artificial diet results in host expansion of some genotypes. The host range change of aphids mediated by feeding experience on artificial diet is dependent on aphid genetic, epigenetic, or symbiont backgrounds. Nutrients of host plants may contribute to the formation of host specialization and evolution of host plant use in aphid populations. Host specialization may be easy to form in aphid populations feeding on a constant set of host plants in life cycle.

ACKNOWLEDGEMENTS

The authors thank Wei Wu and Xin-Li Liang for suppling a part of aphids. We are also grateful to Prof. Claudio Ramirez, Michael Singer, and one anonymous reviewer for their constructive and helpful suggestions and language improvement.

ADDITIONAL INFORMATION AND DECLARATIONS

Funding

This study was supported by the National Natural Science Fund of China (31672034). The funders had no role in study design, data collection and analysis, decision to publish, or preparation of the manuscript.

Grant Disclosures

The following grant information was disclosed by the authors: National Natural Science Fund of China: 31672034.

Competing Interests

The authors declare there are no competing interests.

Author Contributions

- Lin Ma conceived and designed the experiments, performed the experiments, analyzed the data, contributed reagents/materials/analysis tools, prepared figures and/or tables, authored or reviewed drafts of the paper, approved the final draft.
- Meng-Yue Li and Chun-Yan Chang performed the experiments, contributed reagents/materials/analysis tools, authored or reviewed drafts of the paper, approved the final draft.
- Fang-Fang Chen and Yang Hu performed the experiments, authored or reviewed drafts of the paper, approved the final draft.
- Xiang-Dong Liu conceived and designed the experiments, analyzed the data, contributed reagents/materials/analysis tools, prepared figures and/or tables, authored or reviewed drafts of the paper, approved the final draft.

Data Availability

The following information was supplied regarding data availability: The raw data are available as a Supplemental File.

Supplemental Information

Supplemental information for this article can be found online at http://dx.doi.org/10.7717/ peerj.7774#supplemental-information.

REFERENCES

- Agut B, Gamir J, Jacas JA, Hurtado M, Flors V. 2014. Different metabolic and genetic responses in citrus may explain relative susceptibility to *Tetranychus urticae*. *Pest Management Science* **70**:1728–1741 DOI 10.1002/ps.3718.
- Agut B, Gamir J, Jaques JA, Flors V. 2016. Systemic resistance in citrus to *Tetranychus urticae* induced by conspecifics is transmitted by grafting and mediated by mobile amino acids. *Journal of Experimental Botany* 67:5711–5723 DOI 10.1093/jxb/erw335.

- Alkhedir H, Karlovsky P, Mashaly AMA, Vidal S. 2016. Specialization and host plant use of the common clones of *Sitobion avenae* (Homoptera: aphididae). *Applied Entomology and Zoology* 51:289–295 DOI 10.1007/s13355-016-0400-0.
- Auclair JL. 1967a. Effects of light and sugars on rearing the cotton aphid, *Aphis gossypii*, on a germ-free and holidic diet. *Journal of Insect Physiology* 13:1247–1268 DOI 10.1016/0022-1910(67)90097-2.
- Auclair JL. 1967b. Effects of pH and sucrose on rearing the cotton aphid, *Aphis gossypii*, on a germ-free and holidic diet. *Journal of Insect Physiology* 13:431–446 DOI 10.1016/0022-1910(67)90083-2.
- Blackman RL, Eastop VF. 2000. *Aphids on the world's crops: an identification and information guide.* 2nd edition. Wiley.
- **Caballero PP, Ramirez CC, Niemeyer HM. 2001.** Specialisation pattern of the aphid *Rhopalosiphum maidis* is not modified by experience on a novel host. *Entomologia Experimentalis et Applicata* **100**:43–52 DOI 10.1046/j.1570-7458.2001.00846.x.
- Carletto J, Lombaert E, Chavigny P, Brévault T, Lapchin L, Vanlerberghe-Masutti F. 2009. Ecological specialization of the aphid *Aphis gossypii* Glover on cultivated host plants. *Molecular Ecology* 18:2198–2212 DOI 10.1111/j.1365-294X.2009.04190.x.
- Cates RG. 1980. Feeding patterns of monophagous, oligophagous, and polyphagous insect herbivores: the effect of resource abundance and plant chemistry. *Oecologia* 46:22–31 DOI 10.1007/BF00346961.
- **Chen CY, Lai CY, Kuo MH. 2009.** Temperature effect on the growth of *Buchnera* endosymbiont in *Aphis craccivora* (Hemiptera: Aphididae). *Symbiosis* **49**:53–59 DOI 10.1007/s13199-009-0011-4.
- Chiozza MV, O'Neal ME, MacIntosh GC. 2010. Constitutive and induced differential accumulation of amino acid in leaves of susceptible and resistant soybean plants in response to the soybean aphid (Hemiptera: Aphididae). *Environmental Entomology* 39:856–864 DOI 10.1603/EN09338.
- **Couture JJ, Mason CJ, Habeck CW, Lindroth RL. 2016.** Behavioral and morphological responses of an insect herbivore to low nutrient quality are inhibited by plant chemical defenses. *Arthropod-Plant Interactions* **10**:341–349 DOI 10.1007/s11829-016-9439-7.
- **Douglas AE, Prosser WA. 1992.** Synthesis of the essential amino acid tryptophan in the pea aphid (*Acyrthosiphon pisum*) symbiosis. *Journal of Insect Physiology* **38**:565–568 DOI 10.1016/0022-1910(92)90107-O.
- **Ebert TA, Cartwright B. 1997.** Biology and ecology of *Aphis gossypii* Glover (Homoptera: Aphididae). *Southwestern Entomologist* **22**:116–153.
- Felton GW. 1996. Nutritive quality of plant protein: sources of variation and insect herbivore responses. *Archives of Insect Biochemistry and Physiology* **32**:107–130 DOI 10.1002/(SICI)1520-6327(1996)32:1<107::AID-ARCH7>3.0.CO;2-X.
- Felton GW, Donato K, Del Vecchio RJ, Duffey SS. 1989. Activation of plant foliar oxidases by insect feeding reduces nutritive quality of foliage for noctuid herbivores. *Journal of Chemical Ecology* 15:2667–2694 DOI 10.1007/BF01014725.

- Frago E, Dicke M, Godfray HCJ. 2012. Insect symbionts as hidden players in insect-plant interactions. *Trends in Ecology and Evolution* 27:705–711 DOI 10.1016/j.tree.2012.08.013.
- **Futuyma DJ, Moreno G. 1988.** The evolution of ecological specialization. *Annual Review of Ecology and Systematics* **19**:207–233 DOI 10.1146/annurev.es.19.110188.001231.
- **Gompert Z, Messina FJ. 2016.** Genomic evidence that resource-based tradeoffs limit host-range expansion in a seed beetle. *Evolution* **70**:1249–1264 DOI 10.1111/evo.12933.
- Gong L, Cui F, Sheng C, Lin Z, Reeck G, Xu J, Kang L. 2012. Polymorphism and methylation of four genes expressed in salivary glands of Russian wheat aphid (Homoptera: Aphididae). *Journal of Economic Entomology* 105:232–241 DOI 10.1603/EC11289.
- Gorur G, Lomonaco C, Mackenzie A. 2005. Phenotypic plasticity in host-plant specialization in *Aphis fabae*. *Ecological Entomology* **30**:657–664 DOI 10.1111/j.0307-6946.2005.00742.x.
- **Gorur G, Lomonaco C, Mackenzie A. 2007.** Phenotypic plasticity in host choice behavior in black bean aphid, *Aphis fabae* (Homoptera: Aphididae). *Arthropod-Plant Interactions* 1:187–194 DOI 10.1007/s11829-007-9017-0.
- Guldemond JA, Tigges WT, De Vrijer PWF. 1994. Host races of *Aphis gossypii* (Homoptera: Aphididae) on cucumber and chrysanthemum. *Environmental Entomology* 23:1235–1240 DOI 10.1093/ee/23.5.1235.
- Hawthorne DJ, Via S. 2001. Genetic linkage of ecological specialization and reproductive isolation in pea aphids. *Nature* **412**:904–907 DOI 10.1038/35091062.
- Hu DW, Zhang S, Luo JY, Lv LM, Cui JJ, Zhang X. 2017. An example of host plant expansion of host-specialized *Aphis gossypii* Glover in the field. *PLOS ONE* 12:e0177981 DOI 10.1371/journal.pone.0177981.
- Jaenike J. 1990. Host specialization in phytophagous insects. *Annual Review of Ecology* and Systematics 21:243–273 DOI 10.1146/annurev.es.21.110190.001331.
- Jaquiéry J, Stoeckel S, Nouhaud P, Mieuzet L, Mahéo F, Legeai F, Bernard N, Bonvoisin A, Vitalis R, Simon JC. 2012. Genome scans reveal candidate regions involved in the adaptation to host plant in the pea aphid complex. *Molecular Ecology* 21:5251–5264 DOI 10.1111/mec.12048.
- Kant MR, Ament K, Sabelis MW, Haring MA, Schuurink RC. 2004. Differential timing of spider mite-induced direct and indirect defenses in tomato plants. *Plant Physiology* 135:483–495 DOI 10.1104/pp.103.038315.
- **Kaplan I, McArt SH, Thaler JS. 2014.** Plant defenses and predation risk differentially shape patterns of consumption, growth, and digestive efficiency in a guild of leaf-chewing insects. *PLOS ONE* **9**:e93714 DOI 10.1371/journal.pone.0093714.
- Kim D, Thairu MW, Hansen AK. 2016. Novel insights into insect-microbe interactionsrole of epigenomics and small RNAs. *Frontiers in Plant Science* 7:1164 DOI 10.3389/fpls.2016.01164.
- **Kring JB. 1959.** The life cycles of the melon aphid, *Aphis gossypii* Glover, an example of facultative migration. *Annals of the Entomological Society of America* **52**:284–286 DOI 10.1093/aesa/52.3.284.

- Liu XD, Xu TT, Lei HX. 2017. Refuges and host shift pathways of host-specialized aphids *Aphis gossypii. Scientific Reports* 7:2008 DOI 10.1038/s41598-017-02248-4.
- Liu XD, Zhai BP, Zhang XX. 2002. Studies on the host biotypes and its cause of cotton aphid in Nanjing, China. *Agricultural Sciences in China* 1:1211–1215.
- Liu XD, Zhai BP, Zhang XX. 2008. Specialized host-plant performance of the cotton aphid is altered by experience. *Ecological Research* 23:919–925 DOI 10.1007/s11284-007-0458-9.
- Liu XD, Zhai BP, Zhang XX, Lu Y. 2004. Differentiation in morphometrics and ecological adaptability of cotton and cucumber biotypes of the cotton aphid, *Aphis gossypii* (Homoptera: Aphididae). *Acta Entomologica Sinica* 47:768–773.
- Messina FJ, Mendenhall M, Jones JC. 2009. An experimentally induced host shift in a seed beetle. *Entomologia Experimentalis et Applicata* 132:39–49 DOI 10.1111/j.1570-7458.2009.00864.x.
- Mittler TE. 1970. Effects of dietary amino acids on the feeding rate of the aphid *Myzus persicae*. *Entomologia Experimentalis et Applicata* 13:432–437 DOI 10.1111/j.1570-7458.1970.tb00128.x.
- Mittler TE, Dadd RH. 1962. Artificial feeding and rearing of the aphid, *Myzus persicae* (Sulzer), on a completely defined synthetic diet. *Nature* 195:404 DOI 10.1038/195404a0.
- Nosil P. 2002. Transition rates between specialization and generalization in phytophagous insects. *Evolution* 56:1701–1706 DOI 10.1111/j.0014-3820.2002.tb01482.x.
- Price PW. 1991. The plant vigor hypothesis and herbivore attack. *Oikos* 62:244–251 DOI 10.2307/3545270.
- Schilmiller AL, Howe GA. 2005. Systemic signaling in the wound response. *Current Opinion in Plant Biology* 8:369–377 DOI 10.1016/j.pbi.2005.05.008.
- Schmelz EA, Alborn HT, Tumlinson JH. 2001. The influence of intact-plant and excisedlife bioassay designs on volicitin- and jasmonic acid-induced sesquiterpene volatile release in *Zea mays. Planta* 214:171–179 DOI 10.1007/s004250100603.
- Singer MC, Thomas CD, Parmesan C. 1993. Rapid human-induced evolution of insecthost associations. *Nature* 366:681–683 DOI 10.1038/366681a0.
- Stilmant D, Bellinghen CV, Hance T, Boivin G. 2008. Host specialization in habitat specialists and generalists. *Oecologia* 156:905–912 DOI 10.1007/s00442-008-1036-8.
- Stone GN, Hernandez-Lopez A, Nicholls JA, Di Pierro E, Pujade-Villar J, Melika G, Cook JM. 2009. Extreme host plant conservatism during at least 20 million years of host plant pursuit by oak gallwasps. *Evolution* 63:854–869 DOI 10.1111/j.1558-5646.2008.00604.x.
- Sword GA, Joern A, Senior LB. 2005. Host plant-associated genetic differentiation in the snakeweed grasshopper, *Hesperotettix viridis* (Orthoptera: Acrididae). *Molecular Ecology* 14:2197–2205 DOI 10.1111/j.1365-294X.2005.02546.x.
- Thomas JG, Sorensen EL, Painter RH. 1966. Attached vs. excised trifoliates for evaluation of resistance in alfalfa to the spotted aphid. *Journal of Economic Entomology* 59:444–448 DOI 10.1093/jee/59.2.444.

- **Thompson JF, Stewart CR, Morris CJ. 1966.** Changes in amino acid content of excised leaves during incubation I. the effect of water content of leaves and atmospheric oxygen level. *Plant Physiology* **41**:1578–1584 DOI 10.1104/pp.41.10.1578.
- Tsai FY, Hung KT, Kao CH. 1996. An increase in ethylene sensitivity is associated with jasmonate-promoted senescence of detached rice leaves. *Journal of Plant Growth Regulation* 15:197–200 DOI 10.1007/BF00190584.
- Tsuchida T, Koga R, Fukatsu T. 2004. Host plant specialization governed by facultative symbiont. *Science* 303:1989 DOI 10.1126/science.1094611.
- Vanlerberghe-Masutti F, Chavigny P, Fuller SJ. 1999. Characterization of microsatellite loci in the aphid species *Aphis gossypii* Glover. *Molecular Ecology* 8:693–695 DOI 10.1046/j.1365-294x.1999.00876.x.
- Via S. 1991. Specialized host plant performance of pea aphid clones is not altered by experience. *Ecology* 72:1420–1427 DOI 10.2307/1941114.
- **Vogel KJ, Moran NA. 2011.** Effect of host genotype on symbiont titer in the aphid-*Buchnera* symbiosis. *Insects* **2**:423–434 DOI 10.3390/insects2030423.
- Vos IA, Verhage A, Schuurink RC, Watt LG, Pieterse CMJ, Van Wees SCM. 2013. Onset of herbivore-induced resistance in systemic tissue primed for jasmonatedependent defenses is activated by abscisic acid. *Frontiers in Plant Science* 4:1–10 DOI 10.3389/fpls.2013.00539.
- Wang L, Zhang S, Luo JY, Lü LM, Wang CY, Cui JJ. 2015. Host biotypes of cotton aphid *Aphis gossypii* Glover and preliminary analysis of the formation mechanism in Anyang region of China. *Cotton Science* 27:372–378
 DOI 10.11963/issn.1002-7807.201504010.
- Wang L, Zhang S, Luo JY, Wang CY, Lü LM, Zhang LJ, Zhu XZ, Li CH, Cui JJ. 2017. Host choice of different host biotypes of cotton aphid and preliminary analysis of the mechanism. *Cotton Science* 29:292–300 DOI 10.11963/1002-7807.wlcjj.20170330.
- Wang L, Zhang S, Luo JY, Wang CY, Lv LM, Zhu XZ, Li CH, Cui JJ. 2016. Identification of *Aphis gossypii* Glover (Hemiptera: Aphididae) biotypes from different host plants in north China. *PLOS ONE* 11:e0146345 DOI 10.1371/journal.pone.0146345.
- West-Eberhard MJ. 1989. Phenotypic plasticity and the origins of diversity. *Annual Review of Ecology and Systematics* 20:249–278 DOI 10.1146/annurev.es.20.110189.001341.
- White TCR. 2009. Plant vigour versus plant stress: a false dichotomy. *Oikos* 118:807–808 DOI 10.1111/j.1600-0706.2009.17495.x.
- Wilkinson TL, Douglas AE. 2003. Phloem amino acids and the host plant range of the polyphagous aphid, *Aphis fabae*. *Entomologia Experimentalis et Applicata* 106:103–113 DOI 10.1046/j.1570-7458.2003.00014.x.
- Wu W, Liang XL, Zhao HY, Xu TT, Liu XD. 2013. Special plant species determines diet breadth of phytophagous insects: a study on host plant expansion of the hostspecialized *Aphis gossypii* Glover. *PLOS ONE* 8:e60832 DOI 10.1371/journal.pone.0060832.
- Xu TT, Ma TT, Liu XD. 2014. How does the host-specialized aphid deal with food deficiency? *Insect Science* 21:334–341 DOI 10.1111/1744-7917.12114.

Zhang YC, Cao WJ, Zhong LR, Godfray HCJ, Liu XD. 2016. Host plant determines the population size of an obligate symbiont (*Buchnera aphidicola*) in aphids. *Applied and Environmental Microbiology* 82:2336–2346 DOI 10.1128/AEM.04131-15.