Peer

Soil warming increases soil temperature sensitivity in subtropical Forests of SW China

Chaoxiang Yuan¹, Guiqing Zhu¹, Shuangna Yang¹, Gang Xu¹, Yingyun Li¹, Hede Gong¹ and Chuansheng Wu²

¹ School of Geography and Ecotourism, Southwest Forestry University, Kunming, China

² Anhui Province Key Laboratory of Environmental Hormone and Reproduction, Anhui Province Key

Laboratory of Embryo Development and Reproductive Regulation, Fuyang Normal University, Fuyang, China

ABSTRACT

Background. Soil respiration (R_S) plays an important role in the concentration of atmospheric CO₂ and thus in global climate patterns. Due to the feedback between R_S and climate, it is important to investigate R_S responses to climate warming. **Methods**. A soil warming experiment was conducted to explore R_S responses and temperature sensitivity (Q_{10}) to climate warming in subtropical forests in Southwestern China, and infrared radiators were used to simulate climate warming.

Results. Warming treatment increased the soil temperature and R_S value by 1.4 °C and 7.3%, respectively, and decreased the soil water level by 4.2% (%/%). Both oneand two-factor regressions showed that warming increased the Q_{10} values by 89.1% and 67.4%, respectively. The effects of water on Q_{10} show a parabolic relationship to the soil water sensitivity coefficient. Both R_S and Q_{10} show no acclimation to climate warming, suggesting that global warming will accelerate soil carbon release.

Subjects Soil Science Keywords Global warming, Soil carbon efflux, Soil water sensitivity coefficient

INTRODUCTION

Soil is the largest pool of organic carbon in the terrestrial ecosystem, playing a crucial role in the global carbon cycle. R_S serves as a significant source of atmospheric CO₂ (*Friedlingstein et al., 2006; Bond-Lamberty & Thomson, 2010*) and is regulated by temperature (*Giardina et al., 2014*). Therefore, slight changes in R_S due to global warming will increase levels of atmospheric CO₂ and thereby be feed back into the global climate system.

Numerous studies have shown that R_S rates typically increase over the course of shortterm soil warming experiments (*Gonzalez-Meler et al.*, 2017; *Xue & Tang*, 2018; *Zhao et al.*, 2018) and long-term warming experiments (*Noh et al.*, 2016; *Zhou et al.*, 2016) and likely due to the promotion of soil microbial activity and a lack of restrictions on soil organic matter during warming treatment periods. Some studies also report that warming decreases R_S levels during long-term warming experiments (*Melillo et al.*, 2002; *Marañón Jiménez et al.*, 2017; *García-Palacios et al.*, 2018) and mainly due to the excessive consumption of carbon pools. Some studies show that short-term warming treatment can also decrease R_S levels (*Schindlbacher et al.*, 2012; *Liu et al.*, 2016) due to droughts caused by climate

Submitted 13 May 2019 Accepted 22 August 2019 Published 25 September 2019

Corresponding authors Hede Gong, gonghede3@163.com Chuansheng Wu, wwccss521@163.com

Academic editor Yunting Fang

Additional Information and Declarations can be found on page 8

DOI 10.7717/peerj.7721

Copyright 2019 Yuan et al.

Distributed under Creative Commons CC-BY 4.0

OPEN ACCESS

warming. Warming treatment also has no significant effect on R_S (*Wang et al., 2017*). Therefore, R_S responses to warming remain unclear and must be studied further.

The Q_{10} of R_S is an important parameter of how R_S responds to warming. Some studies show that warming treatment reduces the Q_{10} value (*Boone et al., 1998; Luo et al., 2001; Wang et al., 2016; Noh et al., 2017*) due to soil microorganism adaptation to warming. This adaptation may be due to a decrease in soil microbial carbon utilization and enzyme activity (*Allison, Wallenstein & Bradford, 2010*) and to changes in soil microbial community structures (*Ziegler et al., 2013*). Simultaneously, the Q_{10} level exhibits no adaptive response to climate warming (*Reth et al., 2009*) and even increases under warming conditions (*Cao et al., 2018; Zhao et al., 2018*).

Acclimatization has been found to decrease for R_S and Q_{10} under warming conditions (*Luo et al., 2001; Melillo et al., 2002*). However, a previous study shows that heterotrophic respiration in subtropical forests of Southwestern China show no acclimation to warming (*Wu et al., 2016*). While it is important to identify effects of warming on subtropical forests (*Wu et al., 2016*), R_S and Q_{10} responses to warming in such forests remain unclear. We hypothesized that R_S and Q_{10} show no acclimation to warming in the forests. To test this hypothesis, we conducted control and warming experiments on subtropical forests of the Ailao Mountains to identify the effects of warming on R_S and Q_{10} levels in these forests.

MATERIALS & METHODS

Site description

The experimental field is located at site of the Ailaoshan Station for Subtropical Forest Ecosystem Studies (24°32′N, 101°01′E; 2,480 m above sea level) of the Chinese Ecological Research Network. According to monitoring data for 2002 to 2011, the annual average air temperature was 11.3 °C; the maximum air temperature was 15.6 °C (July); the minimum temperature was 5.7 °C (January); the annual average precipitation level was 1,778 mm, and rainfall levels reached close to 85% of total annual rainfall for the rainy season (May–October) (*Wu et al., 2014*). The main type of soil found in the area yellowish-brown with a pH value of 4.5; soil organic carbon levels reach 303.8 g kg⁻¹ and total nitrogen levels reach 18.38 g kg⁻¹ in the humus horizon (*Chan et al., 2006*). The main species found in the area include *Lithocarpus hancei, Castanopsis wattii, Schima noronhae*, and *Lithocarpus xylocarpus* (*Wu et al., 2014*).

Experimental design

In the subtropical forest, six plots of $1 \text{ m} \times 1$ m were randomly selected, and two treatments were established, including control and warming treatments with three replicates. A carbonizing infrared radiator was applied as the heat radiation source for the warming treatment, and a 200-watt carbon infrared radiant heating lamp (each lamp was 90 cm long and each lampshade was 100 cm long, 15 cm wide, and 10 cm deep) was placed approximately 1.0 m above the sample side of each plot. A continuous heating mode was adopted from June 2016 to May 2017, supplying continuous power except during power outages. In each plot, a PVC pipe (inner diameter of 20 cm and soil depth of two cm) was

placed to directly couple with an external PVC pipe (outer diameter of 20 cm, upper seal base opening and height of 20 cm) for further measurements of R_S .

Data collection and calculations

Soil CO₂ efflux was measured monthly using a gas analyser (Li-820; Li-Cor, Lincoln, NE, USA) between 9:00 and 11:00 AM (Beijing Time) to measure R_S levels. Soil temperatures (T, °C) were measured with a digital thermometer (6310; Spectrum, Illinois, USA), and soil water content (W, %) was measured via time domain reflectometry (MP-KIT; Beijing Channel, Beijing, China) at a depth of 50 mm. The R_S rate was calculated as follows:

$$R_{S} = \frac{V \cdot P}{R \cdot S \cdot Ta} \cdot \frac{dc}{dt} \tag{1}$$

where R_S is the soil CO₂ efflux value (μ mol m⁻² s⁻¹); *V* is the chamber volume (m³); *S* is the chamber area (m²); *R* is the gas constant (8.314 Pa m³ k⁻¹ mol⁻¹); *T* a is air temperature (K); *P* is air pressure (Pa), and *dc/dt* is the slope of variations in CO₂ concentrations overtime for the measurement period.

We used a one-factor regression to determine the relationship between R_S and T and a two-factor regression to determine relationships of R_S with T and W. The regression equations applied are as follows (*Xu & Qi*, 2001*a*; *Liu et al.*, 2018):

$$R_{\rm S} = a \cdot e^{bT} \tag{2}$$

$$R_{\rm S} = a \cdot e^{bT} \cdot W^c. \tag{3}$$

Where *a*, *b* and *c* are estimated from the regressions; *b* is the soil Q_{10} coefficient, and *c* is the soil water sensitivity coefficient.

 Q_{10} is calculated using the following equation (*Luo et al.*, 2001):

$$Q_{10} = e^{10b}.$$
 (4)

Where *b* is derived from Eqs. (2) and (3).

Different Q_{10} values derived from the one- and two-factor regressions are attributable to soil water effects, and the effect on Q_{10} ($WE_{Q_{10}}$) was calculated with the following equation:

$$WE_{Q10} = \frac{Q_{10-\text{one-factor}} - Q_{10-\text{two-factor}}}{Q_{10-\text{two-factor}}} \times 100\%$$
(5)

The parameters were estimated from the models listed above using the nonlinear regression dynamic fit wizard, and t tests were used to test differences in the R_S , T, W, and Q_{10} values of the control and warming treatments (Version 12; Systat Software, Inc., Point Richmond, California, USA).

RESULTS

Effect of warming on soil environment factors

The warming treatment increased the soil temperature but did not change seasonal variation patterns (Fig. 1A). Mean annual soil temperatures measured from the control and warming treatments were recorded as 11.1 ± 0.1 °C and 12.5 ± 0.1 °C, respectively, and warming significantly increased the soil temperature by 1.4 °C (Fig. 1B). During the measurement period, the warming treatment significantly affected soil temperatures during both the dry and rainy seasons (Fig. 1B). However, warming did not change soil water content levels, and in terms of seasonal variations, we found no significant differences between dry season, rainy season and yearly trends (Figs. 1C & 1D). Mean annual soil water levels measured from the control and warming treatments were recorded as $30.3 \pm 3.0\%$ (v/v) and $29.0 \pm 2.8\%$ (v/v), respectively, reduced by 4.2% (%/%) (Fig. 1D).

Effect of warming on soil respiration

Soil warming increased R_S levels in the rainy season but suppressed them in the dry season (Fig. 2A). No significant differences in means of the control and warming treatments were observed across dry season, rainy season, and annual period (Fig. 2B). In the dry season, mean values of the two treatments were recorded as $2.68 \pm 0.47 \,\mu$ mol m⁻²s⁻¹ and $2.27 \pm 0.28 \,\mu$ mol m⁻²s⁻¹, respectively, with the warming treatments showing a reduction of 15.0%. In the rainy season, mean values for the two treatments were recorded as $5.50 \pm 0.79 \,\mu$ mol m⁻²s⁻¹ and $6.50 \pm 0.32 \,\mu$ mol m⁻²s⁻¹, respectively, with the warming treatments were recorded as $4.09 \pm 0.28 \,\mu$ mol m⁻²s⁻¹ and $4.39 \pm 0.25 \,\mu$ mol m⁻²s⁻¹ where values increased by 7.3% during the warming treatment.

Effect of warming on temperature sensitivity

From one-factor regression model results, the Q_{10} values of the control and warming treatments were recorded as 2.6 ± 0.7 and 4.9 ± 0.3 , respectively, and warming significantly increased the Q_{10} value by 89.1%. According to two-factor regression model results, the Q_{10} values reached 2.0 ± 0.5 and 3.3 ± 0.2 , respectively, and warming significantly increased the Q_{10} values by 67.4% (Fig. 3). One- and two-factor regression parameters are given in Table 1. WEQ_{10} increased when the c values fell below 0.779 and decreased when the *c* values exceeded 0.779 (Fig. 4).

DISCUSSION

Warming treatment can effectively increase soil temperatures (*Wang et al., 2019*; *Li et al., 2018*) and thereby decrease soil water levels (*Wang et al., 2014*; *Chen et al., 2018*). In our experiment, warming treatment resulted in higher soil temperatures than those observed in the control treatment (Figs. 1A & 1B), and the soil water levels were found to be lower than those of the control treatment (Figs. 1C & 1D). A number of previous studies show that warming experiments significantly increase R_S levels (*Zheng et al., 2009*; *Zhao et al., 2018*; *Zou et al., 2018*). In our experiment, the warming treatment resulted in an increase in the average R_S by 7.3% due to soil warming of 1.4 °C. These findings are less significant

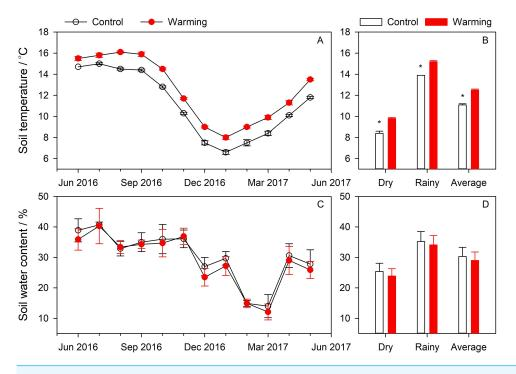
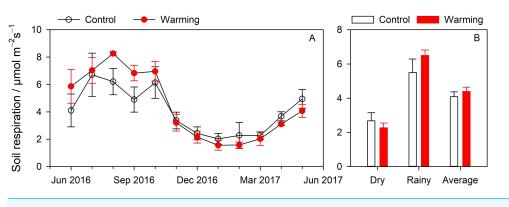
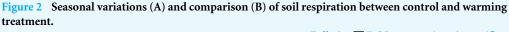


Figure 1 Seasonal variations of soil temperature (A) and soil water content (C), and comparisons of soil temperature (B) and soil water content (D) between control and warming treatment. Full-size DOI: 10.7717/peerj.7721/fig-1





Full-size DOI: 10.7717/peerj.7721/fig-2

than others reported. For instance, R_S has been found to increase by 32% with 4 °C of warming (*Noh et al., 2016*), by 28% with 2.5 °C of warming (*Bamminger, Poll & Marhan, 2018*), and even by 7.1% with 0.47 °C of warming (*Xia et al., 2009*). *Wu et al. (2016)* found the warming effects on soil carbon flux to be positively related to the warming effects on soil temperature. The warming effects on soil temperature observed in the present study are less significant (or stronger) than those reported above, leading to lesser (or stronger) warming effects on R_S . In the present study, warming treatment was found to have no significant effect on R_S , agreeing with the results found for another subtropical forest in

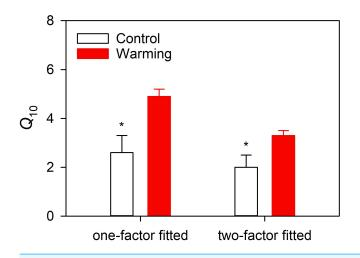


Figure 3 Comparison of temperature sensitivity between control and warming treatment. Full-size 🖬 DOI: 10.7717/peerj.7721/fig-3

Table 1 Parame	eters of one-fac	tor and two-fac	ctor regressions	S.					
Treatments	$R_S = a e^{bT} W^c$					$R_S = ae^{bT}$			
	а	b	с	R^2	р	а	b	R^2	p
Control	0.0197	0.0864	1.2078	0.86	< 0.001	0.9823	0.1212	0.61	< 0.001
	0.3139	0.0369	0.5743	0.55	< 0.001	1.5024	0.0785	0.48	< 0.001
	1.4718	0.0724	0.0599	0.62	< 0.001	1.6548	0.0793	0.62	< 0.001
Warming	0.0370	0.1119	0.9139	0.96	< 0.001	0.5697	0.1553	0.78	< 0.001
	0.1080	0.1191	0.5672	0.84	< 0.001	0.4224	0.1664	0.80	< 0.001
	0.3484	0.1251	0.2896	0.89	< 0.001	0.6023	0.1542	0.87	< 0.001

Guangxi, China (*Wang et al., 2017*). However, 1.7 °C warmer temperatures significantly increase heterotrophic respiration in subtropical forests in Guangxi, China, corroborating results reported for our study region (*Wu et al., 2016*). Therefore, our results showing no significant effects are likely attributable to the fact that warming suppresses autotrophic respiration (*Wang et al., 2017*).

We also found the warming treatment to have different effects during the dry and rainy seasons (Figs. 2A and 2B). The study area is located in a monsoon region where temperature and humidity levels are synchronized and where R_S is affected by effects of interactions between soil temperature and soil water content (Table 1). In the rainy season, soil water levels were high while decreases in soil water content due to warming were limited (3.2%, %/%). Therefore, soil water content had no restrictive effects. However, in the dry season, soil water levels and soil temperatures were both low and positive effects of soil warming were less significant than negative effects of soil water content due to warming, as soil drought due to warming can offset warming effects (*Schindlbacher et al., 2012*). Therefore, R_S levels were found to be lower under the warming treatment than under the control treatment in the dry season.

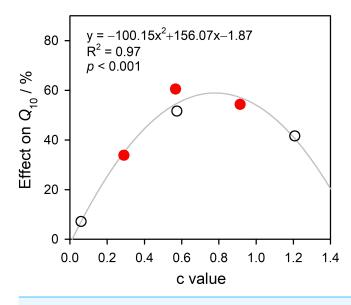


Figure 4 Relationship between soil water sensitivity and effect of soil water on temperature sensitivity. Full-size 🖬 DOI: 10.7717/peerj.7721/fig-4

While warming has been widely shown to decrease the Q_{10} values (*Luo et al.*, 2001; *Li* et al., 2016; Noh et al., 2017), we found warming to increase Q_{10} values consistent with previous studies (*Teramoto et al.*, 2018; *Zhao et al.*, 2018). Warming treatment decreased basal respiration in the dry season and increased respiration in the rainy season, thereby increasing seasonal amplitudes (Fig. 2). However, warming did not change seasonal amplitudes of soil temperature (Fig. 1A), leading to higher Q_{10} values from regression models. Soil is intrinsically sensitive to temperature as determined by substrate properties and initial temperature conditions (*Davidson & Janssens*, 2006). Q_{10} levels of R_S calculated from equation models show Q_{10} affected by intrinsic Q_{10} and environmental factors (e.g., soil water conditions) (*Davidson & Janssens*, 2006). R_S is directly influenced by substrate supplies, soil temperatures, and effects of soil temperature and soil water content on substrate diffusion and availability (*Davidson, Janssens & Luo*, 2006). Therefore, both soil temperature and soil water content affect Q_{10} values, explaining 93% of seasonal variations in Q_{10} (*Xu & Qi*, 2001b).

In this study, two models (Eqs. (2) and (3)) were used to reflect the relationship between R_S and soil temperature and to calculate the Q_{10} values. GLM analysis suggests that both the treatment and model had significant effects on the Q_{10} values (Table 2). The one-factor model only considers relationship between R_S and soil temperature, while the two-factor model considers the effects of both soil temperature and soil water content on R_S . As the Q_{10} values were calculated from these models, any factors affecting R_S would affect them. Therefore, soil water availability affects Q_{10} (*Zhong, Shen & Fu*, 2016). The Q_{10} values derived from the one-factor model are significantly higher than those derived from the two-factor model are significantly higher than those derived from the two-factor models, we measured the effects of water on Q_{10} ($WE_{Q_{10}}$) and found the relationship between $WE_{Q_{10}}$ and the soil water sensitivity coefficient (c value in

Table 2 Result of GLM analysis on temperature sensitivity.							
Source	t value	<i>p</i> value					
Treatment	5.961	< 0.01					
Method	-3.664	< 0.01					

Eq. (3)) (Fig. 4). $WE_{Q_{10}}$ exhibits a parabolic regression relationship with the *c* value (peak value of 0.779).

Soil respiration is driven by soil microbial rhizosphere activities and is affected by soil temperature and the soil water content. Therefore, warming effects on R_S and Q_{10} are affected by the above factors. Warming treatment can change substrate supplies and microbial activities or communities (*Wang et al., 2019*; *Li et al., 2018*). Therefore, soil aggregate protection and microbial communities can also affect the Q_{10} values (*Qin et al., 2019*). In the present study, we focused on warming effects on R_S and Q_{10} . More studies on soil properties and microbial communities should be conducted.

CONCLUSIONS

In summary, our warming experiment increased the soil temperature by 1.4 °C, decreased the soil water level by 4.2% (%/%), and increased the R_S value by 7.3%. Both one- and two-factor regressions show that warming increased the Q_{10} values by 89.1% and 67.4%, respectively. Both R_S and its Q_{10} show no acclimation to climate warming, suggesting that global warming will accelerate soil carbon release.

ACKNOWLEDGEMENTS

This work is a research contribution from the Ailaoshan Station for Subtropical Forest Ecosystem Studies.

ADDITIONAL INFORMATION AND DECLARATIONS

Funding

This work was supported by the National Natural Science Foundation of China (No. 31560189, 31600390). The funders had no role in study design, data collection and analysis, decision to publish, or preparation of the manuscript.

Grant Disclosures

The following grant information was disclosed by the authors: National Natural Science Foundation of China: 31560189, 31600390.

Competing Interests

The authors declare there are no competing interests.

Author Contributions

• Chaoxiang Yuan conceived and designed the experiments, performed the experiments, analyzed the data, authored or reviewed drafts of the paper, approved the final draft.

- Guiqing Zhu prepared figures and/or tables, authored or reviewed drafts of the paper, approved the final draft.
- Shuangna Yang, Gang Xu and Yingyun Li prepared figures and/or tables, approved the final draft.
- Hede Gong contributed reagents/materials/analysis tools, approved the final draft.
- Chuansheng Wu conceived and designed the experiments, performed the experiments, analyzed the data, contributed reagents/materials/analysis tools, authored or reviewed drafts of the paper, approved the final draft.

Data Availability

The following information was supplied regarding data availability: The raw measurements are available in Data S1.

Supplemental Information

Supplemental information for this article can be found online at http://dx.doi.org/10.7717/ peerj.7721#supplemental-information.

REFERENCES

- Allison SD, Wallenstein MD, Bradford MA. 2010. Soil-carbon response to warming dependent on microbial physiology. *Nature Geoscience* **3**(5):336–340 DOI 10.1038/ngeo846.
- Bamminger C, Poll C, Marhan S. 2018. Offsetting global warming-induced elevated greenhouse gas emissions from an arable soil by biochar application. *Global Change Biology* 24(1):e318–e334 DOI 10.1111/gcb.13871.
- Bond-Lamberty B, Thomson A. 2010. Temperature-associated increases in the global soil respiration record. *Nature* 464(7288):579–582 DOI 10.1038/nature08930.
- Boone RD, Nadelhoffer KJ, Canary JD, Kaye JP. 1998. Roots exert a strong influence on the temperature sensitivity of soil respiration. *Nature* **396(6711)**:570–572 DOI 10.1038/25119.
- Cao J, Zhao B, Gao L, Li J, Li Z, Zhao X. 2018. Increasing temperature sensitivity caused by climate warming, evidence from Northeastern China. *Dendrochronologia* 51:101–111 DOI 10.1016/j.dendro.2018.06.007.
- Chan OC, Yang X, Fu Y, Feng Z, Sha L, Casper P, Zou X. 2006. 16S rRNA gene analyses of bacterial community structures in the soils of evergreen broadleaved forests in south-west China. *FEMS Microbiology Ecology* 58(2):247–259 DOI 10.1111/j.1574-6941.2006.00156.
- Chen H, Zou J, Cui J, Nie M, Fang C. 2018. Wetland drying increases the temperature sensitivity of soil respiration. *Soil Biology and Biochemistry* 120:24–27 DOI 10.1016/j.soilbio.2018.01.035.
- Davidson EA, Janssens IA. 2006. Temperature sensitivity of soil carbon decomposition and feedbacks to climate change. *Nature* 440(7081):165–173 DOI 10.1038/nature04514.

- Davidson EA, Janssens IA, Luo Y. 2006. On the variability of respiration in terrestrial ecosystems: moving beyond Q₁₀. *Global Change Biology* **12(2)**:154–164 DOI 10.1111/j.1365-2486.2005.01065.
- Friedlingstein P, Cox P, Betts R, Bopp L, Von Bloh W, Brovkin V, Cadule P, Doney S, Eby M, Fung I, Bala G, John J, Jones C, Joos F, Kato T, Kawamiya M, Knorr W, Lindsay K, Matthews HD, Raddatz T, Rayner P, Reick C, Roeckner E, Schnitzler KG, Schnur R, Strassmann K, Weaver AJ, Yoshikawa C, Zeng N. 2006. Climatecarbon cycle feedback analysis: results from the C4MIP model intercomparison. *Journal of Climate* 19(14):3337–3353 DOI 10.1175/JCLI3800.1.
- García-Palacios P, Escolar C, Dacal M, Delgado-Baquerizo M, Gozalo B, Ochoa V, Maestre FT. 2018. Pathways regulating decreased soil respiration with warming in a biocrust-dominated dryland. *Global Change Biology* 24(10):4645–4656 DOI 10.1111/gcb.14399.
- **Giardina CP, Litton CM, Crow SE, Asner GP. 2014.** Warming-related increases in soil CO₂ efflux are explained by increased below-ground carbon flux. *Nature Climate Change* **4**(**9**):822–827 DOI 10.1038/nclimate2322.
- Gonzalez-Meler MA, Silva LB, Dias-De-Oliveira E, Flower CE, Martinez CA. 2017. Experimental air warming of a *Stylosanthes capitata*, vogel dominated tropical pasture affects soil respiration and nitrogen dynamics. *Frontiers in Plant Science* **8**:46 DOI 10.3389/fpls.2017.00046.
- Li Y, Qing Y, Lyu M, Chen S, Yang Z, Lin C, Yang Y. 2018. Effects of artificial warming on different soil organic carbon and nitrogen pools in a subtropical plantation. *Soil Biology and Biochemistry* 124:161–167 DOI 10.1016/j.soilbio.2018.06.007.
- Li Y, Zhou G, Huang W, Liu J, Fang X. 2016. Potential effects of warming on soil respiration and carbon sequestration in a subtropical forest. *Plant and Soil* 409(1–2):247–257 DOI 10.1007/s11104-016-2966-2.
- Liu Y, Li J, Jin Y, Zhang Y, Li Sha, John G, Song Q, Zhou W, Chen A, Li P, Zhang S.
 2018. The influence of drought strength on soil respiration in a woody savanna ecosystem, southwest China. *Plant and Soil* 428(1–2):321–333
 DOI 10.1007/s11104-018-3678-6.
- Liu T, Xu ZZ, Hou YH, Zhou GS. 2016. Effects of warming and changing precipitation rates on soil respiration over two years in a desert steppe of northern China. *Plant and Soil* 400(1–2):15–27 DOI 10.1007/s11104-015-2705-0.
- Luo Y, Wan S, Hui D, Wallace LL. 2001. Acclimatization of soil respiration to warming in a tall grass prairie. *Nature* **413(6856)**:622–625 DOI 10.1038/35098065.
- Marañón Jiménez S, Soong JL, Leblans NI, Sigurdsson BD, Dauwe S, Fransen E, Janssens IA. 2017. Soil warming increases metabolic quotients of soil microorganisms without changes in temperature sensitivity of soil respiration. In: *EGU general assembly conference abstracts, vol. 19.* 16746.
- Melillo JM, Steudler PA, Aber JD, Newkirk K, Lux H, Bowles FP, Catricala C, Magill A, Ahrens T, Morrisseau S. 2002. Soil warming and carbon-cycle feedbacks to the climate system. *Science* 298(5601):2173–2176 DOI 10.1126/science.1074153.

- Noh NJ, Kuribayashi M, Saitoh TM, Muraoka H. 2017. Different responses of soil, heterotrophic and autotrophic respirations to a 4-year soil warming experiment in a cool-temperate deciduous broadleaved forest in central Japan. *Agricultural and Forest Meteorology* 247:560–570 DOI 10.1016/j.agrformet.2017.09.002.
- Noh NJ, Kuribayashi M, Saitoh TM, Nakaji T, Nakamura M, Hiura T, Muraoka H. 2016. Responses of soil, heterotrophic, and autotrophic respiration to experimental open-field soil warming in a cool-temperate deciduous forest. *Ecosystems* 19(3):504–520 DOI 10.1007/s10021-015-9948-8.
- Qin S, Chen L, Fang K, Fang K, Zhang Q, Wang J, F LIU, Yu J, Yang Y. 2019. Temperature sensitivity of SOM decomposition governed by aggregate protection and microbial communities. *Science Advances* 5(7):eaau1218 DOI 10.1126/sciady.aau1218.
- Reth S, Graf W, Reichstein M, Munch JC. 2009. Sustained stimulation of soil respiration after 10 years of experimental warming. *Environmental Research Letters* 4(2):024005 DOI 10.1088/1748-9326/4/2/024005.
- Schindlbacher A, Wunderlich S, Borken W, Kitzler B, Zechmeister-Boltenstern S, Jandl R. 2012. Soil respiration under climate change: prolonged summer drought offsets soil warming effects. *Global Change Biology* 18(7):2270–2279 DOI 10.1111/j.1365-2486.2012.02696.
- Teramoto M, Liang N, Ishida S, Zeng J. 2018. Long-term stimulatory warming effect on soil heterotrophic respiration in a cool-temperate broad-leaved deciduous forest in Northern Japan. *Journal of Geophysical Research: Biogeosciences* 123(4):1161–1177 DOI 10.1002/2018JG004432.
- Wang Q, He N, Yu G, Gao Y, Wen X, Wang R, Koerner SE, Yu Q. 2016. Soil microbial respiration rate and temperature sensitivity along a north-south forest transect in eastern China: patterns and influencing factors. *Journal of Geophysical Research: Biogeosciences* 121(2):399–410 DOI 10.1002/2015JG003217.
- Wang X, Liu L, Piao S, Janssens IA, Tang J, Liu W, Chi Y, Wang J, Xu S. 2014. Soil respiration under climate warming: differential response of heterotrophic and autotrophic respiration. *Global Change Biology* **20**(10):3229–3237 DOI 10.1111/gcb.12620.
- Wang H, Liu S, Schindlbacher A, Wang J, Yang Y, Song Z, You Y, Shi Z, Li Z, Chen L, Ming A, Lu L, Cai D. 2019. Experimental warming reduced topsoil carbon content and increased soil bacterial diversity in a subtropical planted forest. *Soil Biology and Biochemistry* 133:155–164 DOI 10.1016/j.soilbio.2019.03.004.
- Wang H, Liu S, Wang J, Li D, Shi Z, Liu Y, Jia X, Hong P, Yu H, Zhang Z. 2017. Contrasting responses of heterotrophic and root-dependent respiration to soil warming in a subtropical plantation. *Agricultural & Forest Meteorology* 247:221–228 DOI 10.1016/j.agrformet.2017.07.025.
- Wu C, Liang N, Sha L, Xu X, Zhang Y, Lu H, Song L, Song Q, Xie Y. 2016. Heterotrophic respiration does not acclimate to continuous warming in a subtropical forest. *Scientific Reports* 6:21561 DOI 10.1038/srep21561.
- Wu C, Zhang Y, Xu X, Sha L, You G, Liu Y, Xie Y. 2014. Influence of interactions between litter decomposition and rhizosphere activity on soil respiration and on the

temperature sensitivity in a subtropical montane forest in SW China. *Plant and Soil* **381(1–2)**:215–224 DOI 10.1007/s11104-014-2106-9.

- Xia J, Han Y, Zhang Z, Wan S. 2009. Effects of diurnal warming on soil respiration are not equal to the summed effects of day and night warming in a temperate steppe. *Biogeosciences* 6(8):1361–1370 DOI 10.5194/bg-6-1361-2009.
- Xu M, Qi Y. 2001a. Soil-surface CO₂ efflux and its spatial and temporal variations in a young ponderosa pine plantation in northern California. *Global Change Biology* 7(6):667–677 DOI 10.1046/j.1354-1013.2001.0043.
- Xu M, Qi Y. 2001b. Spatial and seasonal variations of Q 10 determined by soil respiration measurements at a Sierra Nevadan Forest. *Global Biogeochemical Cycles* 15(3):687–696 DOI 10.1029/2000GB001365.
- Xue H, Tang H. 2018. Responses of soil respiration to soil management changes in an agropastoral ecotone in Inner Mongolia, China. *Ecology and Evolution* 8(1):220–230 DOI 10.1002/ece3.3659.
- **Zhao S, Chen K, Wu C, Mao Y. 2018.** Effects of simulated warming on soil respiration to XiaoPo lake. In: *IOP conference series: earth and environmental science, vol. 113, no. 1.* IOP Publishing, 012219.
- Zheng ZM, Yu GR, Fu YL, Wang YS, Sun XM, Wang YH. 2009. Temperature sensitivity of soil respiration is affected by prevailing climatic conditions and soil organic carbon content: a trans-China based case study. *Soil Biology and Biochemistry* 41(7):1531–1540 DOI 10.1016/j.soilbio.2009.04.013.
- **Zhong ZM, Shen ZX, Fu G. 2016.** Response of soil respiration to experimental warming in a highland barley of the Tibet. *SpringerPlus* **5**(1):137 DOI 10.1186/s40064-016-1761-0.
- Zhou L, Zhou X, Shao J, Nie Y, He Y, Jiang L, Wu Z, Hosseini BS. 2016. Interactive effects of global change factors on soil respiration and its components: a metaanalysis. *Global Change Biology* 22(9):3157–3169 DOI 10.1111/gcb.13253.
- Ziegler SE, Billings SA, Lane CS, Li J, Fogel ML. 2013. Warming alters routing of labile and slower-turnover carbon through distinct microbial groups in boreal forest organic soils. *Soil Biology and Biochemistry* 60:23–32 DOI 10.1016/j.soilbio.2013.01.001.
- Zou J, Tobin B, Luo Y, Osborne B. 2018. Response of soil respiration and its components to experimental warming and water addition in a temperate Sitka spruce forest ecosystem. *Agricultural and Forest Meteorology* 260–261:204–215 DOI 10.1016/j.agrformet.2018.06.020.