

Dissection of three quantitative trait loci for grain size on the long arm of chromosome 10 in rice (*Oryza sativa* L.)

Yujun Zhu^{1,2}, Zhichao Sun¹, Xiaojun Niu¹, Jiezheng Ying¹, Yeyang Fan¹, Tongmin Mou², Shaoqing Tang^{Corresp., 1}, Jieyun Zhuang^{Corresp. 1}

¹ State Key Laboratory of Rice Biology and Chinese National Center for Rice Improvement, China National Rice Research Institute, Hangzhou, China

² State Key Laboratory of Crop Genetic Improvement and National Center of Plant Gene Research, Huazhong Agricultural University, Wuhan, China

Corresponding Authors: Shaoqing Tang, Jieyun Zhuang
Email address: tangshaoqing@caas.cn, zhuangjieyun@caas.cn

Background. Thousand grain weight is a key component of grain yield in rice, and a trait closely related to grain length and grain width that are important traits for grain quality. Causal genes for 16 quantitative trait loci (QTL) affecting these traits have been cloned, but more QTL remain to be characterized for establishing a genetic regulating network. A QTL controlling grain size in rice, *qGS10*, was previously mapped in the interval RM6100–RM228 on chromosome 10. This study aimed to delimitate this QTL to a more precise location.

Method. A total of 12 populations were used. The ZC9 population comprised 203 $S_{1.2}$ families derived from a residual heterozygous (RH) plant in the F_9 generation of the *indica* rice cross Teqing/IRBB52, segregating the upper region of RM6100–RM228 and three more regions on chromosomes 1, 9 and 11. The Ti52-1 population comprised 171 S_1 plants derived from one RH plant in F_7 of Teqing/IRBB52, segregating a single interval that was in the lower portion of RM6100–RM228. The other ten populations were all derived from Ti52-1, including five S_1 populations with sequential segregating regions covering the target region and five near isogenic line (NIL) populations maintaining the same segregating pattern. QTL analysis for 1000-grain weight, grain length and grain width was performed using QTL IciMapping and SAS procedure GLM.

Result. Three QTL were separated in the original *qGS10* region. The *qGL10.1* was located in the upper region RM6704–RM3773, shown to affect grain length only. The *qGS10.1* was located within a 207.1-kb interval flanked by InDel markers Te20811 and Te21018, having a stable and relatively high effect on all the three traits analyzed. The *qGS10.2* was located within a 1.2-Mb interval flanked by simple sequence repeat markers RM3123 and RM6673. This QTL also affected all the three traits but the effect was inconsistent across different experiments. QTL for grain size were also detected in all the other three segregating regions.

Conclusion. Three QTL for grain size that were tightly linked on the long arm of chromosome 10 of rice were separated using NIL populations with sequential segregating regions. One of them, *qGS10.1*, had a stable and relatively high effect on grain weight, grain length and grain width, providing a good candidate for gene cloning. Another QTL, *qGS10.2*, had a significant effect on all the three traits but the effect was inconsistent across different experiments, providing an example of genotype-by-environmental interaction.

Dissection of three quantitative trait loci for grain size on the long arm of chromosome 10 in rice (*Oryza sativa* L.)

Yujun Zhu^{1,2}, Zhichao Sun¹, Xiaojun Niu¹, Jiezheng Ying¹, Yeyang Fan¹, Tongmin Mou², Shaoqing Tang¹, Jieyun Zhuang¹

¹ State Key Laboratory of Rice Biology and Chinese National Center for Rice Improvement, China National Rice Research Institute, Hangzhou 310006, China.

² State Key Laboratory of Crop Genetic Improvement and National Center of Plant Gene Research (Wuhan), Huazhong Agricultural University, Wuhan 430070, China

Corresponding Author:

Jieyun Zhuang

359 Tiayuchang Road, Hangzhou, Zhejiang, 310006, China

Email address: zhuangjieyun@caas.cn

Shaoqing Tang

359 Tiayuchang Road, Hangzhou, Zhejiang, 310006, China

Email address: tangshaoqing@caas.cn

Abstract

Background. Thousand grain weight is a key component of grain yield in rice, and a trait closely related to grain length and grain width that are important traits for grain quality. Causal genes for 16 quantitative trait loci (QTL) affecting these traits have been cloned, but more QTL remain to be characterized for establishing a genetic regulating network. A QTL controlling grain size in rice, *qGS10*, was previously mapped in the interval RM6100–RM228 on chromosome 10. This study aimed to delimitate this QTL to a more precise location.

Method. A total of 12 populations were used. The ZC9 population comprised 203 $S_{1.2}$ families derived from a residual heterozygous (RH) plant in the F_9 generation of the *indica* rice cross Teqing/IRBB52, segregating the upper region of RM6100–RM228 and three more regions on chromosomes 1, 9 and 11. The Ti52-1 population comprised 171 S_1 plants derived from one RH plant in F_7 of Teqing/IRBB52, segregating a single interval that was in the lower portion of RM6100–RM228. The other ten populations were all derived from Ti52-1, including five S_1 populations with sequential segregating regions covering the target region and five near isogenic line (NIL) populations maintaining the same segregating pattern. QTL analysis for 1000-grain weight, grain length and grain width was performed using QTL IciMapping and SAS procedure GLM.

Result. Three QTL were separated in the original *qGS10* region. The *qGL10.1* was located in the upper region RM6704–RM3773, shown to affect grain length only. The *qGS10.1* was located within a 207.1-kb interval flanked by InDel markers Te20811 and Te21018, having a stable and relatively high effect on all the three traits analyzed. The *qGS10.2* was located within a 1.2-Mb interval flanked by simple sequence repeat markers RM3123 and RM6673. This QTL also affected all the three traits but the effect was inconsistent across different experiments. QTL for grain size were also detected in all the other three segregating regions.

Conclusion. Three QTL for grain size that were tightly linked on the long arm of chromosome 10 of rice were separated using NIL populations with sequential segregating regions. One of them, *qGS10.1*, had a stable and relatively high effect on grain weight, grain length and grain width, providing a good candidate for gene cloning. Another QTL, *qGS10.2*, had a significant effect on all the three traits but the effect was inconsistent across different experiments, providing an example of genotype-by-environmental interaction.

Keywords: Grain weight, Grain size, Tightly-linked, Quantitative trait locus, Rice

INTRODUCTION

Thousand grain weight (TGW) is a key component of grain yield in rice, and a trait closely related to grain length (GL) and grain width (GW) that are important traits for grain quality. These traits are all complex and inherited quantitatively. To date, causal genes for 16 quantitative trait loci (QTL) affecting these traits have been isolated. They are distributed across eight of the 12 chromosomes of rice. Two of them, *GW7/GL7* and *GS9* (Wang *et al.*, 2015a; Wang *et al.*, 2015b; Zhao *et al.*, 2018), have large effect on grain shape but no effect on TGW due to opposite allelic directions of the effects on GL and GW. Four of them, *GW2* (Song *et al.*, 2007), *GS5* (Li *et al.*, 2011), *GSE5* (Duan *et al.*, 2017) and *GW8* (Wang *et al.*, 2012), have larger effects on TGW and GW than on GL. Six others, *GL2/GS2* (Che *et al.*, 2016; Hu *et al.*, 2015), *GS3* (Fan *et al.*, 2006), *GL3.1/qGL3* (Qi *et al.*, 2012; Zhang *et al.*, 2012), *OsLG3* (Yu *et al.*, 2017), *qTGW3* (Hu *et al.*, 2018) and *GW6a* (Song *et al.*, 2015), have larger effects on TGW and GL than on GW. The remaining four, *OsLG3b* (Yu *et al.*, 2018), *GL4* (Wu *et al.*, 2017), *TGW6* (Ishimaru *et al.*, 2013) and *GLW7* (Si *et al.*, 2016), have large effects on TGW and GL but no effect on GW. These genes encode proteins that are involved in regulating cell proliferation and elongation, including phytohormones, transcriptional regulatory factors and components of pathways such as ubiquitin-proteasome, G protein signaling and MAPK signaling (Li *et al.*, 2018). These studies have substantially improved our understanding of the molecular basis of grain weight in rice, but the information is rather fragmental and more genes remain to be isolated and characterized (Zuo & Li, 2014).

In genetic analysis of agronomic traits, close linkage of QTL controlling the same trait has been frequently observed. Cloned QTL having major effects on grain weight and grain size in rice have provided clear examples. *OsLG3* and *OsLG3b* for grain length (Yu *et al.*, 2017; Yu *et al.*, 2018) were located in a 1.7-Mb region of chromosome 3, *GS5* and *GSE5* for grain width in a 1.9-Mb region of chromosome 5 (Li *et al.*, 2011; Duan *et al.*, 2017), and *TGW6* and *GW6a* for grain weight in a 0.6-Mb region of chromosome 6 (Ishimaru *et al.*, 2013; Song *et al.*, 2015). Similar results have also been reported for QTL having minor effects on these traits. Targeting at a QTL region affecting grain weight difference between two *indica* rice varieties, six minor-effect QTL were separated in a 7.1-Mb interval on chromosome 1, including *qTGW1.1a*, *qTGW1.1b*, *qTGW1.2a*, *qTGW1.2b*, *qGS1-35.2* and *qGW1-35.5* (Wang *et al.*, 2015c; Zhang *et al.*, 2016; Dong *et al.*, 2018). Assumably, validation and dissection of QTL that were previously

coarsely mapped could provide a large number of candidates for isolating individual genes controlling grain weight and grain size in rice.

Rice is a staple food for about half of the world's population. Large scale cultivation of hybrid rice has made a great contribution to ensuring the food security in China and may make contributions in many other countries as well (Yuan, 2014; Nalley et al., 2016). Minor-effect QTL is believed to play a critical role in controlling genetic variations of yield traits among commercial rice varieties and the dissection of these QTL would facilitate the development of high-yielding rice varieties (Kinoshita et al., 2017). In our previous studies, QTL analysis for grain size was performed using three recombinant inbred line populations constructed from crosses between parental lines of commercial hybrid rice. One QTL, *qGS10* conferring grain size difference between Teqing (TQ) and IRBB lines was mapped in the interval RM6100–RM228 on chromosome 10 and then validated using near isogenic lines (NILs) of the same cross (Wang et al., 2017). In the present study, NIL populations segregated in sequential order around the *qGS10* region were constructed from the TQ/IRBB52 cross and used for QTL analysis. Three tightly-linked QTL were separated. Among them, *qGS10.1* had a stable and relatively high effect on grain weight, grain length and grain width, *qGS10.2* had significant effects on all the three traits but the effects appeared to be greatly influenced by genotype-by-environmental interaction, and *qGL10.1* was shown to affect grain length only.

MATERIALS AND METHODS

Rice materials

A total of 12 populations of rice (*Oryza sativa* L.) were used (Table 1). As illustrated in Fig. 1 and described below, these populations were derived from two residual heterozygous (RH) plants of the *indica* rice cross TQ/IRBB52, namely ZC9 and Ti52-1. ZC9 was an F₉ plant carrying four heterozygous segments, including RM6704–RM3773 on chromosome 10 and three others on chromosomes 1, 9 and 11 (Fig. 2). Ti52-1 was an F₇ plant carrying one heterozygous segment, *i.e.*, RM25766–RM228 on chromosome 10. The intervals RM6704–RM3773 and RM25766–RM228 are adjacent and jointly covered the RM6100–RM228 region previously mapped for *qGS10* (Wang et al., 2017). Two populations were constructed and used for QTL mapping. One consisted of 203 S_{1,2} families derived from ZC9, and the other comprised 171 S₁ plants produced from Ti52-1 (Table 1).

The other ten populations used for QTL mapping were all derived from Ti52-1. Five F₉

plants with sequential heterozygous regions covering RM25766–RM228 were selected from progenies of Ti52-1. They were selfed to produce five new S_1 populations. The number of plants in each population ranged from 172 to 343 (Table 1). In each population, non-recombinant homozygotes were selected and selfed. Five NIL populations in $F_{10:11}$ were established, in which the numbers of NILs having the same genotype ranged from 28 to 38 (Table 1).

Field trial and phenotypic evaluation

The field experiments were conducted at the experimental stations of the China National Rice Research Institute located in either Hangzhou, Zhejiang Province, or Lingshui, Hainan Province, China. The plants were grown with 16.7 cm between plants and 26.7 cm between rows.

The six S_1 populations were grown without replication and the plants were harvested individually. The remaining six populations, including one $S_{1:2}$ population and five NIL populations, were tested using a randomized complete block design with two replications. Twelve plants per line were planted in each row. The middle five plants were harvested. Measurement of TGW, GL and GW in all the experiments followed the method of *Zhang et al. (2016)*.

DNA marker analysis

For the ZC9 population, marker data and genetic maps have been available (*Sun et al., 2018*). For the other populations, a total of 12 DNA markers were used, including five simple sequence repeat (SSR) and seven InDel markers. The SSRs were selected from the Gramene database (www.gramene.org), while the InDels (Table 2) were developed based on the sequence differences between TQ and IRBB52. DNA extraction and PCR amplification followed the method of *Zheng et al. (1995)* and *Chen et al. (1997)*, respectively.

Data analysis

Mapmarker/Exp 3.0 was performed to calculate the genetic distance which was presented in centiMorgan (cM) using the Kosambi function (*Lander et al., 1987*). For the six S_1 populations and the ZC9 $S_{1:2}$ population, QTL analysis was performed with the inclusive composite interval mapping (ICIM) using the BIP (QTL mapping in the biparental populations) functionality of QTL IciMapping 4.1 (*Meng et al., 2015*). LOD thresholds were calculated with 1000 permutation tests ($P < 0.05$) and used to declare a putative QTL. For the five NIL populations, SAS procedure GLM (*SAS Institute Inc 1999*) was used to determine phenotypic differences in each population. A mixed model GENOTYPE + LINE (GENOTYPE) + REP +

GENOTYPE*REP was applied, in which LINE (GENOTYPE) was defined as a random effect and used as the error term to test GENOTYPE differences (Dai *et al.*, 2008). Additive effect and the proportion of phenotypic variance explained (R^2) were estimated with the same model. QTL were designated following the rule proposed by McCouch and CGSNL (2008).

RESULTS

QTL for grain size detected in the ZC9 and Ti52-1 populations

The ZC9 S_{1:2} population was segregated in the interval RM6704–RM3773 that covered the upper portion of the *qGS10* region, and in three other intervals (Fig. 2). All the four regions were found to have significant effects on one or two of the three grain-size traits analyzed (Table 3). In the interval RM6704–RM3773 on chromosome 10, the effects were significant on GL but non-significant on the other two traits. This QTL explained 9.00 % of the phenotypic variance and the IRBB52 allele increased GL by 0.020 mm. The *qGL1* and *qGW1* associated with RM12210 on chromosome 1 had R^2 values of 32.71 and 5.84 %, respectively, with the IRBB52 allele increased GL by 0.041 mm and decreased GW by 0.007 mm. The *qTGW9* and *qGW9* in the interval RM219–RM1896 on chromosome 9 had R^2 values of 19.15 and 7.42 %, respectively, with the IRBB52 allele increased TGW by 0.16 g and GW by 0.007 mm. The *qTGW11* and *qGW11* in the interval RM224–RM5926 on chromosome 11 had R^2 values of 13.81 and 31.69 %, respectively, with the IRBB52 allele decreased TGW by 0.14 g and GW by 0.016 mm.

The Ti52-1 population was segregating in the interval RM25766–RM228 only, which covered the lower portion of the *qGS10* region (Fig. 2). This region was found to have significant effects on all the three grain-size traits analyzed (Table 3). The QTL effects contributed 20.15–36.58 % to the phenotypic variance of each trait, with the TQ allele increasing TGW, GL and GW by 0.59 g, 0.081 mm and 0.024 mm, respectively. Since *qGS10* was previously reported to affect all these three traits with the TQ allele always increasing trait values (Wang *et al.*, 2017), it is concluded that *qGS10* was located in the segregating region of the Ti52-1 population, and another QTL, *qGL10.1*, was located in an adjacent interval that was segregated in the ZC9 population (Fig. 3A).

Dissection of *qGS10* into two QTL for grain size and grain weight

For further validation and dissection of *qGS10*, five S₁ populations with sequential segregating regions covering the interval RM25766–RM228 were established (Table 1; Fig. 3B). Results of QTL analysis for TGW, GL and GW using these populations are shown in Table 4. Significant

QTL effects were detected in G10-2, G10-4 and G10-5 but not in the other two populations. In G10-2, the effects were significant for all the three traits. The TQ allele increased TGW, GL and GW by 0.19 g, 0.030 mm and 0.004 mm, respectively. In G10-4 and G10-5, significant QTL effects were detected for GL only. The enhancing alleles were derived from IRBB52 in both populations, with similar additive effects of 0.019 and 0.023 mm, and similar R^2 values of 5.11 and 3.01 %. As shown in Fig. 3B, the region segregated in G10-2 was separated from those segregated in G10-4 and G10-5, indicating that at least two QTL were responsible for the grain-size variations in these populations. One QTL was located in the segregating region of G10-2 and another QTL may be located in the common segregating region of G10-4 and G10-5. To validate these results, non-recombinant homozygotes of the five S_1 populations were identified, from which five NIL populations maintaining the original sequential segregating regions were constructed (Table 1; Fig. 3B).

Distributions of TGW, GL and GW in the five NIL populations are shown in Fig. 4. The three traits were continuously distributed in all the populations, but differentiation between the two genotypic groups was observed in four populations. Concentration of the TQ and IRBB52 homozygous lines respectively in the high- and low-value regions was evident for TGW and GL in G11-2, and for all the three traits in G11-3. The same tendency, though less obvious, was found for TGW and GW in G11-4 and G11-5. Since the segregating region of G11-3 covered the segregating regions of G11-2, G11-4 and G11-5 (Fig. 3B), these results suggest that allelic differences of the two QTL, one located in the segregating region of G11-2 and the other in the common segregating region of G11-4 and G11-5, could be the main cause of phenotypic variations in the five NIL populations.

Results of two-way ANOVA for TGW, GL and GW using the five NIL populations are presented in Table 5. In G11-1, no significant phenotypic difference was detected between the two genotypic groups, matching well to the detection of no QTL in its origin population G10-1. In G11-2, the two genotypic groups showed significant differences on each trait. The TQ allele increased TGW, GL and GW by 0.21 g, 0.032 mm and 0.004 mm, with R^2 values of 40.58, 28.55 and 3.99 %, respectively. These results were in general agreement with QTL detected in the G10-2 population from which G11-2 was originated, confirming that a QTL affecting TGW, GL and GW was located in the segregating region of G10-2 and G11-2. This QTL, designated *qGS10.1*, was mapped within the region flanked by InDel markers Te20811 and Te21018 (Fig.

3B), corresponding to a 207.1-kb region in the Nipponbare genome.

In G11-4 and G11-5 which were segregated in homozygous regions of G11-2, significant QTL effects were detected for TGW and GW with the TQ allele always increasing the trait values. The additive effects were 0.13 and 0.12 g for TGW, and 0.012 and 0.011 mm for GW. These results indicate that a QTL for TGW and GW was located in the common segregating region of G11-4 and G11-5. This QTL, designated *qGS10.2*, was mapped within the region flanked by SSR markers RM3123 and RM6673 (Fig. 3B), corresponding to a 1.2-Mb region in the Nipponbare genome. It is noted that the effect of *qGS10.2* on TGW and GW was not detected in the G10-4 and G10-5 populations from which G11-4 and G11-5 were originated. For the other trait GL, a small effect with the enhancing allele derived from IRBB52 was detected in G11-5, which was in accordance with the effects detected in G10-4 and G10-5.

For the remaining NIL population, G11-3, significant QTL effects with the enhancing allele derived from TQ were detected for all the three traits. The additive effects and R^2 values estimated for TGW and GW were higher in G11-3 than in G11-2, G11-4 and G11-5. This is reasonable because *qGS10.1* and *qGS10.2* have the same allelic direction and the segregating region of G11-3 covered both QTL.

DISCUSSION

Grain yield of F_1 hybrid rice are known to be positively correlated to both the F_1 heterosis and the parental values. Regarding phenotypic performances of the three key yield components, the highest correlation between restorer line (male parent) and F_1 hybrid was found for grain weight (Xiang *et al.*, 2016). Identification of QTL responsible for grain weight variation among important restorer lines would provide new information on understanding the genetic basis of grain yield in rice. In this study, QTL analysis using NILs derived from a cross between rice restorer lines TQ and IRBB52 resulted in the dissection of three QTL for grain weight and grain size that were tightly lined on the long arm of chromosome 10, providing new candidates for gene cloning and marker assisted selection.

No QTL for grain weight and grain size detected on chromosome 10 have been cloned, but a number of studies (Ren *et al.*, 2016; Qi *et al.* 2017; Okada *et al.*, 2018) have located QTL for these traits in the *qGS10* region. In addition, this region was associated with grain-size difference not only between restorer lines TQ and IRBB52, but also between Zhenshan 97 and Milyang 46 (Wang *et al.*, 2017) that were among the most important female and male parents of commercial

hybrid rice, respectively. One of the three QTL for grain size separated in this region, *qGS10.1*, was shown to have a stable and relatively high effect on all the three grain-size traits analyzed. Cloning of this QTL may identify an important gene controlling grain yield of modern rice varieties.

Genotype-by-environmental interaction is an important factor influencing the performance of complex traits. The effect of another QTL affecting all the three traits in this study, *qGS10.2*, appeared to be inconsistent across different experiments. In the S_1 populations G10-3 and G10-4 tested in Lingshui, this QTL showed non-significant effect on TGW and GW (Table 4). In the NIL populations G11-3 and G11-4 tested in Hangzhou, this QTL was detected for TGW and GW with the R^2 values ranging from 10.32 to 24.56 % (Table 5). Since G11-3 and G11-4 were populations consisting of homozygous lines directly produced from G10-3 and G10-4, the discrepancy is unlikely caused by differences on the genetic background. *Okada et al. (2018)* also mapped a QTL for grain weight and grain width in this region, which had a large effect in the late-maturing sub-population but showed non-significant effect in the early-maturing sub-population. They inferred that the difference was caused by the temperature difference from flowering to ripening between the two sub-populations, which was higher for the late-maturing sub-population. Similarly, a stronger effect of *OsMADS56/qHd1* on grain weight was found to be associated with a higher air temperature (*Chen et al., 2018*). The average air temperature from flowering to ripening was 23.5°C for G10-3 and G10-4, and 27.2°C for G11-3 and G11-4. This could be the main cause for the inconsistent effect of *GS10.2* observed in the present study.

Linkage drag is a problem commonly encountered in the introgression of alien genes. *Suh et al. (2011)* reported that lower spikelet fertility was associated with the introduction of the *Bph8* resistance gene from *O. australiensis* into the background of a japonica rice variety. *Yan et al. (2014)* found that transformation of the *Bt* resistance gene into *indica* rice restorer line Minghui 63 may have negative effects on grain weight and grain size, resulting in lower grain yield. One of the parental lines used in the present study, IRBB52, is a rice restorer line carrying *Xa4* and *Xa21* in the genetic background of IR24. In the ZC9 population, three regions other than the targeting region on chromosome 10 were also segregated. QTL for grain size were detected in all these three regions (Table 3), among them *qTGW11* and *qGW11* were located in a region covering the *Xa4* locus (Fig. 2). The IRBB52 allele decreased TGW and GW by 0.14 g and 0.016 mm. These results suggest that linkage drag may have occurred in the introgression of *Xa4*

from the donor parent into IR24. Fine mapping of QTL in this region may provide a solution for this problem.

CONCLUSION

Using NIL populations with sequential segregating regions jointly covering the entire interval for QTL *qGS10* mapped previously, three QTL for grain size tightly-linked on the long arm of chromosome 10 were separated. One of them, *qGS10.1*, had a stable and relatively high effect on grain weight, grain length and grain width, providing a good candidate for gene cloning. Another QTL, *qGS10.2*, had a significant effect on all the three traits but the effect was inconsistent across different experiments, providing an example of genotype-by-environmental interaction.

ABBREVIATIONS

TGW	1000-grain weight
GL	grain length
GW	grain width
QTL	quantitative trait locus
TQ	Teqing
NIL	near isogenic line
SSR	simple sequence repeat
GLM	general linear model

ADDITIONAL INFORMATION AND DECLARATIONS

Funding

This work was supported by the National Key R&D Program of China (2016YFD0101104), the National Natural Science Foundation of China (31521064), and a project of the China National Rice Research Institute (2017RG001-2).

Grant Disclosures

The following grant information was disclosed by the authors:

National Key R&D Program of China: 2016YFD0101104.

National Natural Science Foundation of China: 31521064.

Project of the China National Rice Research Institute: 2017RG001-2

298

299 **Competing Interests**

300 The authors declare there are no competing interests.

301

302 **Author Contributions**

303 Jieyun Zhuang, Shaoqing Tang and Tongmin Mou conceived and designed the experiments.

304 Yujun Zhu, Zhichao Sun, Xiaojun Niu and Jiezheng Ying performed the experiments.

305 Yujun Zhu, Yeyang Fan and Jieyun Zhuang analyzed the data.

306 Jieyun Zhuang and Yujun Zhu wrote the manuscript.

307 All authors read and approved the final manuscript.

308

309 **Data Availability**

310 The following information was supplied regarding data availability:

311 The raw data has been supplied as a Supplemental Information 1 and 2.

312

313 **REFERENCES**

314 **Che R, Tong H, Shi B, Liu Y, Fang S, Liu D, Xiao Y, Hu B, Liu L, Wang H, Zhao M, Chu**

315 **C. 2016.** Control of grain size and rice yield by GL2-mediated brassinosteroid responses.

316 *Nature Plants* **2**: 1–7 DOI 10.1038/NPLANTS.2015.195.

317 **Chen J-Y, Zhang H-W, Zhang H-L, Ying J-Z, Ma L-Y, Zhuang J-Y. 2018.** Natural variation

318 at *qHDI* affects heading date acceleration at high temperatures with pleiotropism for yield

319 traits in rice. *BMC Plant Biology* **18**: 112 DOI 10.1186/s12870-018-1330-5.

320 **Chen X, Temnykh S, Xu Y, Cho YG, McCouch SR. 1997.** Development of a microsatellite

321 framework map providing genome-wide coverage in rice (*Oryza sativa* L.). *Theoretical &*

322 *Applied Genetics* **95**: 553–567 DOI 10.1007/s001220050596.

323 **Dai W, Zhang K, Wu J, Wang L, Duan B, Zheng K, Cai R, Zhuang J. 2008.** Validating a

324 segment on the short arm of chromosome 6 responsible for genetic variation in the hull

325 silicon content and yield traits of rice. *Euphytica* **160**: 317–324 DOI 10.1007/s10681-007-

326 9501-8.

- 327 **Dong Q, Zhang ZH, Wang LL, Zhu YJ, Fan YY, Mou TM, Ma LY, Zhuang JY. 2018.**
328 Dissection and fine-mapping of two QTL for grain size linked in a 460-kb region on
329 chromosome 1 of rice. *Rice* **11**: 44 DOI 10.1186/s12284-018-0236-z.
- 330 **Duan P, Xu J, Zeng D, Zhang B, Geng M, Zhang G, Huang K, Huang L, Xu R, Ge S, Qian**
331 **Q, Li Y. 2017.** Natural variation in the promoter of *GSE5* contributes to grain size diversity
332 in rice. *Molecular Plant* **10**: 685–694 DOI 10.1016/j.molp.2017.03.009.
- 333 **Fan C, Xing Y, Mao H, Lu T, Han B, Xu C, Li X, Zhang Q. 2006.** *GS3*, a major QTL for
334 grain length and weight and minor QTL for grain width and thickness in rice, encodes a
335 putative transmembrane protein. *Theoretical & Applied Genetics* **112**: 1164–1171 DOI
336 10.1007/s00122-006-0218-1.
- 337 **Hu J, Wang Y, Fang Y, Zeng L, Xu J, Yu H, Shi Z, Pan J, Zhang D, Kang S, Zhu L, Dong**
338 **G, Guo L, Zeng D, Zhang G, Xie L, Xiong G, Li J, Qian Q. 2015.** A rare allele of *GS2*
339 enhances grain size and grain yield in rice. *Molecular Plant* **8**: 1455–1465 DOI
340 10.1016/j.molp.2015.07.002.
- 341 **Hu Z, Lu SJ, Wang MJ, He H, Sun L, Wang H, Liu XH, Jiang L, Sun JL, Xin X, Kong W,**
342 **Chu C, Xue HW, Yang J, Luo X, Liu JX. 2018.** A novel QTL *qTGW3* encodes the
343 GSK3/SHAGGY-Like kinase OsGSK5/OsSK41 that interacts with OsARF4 to negatively
344 regulate grain size and weight in rice. *Molecular Plant* **11**: 736–749 DOI
345 10.1016/j.molp.2018.03.005.
- 346 **Ishimaru K, Hirotsu N, Madoka Y, Murakami N, Hara N, Onodera H, Kashiwagi T, Ujiie**
347 **K, Shimizu B, Onishi A, Miyagawa H, Katoh E. 2013.** Loss of function of the IAA-
348 glucose hydrolase gene *TGW6* enhances rice grain weight and increase yield. *Nature*
349 *Genetics* **45**: 707–713 DOI 10.1038/ng.2612.
- 350 **Kinoshita N, Kato M, Koyasaki K, Kawashima T, Nishimura T, Hirayama Y, Takamure I,**
351 **Sato T, Kato K. 2017.** Identification of quantitative trait loci for rice grain quality and
352 yield-related traits in two closely related *Oryza sativa* L. subsp. *japonica* cultivars grown
353 near the northernmost limit for rice paddy cultivation. *Breeding Science* **67**: 191–206 DOI
354 10.1270/jsbbs.16155.
- 355 **Lander E, Green P, Abrahamson J, Barlow A, Daley M, Lincoln S, Newburg L. 1987.**
356 **MAPMAKER: an interactive computer package for constructing primary genetic maps of**

experimental and natural populations. *Genomics* **1**: 174–181 DOI 10.1016/0888-7543(87)90010-3.

Li Y, Fan C, Xing Y, Jiang Y, Luo L, Sun L, Shao D, Xu C, Li X, Xiao J, He Y, Zhang Q. 2011. Natural variation in *GS5* plays an important role in regulating grain size and yield in rice. *Nature Genetics* **43**: 1266–1269 DOI 10.1038/ng.977.

Li N, Xu R, Duan P, Li Y. 2018. Control of grain size in rice. *Plant Reproduction* **31**: 237–251 DOI 10.1007/s00497-018-0333-6.

McCouch SR, CGSNL (Committee on Gene Symbolization, Nomenclature and Linkage, rice genetics cooperative). 2008. Gene nomenclature system for rice. *Rice* **1**: 72–84 DOI 10.1007/s12284-008-9004-9.

Meng L, Li H, Zhang L, Wang J. 2015. QTL IciMapping: Integrated software for genetic linkage map construction and quantitative trait locus mapping in biparental populations. *The Crop Journal* **3**: 269–283 DOI 10.1016/j.cj.2015.01.001.

Nalley L, Tack J, Barkley A, Jagadish K, Brye Kristofor. 2016. Quantifying the agronomic and economic performance of hybrid and conventional rice varieties. *Crop Economics, Production & Management* **108**: 1514–1523 DOI 10.2134/agronj2015.0526.

Okada S, Onogi A, Iijima K, Hori K, Iwata H, Yokoyama W, Suehiro M, Yamasaki M. 2018. Identification of QTLs for grain size using a novel set of chromosomal segment substitution lines derived from Yamadanishiki in the genetic background of Koshihikari. *Breeding Science* **68**: 210–218 DOI 10.1270/jsbbs.17112.

Qi L, Sun Y, Li J, Su L, Zheng X, Wang X, Li K, Yang Q, Qiao W. 2017. Identify QTLs for grain size and weight in common wild rice using chromosome segment substitution lines across six environments. *Breeding Science* **67**: 472–482 DOI 10.1270/jsbbs.16082.

Qi P, Lin YS, Song XJ, Shen JB, Huang W, Shan JX, Zhu MZ, Jiang L, Gao JP, Lin HX. 2012. The novel quantitative trait locus *GL3.1* controls rice grain size and yield by regulating Cyclin-T1.3. *Cell Research* **22**: 1666–1680 DOI 10.1038/cr.2012.151.

Ren D, Rao Y, Huang L, Leng Y, Hu J, Mei L, Zhang G, Zhu L, Gao Z, Dong G, Guo L, Qian Q, Zeng D. 2016. Fine mapping identifies a new QTL for brown rice rate in rice (*Oryza Sativa* L.). *Rice* **9**: 4 DOI 10.1186/s12284-016-0076-7.

SAS Institute Inc. 1999. SAS/STAT User’s Guide. Cary: SAS Institute.

- Si L, Chen J, Huang X, Gong H, Luo J, Hou Q, Zhou T, Lu T, Zhu J, Shangguan Y, Chen E, Gong C, Zhao Q, Jing Y, Zhao Y, Li Y, Cui L, Fan D, Lu Y, Weng Q, Wang Y, Zhan Q, Liu K, Wei X, An K, An G, Han B. 2016. *OsSPL13* controls grain size in cultivated rice. *Nature Genetics* **48**: 447–456 DOI 10.1038/ng.3518.
- Song XJ, Huang W, Shi M, Zhu MZ, Lin HX. 2007. A QTL for rice grain width and weight encodes a previously unknown RING-type E3 ubiquitin ligase. *Nature Genetics* **39**: 623–630 DOI 10.1038/ng2014.
- Song XJ, Kuroha T, Ayano M, Furuta T, Nagai K, Komeda N, Segami S, Miura K, Ogawa D, Kmura T, Suzuki T, Higashiyama T, Yamasaki M, Mori H, Inukai Y, Wu J, Kitano H, Sakakibara H, Jacobsen SE, Ashikari M. 2015. Rare allele of a previously unidentified histone H4 acetyltransferase enhances grain weight, yield, and plant biomass in rice. *Proceedings of the National Academy of Sciences of the United States of America* **112**: 76–81 DOI 10.1073/pnas.1421127112.
- Suh J-P, Yang S-J, Jeung J-U, Pamplona A, Kim J-J, Lee J-H, Hong H-C, Yang C-I, Kim Y-G, Jena KK. 2011. Development of elite breeding lines conferring *Bph18* gene-derived resistance to brown planthopper (BPH) by marker-assisted selection and genome-wide background analysis in japonica rice (*Oryza sativa* L.). *Field Crops Research* **120**: 215–222 DOI 10.1016/j.fcr.2010.10.004.
- Sun Z, Zhu Y, Chen J, Zhang H, Zhang Z, Niu X, Fan Y, Zhuang J. 2018. Minor-effect QTL for heading date detected in crosses between *indica* rice cultivar Teqing and near isogenic lines of IR24. *The Crop Journal* **6**: 291–298 DOI 10.1016/j.cj.2018.01.002.
- Wang S, Wu K, Yuan Q, Liu X, Liu Z, Lin X, Zeng R, Zhu H, Dong G, Qian Q, Zhang G, Fu X. 2012. Control of grain size, shape and quality by *OsSPL16* in rice. *Nature Genetics* **44**: 950–955 DOI 10.1038/ng.2327.
- Wang S, Li S, Liu Q, Wu K, Zhang J, Wang S, Wang Y, Chen X, Zhang Y, Gao C, Wang F, Huang H, Fu X. 2015a. The *OsSPL16-GW7* regulatory module determines grain shape and simultaneously improves rice yield and grain quality. *Nature Genetics* **47**: 949–954 DOI 10.1038/ng.3352.
- Wang Y, Xiong G, Hu J, Jiang L, Yu H, Xu J, Fang Y, Zeng L, Xu E, Xu J, Ye W, Meng X, Liu R, Chen H, Jing Y, Wang Y, Zhu X, Li J, Qian Q. 2015b. Copy number variation at the *GL7* locus contributes to grain size diversity in rice. *Nature Genetics* **47**: 944–949 DOI

10.1038/ng.3346.

- 418
- 419 **Wang LL, Chen YY, Guo L, Zhang HW, Fan YY, Zhuang JY. 2015c.** Dissection of
- 420 *qTGW1.2* to three QTLs for grain weight and grain size in rice (*Oryza sativa* L.). *Euphytica*
- 421 **202:** 119–127 DOI 10.1007/s10681-014-1237-7.
- 422 **Wang Z, Chen JY, Zhu YJ, Fan YY, Zhuang JY. 2017.** Validation of *qGS10*, a quantitative
- 423 trait locus for grain size on the long arm of chromosome 10 in rice (*Oryza sativa* L.).
- 424 *Journal of Integrative Agriculture* **16:** 16–26 DOI 10.1016/S2095-3119(16)61410-7.
- 425 **Wu W, Liu X, Wang M, Meyer RS, Luo X, Ndjiondjop MN, Tan L, Zhang J, Wu J, Cai H,**
- 426 **Sun C, Wang X, Wing RA, Zhu Z. 2017.** A single-nucleotide polymorphism causes
- 427 smaller grain size and loss of seed shattering during African rice domestication. *Nature*
- 428 *Plants* **3:** 17064 DOI 10.1038/nplants.2017.64.
- 429 **Xiang C, Zhang H, Wang H, Wei S, Fu B, Xia J, Li Z, Gao Y, Ye G. 2016.** Dissection of
- 430 heterosis for yield and related traits using populations derived from introgression lines in
- 431 rice. *The Crop Journal* **4:** 468–478 DOI 10.1016/j.cj.2016.05.001.
- 432 **Yan B, Liu R, Li Y, Wang Y, Gao G, Zhang Q, Liu X, Jiang G, He Y. 2014.** QTL analysis on
- 433 rice grain appearance quality, as exemplifying the typical events of transgenic or
- 434 backcrossing breeding. *Breeding Science* **64:** 231–239 DOI 10.1270/jsbbs.64.231.
- 435 **Yu J, Xiong H, Zhu X, Zhang H, Li H, Miao J, Wang W, Tang Z, Zhang Z, Yao G, Zhang**
- 436 **Q, Pan Y, Wang X, Rashid MAR, Li J, Gao Y, Li Z, Yang W, Fu X, Li Z. 2017.** *OsLG3*
- 437 contributing to rice grain length and yield was mined by Ho-LAMap. *BMC Biology* **15:** 28
- 438 DOI 10.1186/s12915-017-0365-7.
- 439 **Yu J, Miao J, Zhang Z, Xiong H, Zhu X, Sun X, Pan Y, Liang Y, Zhang Q, Rehman RMA,**
- 440 **Li J, Zhang H, Li Z. 2018.** Alternative splicing of *OsLG3b* controls grain length and yield
- 441 in japonica rice. *Plant Biotechnology Journal* **16:** 1667–1678 DOI 10.1111/pbi.12903.
- 442 **Yuan L-P. 2014.** Development of hybrid rice to ensure food security. *Rice Science* **21:** 1–2 DOI
- 443 10.1016/S1672-6308(13)60167-5.
- 444 **Zhang X, Wang J, Huang J, Lan H, Wang C, Yin C, Wu Y, Tang H, Qian Q, Li J, Zhang**
- 445 **H. 2012.** Rare allele of *OsPPKL1* associated with grain length causes extra-large grain and
- 446 a significant yield increase in rice. *Proceedings of the National Academy of Sciences of the*
- 447 *United States of America* **109:** 21534–21539 DOI 10.1073/pnas.1219776110.

- 448 **Zhang HW, Fan YY, Zhu YJ, Chen JY, Yu SB, Zhuang JY. 2016.** Dissection of the
- 449 *qTGW1.1* region into two tightly-linked minor QTLs having stable effects for grain weight
- 450 in rice. *BMC Genetics* **17**: 98 DOI 10.1186/s12863-016-0410-5.
- 451 **Zhao DS, Li QF, Zhang CQ, Zhang C, Yang QQ, Pan LX, Ren XY, Lu J, Gu MH, Liu QQ.**
- 452 **2018.** GS9 acts as a transcriptional activator to regulate rice grain shape and appearance
- 453 quality. *Nature Communications* **9**: 1240 DOI 10.1038/s41467-018-03616-y.
- 454 **Zheng KL, Huang N, Bennett J, Khush GS. 1995.** PCR-based marker-assisted selection in rice
- 455 breeding. *IRRI Discussion Paper Series No.12*. Manila: International Rice Research
- 456 Institute.
- 457 **Zuo J, Li J. 2014.** Molecular genetic dissection of quantitative trait loci regulating rice grain
- 458 size. *Annual Review of Genetics* **48**: 99–118 DOI 10.1146/annurev-genet-120213-092138.

Figure 1

Development of the rice populations used in this study. NIL, near isogenic line

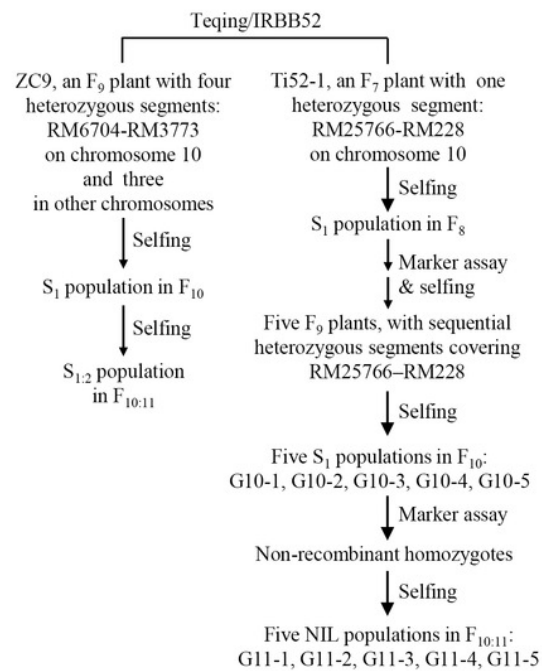


Figure 2

Heterozygous regions of the residual heterozygous plants ZC9 and Ti52-1

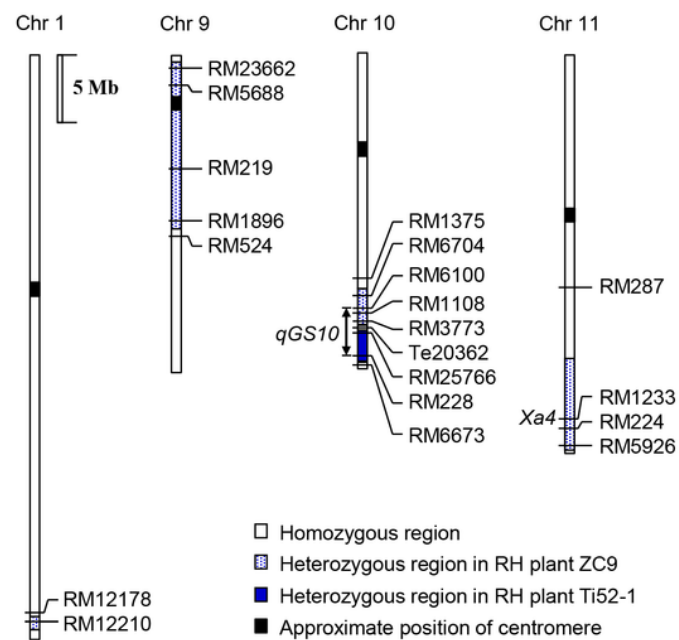


Figure 3

Genotypic composition of the rice populations in the target region on chromosome 10

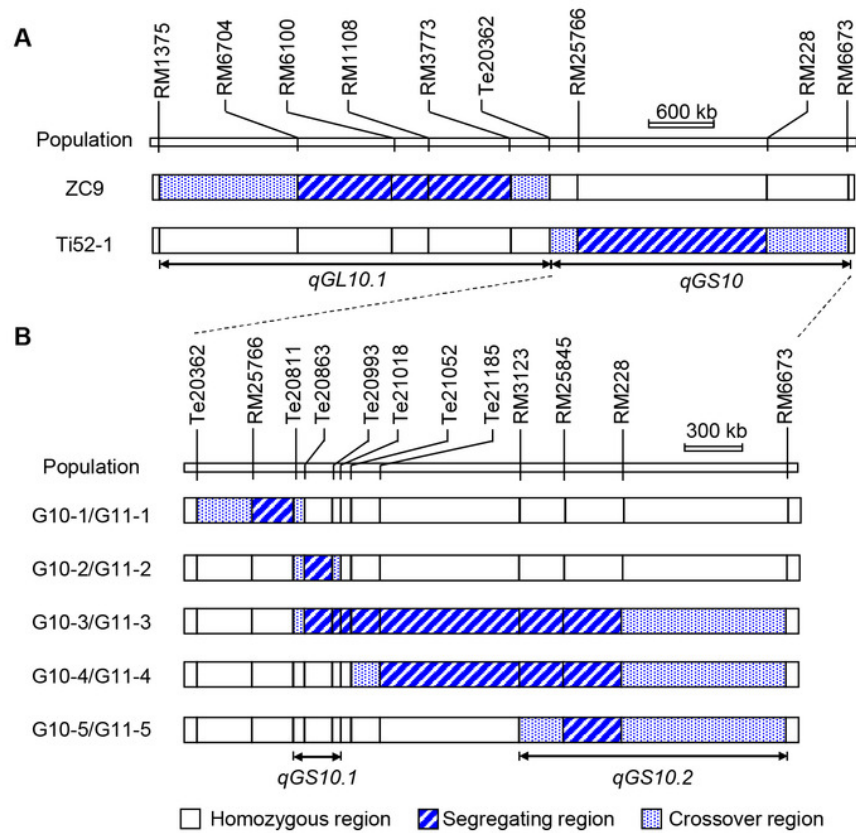


Figure 4

Distributions of 1000-grain weight, grain length and grain width in the five NIL populations

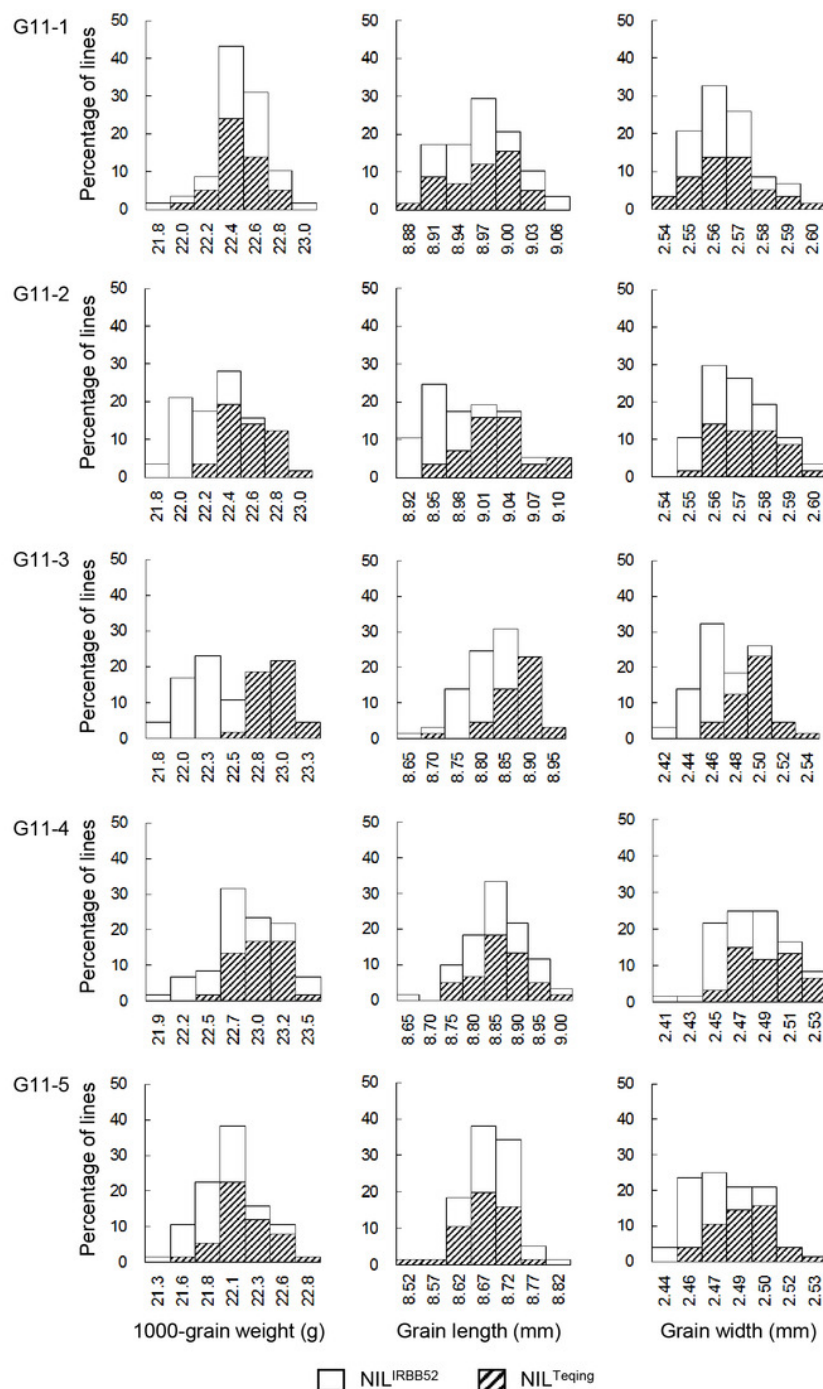


Table 1 (on next page)

Rice populations and field experiments

1 **Table 1 Rice populations and field experiments.**

Population			Segregating regions on chromosome 10	Sample	Location and growth period
Name	Type	Generation			
For validation of <i>GS10</i>					
ZC9	S _{1:2}	F _{10:11}	RM6704–RM3773	203 lines	HZ: May–Sep. 2017
Ti52-1	S ₁	F ₈	RM25766–RM228	171 plants	LS: Dec. 2015–Apr. 2016
For dissection of <i>GS10</i>					
G10-1	S ₁	F ₁₀	RM25766–Te20811	278 plants	LS: Dec. 2016–Apr. 2017
G10-2	S ₁	F ₁₀	Te20863–Te20993	172 plants	LS: Dec. 2016–Apr. 2017
G10-3	S ₁	F ₁₀	Te20863–RM228	289 plants	LS: Dec. 2016–Apr. 2017
G10-4	S ₁	F ₁₀	Te21185–RM228	292 plants	LS: Dec. 2016–Apr. 2017
G10-5	S ₁	F ₁₀	RM25845–RM228	343 plants	LS: Dec. 2016–Apr. 2017
G11-1	NIL	F _{10:11}	RM25766–Te20811	29 : 29 lines	HZ: May–Sep. 2017
G11-2	NIL	F _{10:11}	Te20863–Te20993	29 : 28 lines	HZ: May–Sep. 2017
G11-3	NIL	F _{10:11}	Te20863–RM228	30 : 35 lines	HZ: May–Sep. 2017
G11-4	NIL	F _{10:11}	Te21185–RM228	30 : 30 lines	HZ: May–Sep. 2017
G11-5	NIL	F _{10:11}	RM25845–RM228	38 : 38 lines	HZ: May–Sep. 2017

2 **Notes.**

3 NIL, near isogenic line; HZ, Hangzhou, Zhejiang Province; LS, Lingshui, Hainan Province. For the five NIL
4 populations, numbers of NILs carrying the Teqing and IRBB52 homozygous segments are indicated before and after
5 the colon, respectively.

6

Table 2(on next page)

Polymorphic markers developed and used in this study

1 **Table 2 Polymorphic markers developed and used in this study.**

Name	Forward primer (5'-3')	Reverse primer (5'-3')
Te20362	TCTACCCTCACCTCGCGTA	TCCATTTCTAATCCACGACCT
Te20811	ATGGAGAAGTAGCAGAGTACATT	TGGATCATCAAAGGCTCACAAA
Te20863	GCCGCCTCTACGAGTT	AAAATCACCCGATTACCACAG
Te20993	AAAATTTAACTTCTGCATGTTG	TCGAGCTTGCATGTCATC
Te21018	GCTTCTAAACTGCTAACAGGT	GTCATTACAATTGCACATAGGAG
Te21052	TCTGAATATTAGCATAGCCGAGT	CTTTTCCTGGGTATATGGAAC
Te21185	ACCGCCGATGACATGC	TCTTCTTCGATCGGGTC

2

Table 3(on next page)

QTL for TGW, GL and GW detected in the ZC9 and Ti52-1 populations

Table 3 QTL for TGW, GL and GW detected in the ZC9 and Ti52-1 populations.

Population	Segregating region		Trait	QTL	LOD	A	D	R ² (%)
	Chr	Interval						
ZC9	1	RM12210	GL	<i>qGL1</i>	19.1	0.041	-0.007	32.71
			GW	<i>qGW1</i>	4.5	-0.007	-0.001	5.84
	9	RM219-RM1896	TGW	<i>qTGW9</i>	10.5	0.16	-0.05	19.15
			GW	<i>qGW9</i>	5.6	0.007	-0.004	7.42
	10	RM6100-RM1108	GL	<i>qGL10.1</i>	6.1	0.020	0.003	9.00
	11	RM224-RM5926	TGW	<i>qTGW11</i>	7.8	-0.14	0.023	13.81
			GW	<i>qGW11</i>	20.2	-0.016	0.003	31.69
Ti52-1	10	RM25766–RM228	TGW	<i>qTGW10</i>	10.1	-0.59	-0.11	24.84
			GL	<i>qGL10.2</i>	16.7	-0.081	0.011	36.58
			GW	<i>qGW10.2</i>	8.3	-0.024	-0.003	20.15

Notes.

TGW, 1000-grain weight (g); GL, grain length (mm); GW, grain width (mm); Chr, chromosome; A, additive effect of replacing a Teqing allele with an IRBB52 allele; D: Dominance effect; R², proportion of phenotypic variance explained by the QTL effect. QTL were designated following the rule proposed by *McCouch and CGSNL (2008)*.

Table 4(on next page)

QTL for TGW, GL and GW detected in five S_1 populations

1 **Table 4 QTL for TGW, GL and GW detected in five S₁ populations.**

Population	Segregating region	Trait	LOD	<i>A</i>	<i>D</i>	<i>R</i> ² (%)
G10-1	RM25766–Te20811	TGW	n.s.			
		GL	n.s.			
		GW	n.s.			
G10-2	Te20863–Te20993	TGW	14.6	-0.19	0.66	32.09
		GL	28.6	-0.030	0.140	53.10
		GW	8.5	-0.004	0.035	20.12
G10-3	Te20863–RM228	TGW	n.s.			
		GL	n.s.			
		GW	n.s.			
G10-4	Te21185–RM228	TGW	n.s.			
		GL	2.7	0.019	0.023	5.11
		GW	n.s.			
G10-5	RM25845–RM228	TGW	n.s.			
		GL	2.2	0.023	-0.003	3.01
		GW	n.s.			

2 **Notes.**

3 TGW, 1000-grain weight (g); GL, grain length (mm); GW, grain width (mm); *A*, additive effect of replacing a Teqing
 4 allele with an IRBB52 allele; *D*, dominance effect; *R*², proportion of phenotypic variance explained by the QTL effect;
 5 n.s., not significant.

6

Table 5(on next page)

QTL for TGW, GL and GW detected in five NIL populations

1 **Table 5 QTL for TGW, GL and GW detected in five NIL populations.**

Name	Segregating region	Trait	Phenotypic mean		<i>P</i>	<i>A</i>	<i>R</i> ² (%)	QTL segregated
			NIL ^{TQ}	NIL ^{IRBB52}				
G11-1	RM25766–Te20811	TGW	22.37 ± 0.18	22.36 ± 0.25	0.9593			No QTL
		GL	8.953 ± 0.041	8.956 ± 0.044	0.7746			
		GW	2.560 ± 0.015	2.559 ± 0.011	0.6110			
G11-2	Te20863–Te20993	TGW	22.46 ± 0.21	22.03 ± 0.19	<0.0001	-0.21	40.58	<i>qGS10.1</i>
		GL	9.009 ± 0.041	8.946 ± 0.038	<0.0001	-0.032	28.55	
		GW	2.568 ± 0.013	2.561 ± 0.012	0.0309	-0.004	3.99	
G11-3	Te20863–RM228	TGW	22.80 ± 0.16	22.06 ± 0.23	<0.0001	-0.37	63.80	<i>qGS10.1+qGS10.2</i>
		GL	8.845 ± 0.046	8.767 ± 0.045	<0.0001	-0.039	27.34	
		GW	2.485 ± 0.019	2.446 ± 0.018	<0.0001	-0.020	40.55	
G11-4	Te21185–RM228	TGW	22.89 ± 0.25	22.63 ± 0.41	<0.0001	-0.13	17.59	<i>qGS10.2</i>
		GL	8.839 ± 0.058	8.823 ± 0.075	0.4628			
		GW	2.483 ± 0.021	2.460 ± 0.024	<0.0001	-0.012	24.56	
G11-5	RM25845–RM228	TGW	22.04 ± 0.27	21.80 ± 0.28	<0.0001	-0.12	10.32	<i>qGS10.2</i>
		GL	8.645 ± 0.054	8.664 ± 0.046	0.0356	0.010	2.29	
		GW	2.480 ± 0.017	2.459 ± 0.017	<0.0001	-0.011	17.51	

2 **Notes.**

3 TGW, 1000-grain weight (g); GL, grain length (mm); GW, grain width (mm); *A*, additive effect of replacing a Teqing allele with
 4 an IRBB52 allele; *R*², proportion of phenotypic variance explained by the QTL effect. NIL^{TQ} and NIL^{IRBB52} are near-isogenic lines
 5 with Teqing and IRBB52 homozygous genotypes in the segregating region, respectively.