

It's a matter of design - how pitfall trap design affects trap samples and possible predictions

Fabian A Boetzl ^{Corresp., 1}, Elena Ries ², Gudrun Schneider ¹, Jochen Krauss ¹

¹ Department of Animal Ecology and Tropical Biology, Biocenter, University of Würzburg, Am Hubland, Würzburg, Germany

² Regierungspräsidium Karlsruhe, Referat 56 - Naturschutz und Landschaftspflege, Karlsruhe, Germany

Corresponding Author: Fabian A Boetzl

Email address: fabian.boetzl@uni-wuerzburg.de

Background. Pitfall traps are commonly used to assess ground dwelling arthropod communities. The effects of different pitfall trap designs on the trapping outcome are poorly investigated however they might affect conclusions drawn from pitfall trap data greatly.

Methods. We tested four pitfall trap types which have been used in previous studies for their effectiveness: a simple type, a faster exchangeable type with an extended plastic rim plate and two types with guidance barriers (V- and X shaped). 20 Traps were active for 10 weeks and emptied biweekly resulting in 100 trap samples.

Results. Pitfall traps with guidance barriers were up to five times more effective than simple pitfall traps and trap samples resulted in more similar assemblage approximations. Pitfall traps with extended plastic rim plates did not only perform poorly but also resulted in distinct carabid assemblages with less individuals of small species and a larger variation.

Discussion. Due to the obvious trait filtering and resulting altered assemblages, we suggest not to use pitfall traps with extended plastic rim plates. In comprehensive biodiversity inventories, a smaller number of pitfall traps with guidance barriers and a larger number of spatial replicates is of advantage, while due to comparability reasons, the use of simple pitfall traps will be recommended in most other cases.

Title: It's a matter of design – how pitfall trap design affects trap samples and possible predictions

Authors: Fabian A. Boetzl^{1*}, Elena Ries², Gudrun Schneider¹, Jochen Krauss¹

¹ Department of Animal Ecology and Tropical Biology, Biocenter, University of Würzburg, Am Hubland, Würzburg, Germany

² Regierungspräsidium Karlsruhe, Referat 56 - Naturschutz und Landschaftspflege, Karlsruhe

E-mail Fabian A. Boetzl: fabian.boetzl@uni-wuerzburg.de

ORCID: <https://orcid.org/0000-0001-5121-3370>

E-mail Elena Ries: Elena.Ries@rpk.bwl.de

E-mail Gudrun Schneider: schneider-gudrun@gmx.net

E-mail Jochen Krauss: j.krauss@uni-wuerzburg.de

ORCID: <https://orcid.org/0000-0003-2304-9117>

*Corresponding author. Fabian A. Boetzl, E-mail address: fabian.boetzl@uni-wuerzburg.de,

Phone: 0049-(0)931 31-88795, Fax: 0049- (0)931 31-88795-0.

Running title: Comparison between pitfall trap types

Word count total: 3972

Word count abstract: 211

Number of figures / tables: 4 / 2

Number of references: 35

Summary

Background. Pitfall traps are commonly used to assess ground dwelling arthropod communities. The effects of different pitfall trap designs on the trapping outcome are poorly investigated however they might affect conclusions drawn from pitfall trap data greatly.

Methods. We tested four pitfall trap types which have been used in previous studies for their effectiveness: a simple type, a faster exchangeable type with an extended plastic rim plate and two types with guidance barriers (V- and X shaped). 20 Traps were active for 10 weeks and emptied biweekly resulting in 100 trap samples.

Results. Pitfall traps with guidance barriers were up to five times more effective than simple pitfall traps and trap samples resulted in more similar assemblage approximations. Pitfall traps with extended plastic rim plates did not only perform poorly but also resulted in distinct carabid assemblages with less individuals of small species and a larger variation.

Discussion. Due to the obvious trait filtering and resulting altered assemblages, we suggest not to use pitfall traps with extended plastic rim plates. In comprehensive biodiversity inventories, a smaller number of pitfall traps with guidance barriers and a larger number of spatial replicates is of advantage, while due to comparability reasons, the use of simple pitfall traps will be recommended in most other cases.

Introduction

Proposed nearly a century ago, pitfall traps remain one of the most commonly applied sampling methods in ecological field studies and are widely used for the assessment of ground dwelling arthropod taxa which are of high importance in modern ecosystem functioning research (Brown & Matthews 2016). Although the limitations of pitfall traps in respect to trait filtering and reflecting diversity and abundances in a habitat appropriately have been intensively discussed, the method is still the best standardized and comparable approach to study ground dwelling arthropods and due to comparative low handling time allows for sufficient replication (Driscoll 2010; Kotze et al. 2011).

Different features of pitfall trap designs have undergone review and research over the last decades in order to improve and standardize trap designs: colour of traps (Buchholz et al. 2010), the presence and colour of rain covers (Buchholz & Hannig 2009; Csázár et al. 2018), sampling intervals (Schirmel et al. 2010), spatial distribution (Ward et al. 2001), different preservatives (Schmidt et al. 2006; Skvarla et al. 2014) as well as pitfall trap diameters and the use of funnels (Csázár et al. 2018; Lange et al. 2011). A recent meta-analysis by Brown & Matthews (2016) discussed many pitfall trap parameters (diameter, depth, colour, rain covers, preservatives and the use of funnels) and even proposed a standardized trap design. However, the authors did not consider additions to pitfall trap designs such as extended rim plates or guidance barriers although these have been used in previous studies.

In a conventional simple pitfall trap as proposed by the pioneers Dahl (1896), Barber (1931) and Greenslade (1964) which is basically a container sunk in the soil, a large proportion of ground dwelling beetle species occurring in a habitat will not be detected with sufficient certainty as

they are comparatively rare in assemblages (Driscoll 2010). To overcome this limitation without increasing the sampling effort and workload, guidance barrier pitfall traps have been introduced. The use of guidance barriers is meant to increase capture efficiency and the number of singletons which are particularly important in conservation studies where complete biodiversity inventories are desired (Hansen & New 2005). However, only few studies investigated the actual effect of guidance barriers on pitfall trap catches and these studies suffered from low sample sizes and unbalanced sampling efforts with a different number of pitfall traps used in the studied pitfall trap designs (Hansen & New 2005; Winder et al. 2001). Moreover, guidance barrier pitfall traps are not commonly used in applied research (but see Hossain et al. (2002) and Schneider et al. (2016)). To our knowledge, the effects of barriers on assemblages or traits have so far not been investigated at all.

To reduce handling time in the field as well as the so called ‘digging in effects’ (Digweed et al. 1995; Greenslade 1973), pitfall traps with extended PVC rim plates screwed on top of a pitfall trap glass jar have been designed. With this design, hardly any digging or filling of gaps between the pitfall trap and the surrounding soil is needed in the process of exchanging pitfall trap containers and therefore handling time and the release of soil CO₂ are reduced. The latter is known to increase ground dwelling arthropod activity and could therefore affect pitfall trap catches and lead to an overestimation of activity densities (Joosse & Kapteijn 1968; Schirmel et al. 2010). Another advantage of this design is the enhanced standardization of the transition between the pitfall trap and surrounding soil. However, it is unknown how these traps perform in comparison with simple pitfall traps and whether the extended plastic rim plate affects resulting ground dwelling arthropod assemblages.

88 In this study, we investigate the effects of different pitfall trap designs on the catches of the three
 89 most commonly studied ground dwelling arthropod taxa (carabid beetles, staphylinid beetles and
 90 spiders) and possible effects on assemblage structure and trait filtering in carabid beetles.

91

Materials and methods

Study design

The study was performed on a semi-natural meadow with hedgerows near the Biocenter of the University of Würzburg in central Germany (49.779416° N, 9.973360° E). On this meadow five plots of each four pitfall traps were established. The five plots always consisted of four different pitfall trap designs:

- i. Conventional simple pitfall traps (Fig 1 A)
- ii. Pitfall traps with a squared extended PVC rim plate screwed on top of the glass jar used as pitfall trap for avoidance of digging in effects and easier exchange (10 x 10 cm²; diameter 7 cm; Fig 1 B)
- iii. V-shaped guidance barrier pitfall traps using two 75 cm long metal barriers (height: 7 cm, angle: 90°, proposed by Smith (1976); Fig 1 C)
- iv. X-shaped guidance barrier pitfall traps using four 75 cm long metal barriers (height: 7 cm angle: 90°, proposed by Morrill et al. (1990); Fig 1 D)

The minimum distance between plots was 45 m while the pitfall traps within a plot were placed in a row and separated from each other by 10 m to minimize possible detrimental effects of neighbouring pitfall traps on pitfall trap catches. All pitfall traps were located 2 m apart from an adjacent hedgerow to make trap samples comparable.

Data collection

Pitfall traps were set up at the 13th March 2012 and emptied biweekly until the 22nd May 2012 which results in 100 trap samples (5 plots x 4 pitfall traps per plot x 5 sampling intervals). As

pitfall trap containers, we used conventional glass honey jars (height: 9 cm, diameter: 7.5 cm, transparent) filled with 200 ml 3 parts water with 1 part ethylene glycol (automobile antifreeze, H. Kerndl GmbH) mixture with odourless detergent as trapping liquid and preservative in each pitfall trap design. Pitfall traps were covered by metal roofs (25 x 25 cm², approximately 10 cm above ground) to protect against flooding. To minimize small vertebrate bycatch, all traps except for the X-shaped guidance barrier type were additionally covered by a wire cross (length: 10 cm, width: 2 mm; Fig 1B).

Pitfall trap samples were sorted for carabid beetles (Carabidae), rove beetles (Staphylinidae) and spiders (Araneae). All individuals from these taxa were counted and all carabid beetles were identified to species level following Müller-Motzfeld (2006). Carabid body size was obtained from the online database ‘carabids.org’ (Homburg et al. 2014).

Statistical analyses

All statistical analyses were performed in R 3.3.1 for Windows (R Development Core Team 2016).

For all analyses the pitfall trap samples of the same plot and pitfall trap design were pooled over all five sampling intervals to account for phenological shifts in the assemblages and reduce the influence of outliers (Kotze et al. 2011; Williams et al. 2010).

We used linear mixed effects models (LMER; using ‘lmer’ from the package lme4 (Bates et al. 2015)) to analyse the effects of pitfall trap type on the response variables ‘carabid species richness’, ‘carabid beetle activity density’, ‘staphylinid beetle activity density’, ‘spider activity density’, the ‘proportion of small (< 6 mm) carabid beetles’, the ‘proportion of large (> 10 mm) carabid beetles’ and ‘carabid beetle community weighted mean body size’. Activity densities

139 were square root transformed to account for heteroscedasticity. All LMERS contained ‘plot ID’
 140 as a random effect to account for the nested design and were analysed using the command
 141 ‘anova’ (type II sums of squares, Kenward-Roger approximation of denominator degrees of
 142 freedom) from the package ‘lmerTest’ (Kuznetsova et al. 2017) and subsequent Tukey-HSD
 143 posthoc tests (‘HSD.test’ command from the package agricolae (De Mendiburu 2016)). All
 144 models met the model assumptions for linear mixed effects models. All response variables were
 145 tested for spatial autocorrelation using the ‘Moran.I’ command from the package ape (Paradis et
 146 al. 2004) but no spatial autocorrelation was detected.

147 Additionally, we compared the resulting carabid assemblages (transformed to proportion data) in
 148 a NMDS analysis based on Bray-Curtis dissimilarities using the ‘metaMDS’ command (package
 149 ‘vegan’ (Oksanen et al. 2013)). The NMDS fit was tested for significant differences between
 150 pitfall trap designs in a PERMANOVA (‘adonis’ command). To compare the capture efficiency
 151 of the different pitfall trap designs we calculated species accumulation curves using the
 152 ‘specaccum’ function (including 95% confidence intervals).

Results

On the five plots, a total of 655 carabid beetles from 42 species, as well as 626 staphylinid beetles and 4557 spiders were trapped over the course of the five sampling intervals (Tables 1 & 2).

Activity densities of all three investigated taxa were at least three times higher in the pitfall traps with X-shaped guidance barriers compared to simple pitfall traps and lowest in the pitfall traps with extended PVC rim plate (not significant in carabid beetles; Table 1; Fig. 2). The pitfall traps with V-shaped guidance barriers caught more carabid beetles and spiders than the simple ones but less than the pitfall traps with X-shaped guidance barriers in all three taxa (carabid beetles: LMER: $F_{3,12}= 69.0$, $p < 0.001$; Fig. 2 A; staphylinid beetles: LMER: $F_{3,12}= 35.8$, $p < 0.001$; Fig. 2 B; spiders: LMER: $F_{3,12}= 99.7$, $p < 0.001$; Fig. 2 C)

The carabid assemblages in the pitfall trap samples of the pitfall trap designs using guidance barriers had approximately twice as many species than the assemblages in the two remainder types (LMER: $F_{3,12}= 20.6$, $p < 0.001$; Fig. 3 A). The pitfall traps with extended PVC rim plate caught significantly less small species (< 6 mm; LMER: $F_{3,12}= 12.3$, $p < 0.001$) and more large species (> 10 mm; LMER: $F_{3,12}= 4.38$, $p = 0.027$) which resulted in a larger community weighted mean body size than in the other pitfall trap designs (LMER: $F_{3,12}= 69.0$, $p < 0.001$; Fig. 3 B).

The NMDS ordination (stress 0.18) showed considerably less variation among the very similar carabid assemblages in the pitfall traps with guidance barriers while carabid assemblages in the pitfall trap designs without guidance barriers showed larger variation between plots. Pitfall trap design influenced the trapped assemblages significantly (PERMANOVA: 9999 permutations,

175 $F_{3,19} = 2.68$, $p < 0.001$) as the pitfall traps with extended PVC rim plates had rather different
 176 assemblages compared to the other pitfall trap types (Fig. 4 A).
 177 The species accumulation curves indicated that using one single pitfall trap with X-shaped
 178 guidance barriers is approximately as effective as using four to five simple pitfall traps (Fig. 4B).

Discussion

We showed that the choice of pitfall trap design affects the final outcome of a study and results in different assemblage approximations even though we tested one habitat which has a finite carabid species pool and a unique assemblage structure. Pitfall trap design might therefore affect conclusions drawn from the study outcome and pitfall trap designs unsuitable for the hypotheses will result in poor results and poor management recommendations.

Pitfall traps with guidance barriers proved most effective in our study and showed coherent carabid beetle assemblage structures. These pitfall trap designs have been proposed several times in the past but have seen little use so far (Durkis & Reeves 1982; Hansen & New 2005; Winder et al. 2001). According to our results, the use of few pitfall traps with guidance barriers would be recommended over the use of many simple pitfall traps – especially when comprehensive biodiversity inventories are desired. One single pitfall trap with guidance barriers was approximately as effective as four to five simple pitfall traps in regards of species richness – therefore the use of pitfall traps with guidance barriers could spare handling time in the field and in the laboratory. The guidance barrier designs are (i) more time consuming in the construction with higher payloads in the field and (ii) at least in the X-shaped design traps need to be renewed in each sampling interval in order to exchange the trap container (a problem that could probably be overcome by revisiting the design of the guidance barriers). Nonetheless a reduced overall number of traps and overall reduced handling time subsequently saved in sample processing later on increases the efficiency. However, pitfall traps with guidance barriers need a more or less plain ground: For the study of uneven surfaces (for example rocky ground), simple pitfall traps will be more suitable and efficient. The increased visibility of guidance barrier traps could also

result in a higher rate of vandalism which is a problem in pitfall trap studies but might be minimized by using transparent barriers as used by Durkis & Reeves (1982). Moreover, as for now not many studies used pitfall traps with guidance barriers, for means of comparability between studies it will be necessary to use simple pitfall traps in many fields of ecological research.

In contrast to Winder et al. (2001), we did not find barrier pitfall trap designs to catch more carabid beetles of a certain size as community weighted mean body size and percentages of small and large carabid beetles remained approximately the same as in the simple pitfall traps. The shape of the guidance barriers only affected total activity densities and not species richness or assemblage composition – therefore, the V-shaped guidance barrier pitfall traps which have a lower impact on ecosystems as their catchment area is only a quarter of those of the X-shaped guidance barrier pitfall traps can be used in biodiversity inventories. This design has also the advantage that the guidance barriers are not covering the pitfall trap container which makes the exchange or collection of pitfall trap samples much easier and faster.

Although simple pitfall traps caught less species and fewer individuals as the pitfall traps containing guidance barriers, the resulting carabid assemblages were over all rather similar to those from the pitfall traps with guidance barriers. The remaining differences could probably be compensated by using a higher number of simple pitfall traps in habitats and situations where the use of guidance barriers is not possible.

The use of extended PVC rim plates mainly aims at reducing set up time for pitfall traps and digging-in effects. Although this method is – apart from the use of funnels in combination with a two cup system as described in Brown & Matthews (2016) – probably the most efficient in terms of handling time in the field and quite good for standardizing the transition between surrounding

226 soil an pitfall trap, it resulted in low catch rates and considerable alteration of the resulting
 227 carabid beetle assemblages in comparison to all other tested pitfall trap designs. Yet, as activity
 228 densities were not drastically different from those in the simple pitfall traps, we argue that the
 229 ‘digging in effect’ did not boost activity densities essentially in our study.

230 However, trait filtering against small sized carabid species was apparent when using extended
 231 PVC rim plates. This effect is completely contrary to the original idea of a more standardized
 232 transition between surrounding soil and pitfall trap which should help to catch more small
 233 carabid beetles as pitfall trap sampling bias due to the perception of edges is decreasing with
 234 increasing body size (Engel et al. 2017; Lang 2000). Carabid beetles most likely avoided the
 235 relatively smooth PVC surface and as smaller species would have to cover longer distances in
 236 relation to their body size, this effect results in trait filtering. It might be reduced by covering the
 237 surface with sand (fixed with spray glue) or other more natural organic substrates. For the
 238 moment, due to the reduced and size-biased catches produced by this pitfall trap design, we
 239 suggest to refrain from its use.

Conclusions

Many studies on ground dwelling predators (carabid beetles, staphylinid beetles, spiders) use pitfall traps to draw conclusions on habitat conservation and ecosystem services including functional traits of species without being aware of the bias of certain pitfall trap designs. We show that pitfall trap design not only affects species richness and activity densities but also the trait composition of the resulting assemblages. For comprehensive biodiversity inventories, we therefore recommend to use a small number of highly effective pitfall traps with overall spared handling time, as the X or V shaped barrier trap designs in our study. However, for most ecological studies the use of simple pitfall trap designs is recommended, to increase comparability to other studies. We hereby recommend to use a nested design of several simple pitfall traps per plot followed by a pooling of the data as suggested by Kotze et al. (2011) in order to get a more conclusive picture of the local assemblages. We can currently not recommend the use of pitfall traps with an extended PVC rim plate, as especially small species tend not to cross such plates.

257 **Acknowledgements**

258 We are grateful to Sascha Buchholz and two anonymous reviewers for their helpful comments on
 259 the manuscript, to the nature conservation authorities of Lower Frankonia for permits.

260

References

- Barber HS. 1931. Traps for cave-inhabiting insects. *Journal of the Elisha Mitchell Scientific Society* 46:259-266.
- Bates D, Machler M, Bolker BM, and Walker SC. 2015. Fitting Linear Mixed-Effects Models Using lme4. *Journal of Statistical Software* 67:1-48.
- Brown GR, and Matthews IM. 2016. A review of extensive variation in the design of pitfall traps and a proposal for a standard pitfall trap design for monitoring ground-active arthropod biodiversity. *Ecology and Evolution* 6:3953-3964. 10.1002/ece3.2176
- Buchholz S, and Hannig K. 2009. Do covers influence the capture efficiency of pitfall traps? *European Journal of Entomology* 106:667-671.
- Buchholz S, Jess A-M, Hertenstein F, and Schirmel J. 2010. Effect of the colour of pitfall traps on their capture efficiency of carabid beetles (Coleoptera: Carabidae), spiders (Araneae) and other arthropods. *European Journal of Entomology* 107:277-280.
- Csázár P, Torma A, Gallé-Szpisjak N, Tölgyesi C, and Gallé R. 2018. Efficiency of pitfall traps with funnels and/or roofs in capturing ground-dwelling arthropods. *European Journal of Entomology* 115:15-24.
- Dahl F. 1896. Vergleichende Untersuchungen über die Lebensweise wirbelloser Aasfresser. *Sitzungsberichte der Königlich Preussischen Akademie der Wissenschaften zu Berlin*:17-30.
- De Mendiburu F. 2016. agricolae: Statistical Procedures for Agricultural Research. R package version 1.2-4 ed.

- 283 Digweed S, Currie CR, Carcamo HA, and Spence J. 1995. Digging out the "digging-in effect" of
284 pitfall traps: Influences of depletion and disturbance on catches of ground beetles
285 (Coleoptera: Carabidae). *Pedobiologia* 39:561-576.
- 286 Driscoll DA. 2010. Few beetle species can be detected with 95% confidence using pitfall traps.
287 *Austral Ecology* 35:13-23. 10.1111/j.1442-9993.2009.02007.x
- 288 Durkis TJ, and Reeves RM. 1982. Barriers Increase Efficiency Of Pitfall Traps. *Entomological*
289 *news* 93:8-12.
- 290 Engel J, Hertzog L, Tiede J, Wagg C, Ebeling A, Briesen H, and Weisser WW. 2017. Pitfall trap
291 sampling bias depends on body mass, temperature, and trap number: insights from an
292 individual-based model. *Ecosphere* 8:23. 10.1002/ecs2.1790
- 293 Greenslade PJM. 1964. Pitfall trapping as a method for studying populations of Carabidae
294 (Coleoptera). *Journal of Animal Ecology* 33:301-310. 10.2307/2632
- 295 Greenslade PJM. 1973. Sampling ants with pitfall traps - digging-in effects. *Insectes Sociaux*
296 20:343-353. 10.1007/bf02226087
- 297 Hansen JE, and New TR. 2005. Use of barrier pitfall traps to enhance inventory surveys of
298 epigaeic Coleoptera. *Journal of Insect Conservation* 9:131-136. 10.1007/s10841-004-
299 5537-4
- 300 Homburg K, Homburg N, Schäfer F, Schuldt A, and Assmann T. 2014. Carabids.org – a
301 dynamic online database of ground beetle species traits (Coleoptera, Carabidae). *Insect*
302 *Conservation and Diversity* 7:195-205. 10.1111/icad.12045
- 303 Hossain Z, Gurr Geoff M, Wratten Steve D, and Raman A. 2002. Habitat manipulation in
304 lucerne *Medicago sativa*: arthropod population dynamics in harvested and ‘refuge’ crop
305 strips. *Journal of Applied Ecology* 39:445-454. 10.1046/j.1365-2664.2002.00729.x

- Joosse ENG, and Kapteijn JM. 1968. Activity-stimulating phenomena caused by field-disturbance in the use of pitfall-traps. *Oecologia* 1:385-392. 10.1007/bf00386692
- Kotze DJ, Brandmayr P, Casale A, Dauffy-Richard E, Dekoninck W, Koivula MJ, Lovei GL, Mossakowski D, Noordijk J, Paarmann W, Pizzolotto R, Saska P, Schwerk A, Serrano J, Szyszko J, Taboada A, Turin H, Venn S, Vermeulen R, and Zetto T. 2011. Forty years of carabid beetle research in Europe - from taxonomy, biology, ecology and population studies to bioindication, habitat assessment and conservation. *Zookeys*:55-148. 10.3897/zookeys.100.1523
- Kuznetsova A, Brockhoff PB, and Christensen RHB. 2017. lmerTest Package: Tests in Linear Mixed Effects Models. *Journal of Statistical Software* 82:1-26. 10.18637/jss.v082.i13
- Lang A. 2000. The pitfalls of pitfalls: a comparison of pitfall trap catches and absolute density estimates of epigeal invertebrate predators in Arable Land. *Anzeiger für Schädlingkunde* = *Journal of pest science* 73:99-106. 10.1007/bf02956438
- Lange M, Gossner MM, and Weisser WW. 2011. Effect of pitfall trap type and diameter on vertebrate by-catches and ground beetle (Coleoptera: Carabidae) and spider (Araneae) sampling. *Methods in Ecology and Evolution* 2:185-190. 10.1111/j.2041-210X.2010.00062.x
- Morrill WL, Lester DG, and Wrona AE. 1990. Factors Affecting Efficacy of Pitfall Traps For Beetles (Coleoptera: Carabidae and Tenebrionidae). *Journal of Entomological Science* 25:284-293. 10.18474/0749-8004-25.2.284
- Müller-Motzfeld G. 2006. Band 2: Adephaga 1: Carabidae (Laufkäfer). *Freude, H, Harde, KW, Lohse, GA & Klausnitzer, B: Die Käfer Mitteleuropas*. Berlin / Heidelberg: Spektrum-Verlag, 521.

Oksanen J, Blanchet FG, Kindt R, Legendre P, Minchin PR, O'Hara RB, Simpson GL, Solymos P, Stevens MHH, and Wagner H. 2013. vegan: Community Ecology Package. R package version 2.0-10 ed.

Paradis E, Claude J, and Strimmer K. 2004. APE: Analyses of Phylogenetics and Evolution in R language. *Bioinformatics* 20:289-290. 10.1093/bioinformatics/btg412

R Development Core Team. 2016. R: A language and environment for statistical computing. 3.3.1 ed. Vienna, Austria: R Foundation for Statistical Computing.

Schirmel J, Lenze S, Katzmann D, and Buchholz S. 2010. Capture efficiency of pitfall traps is highly affected by sampling interval. *Entomologia Experimentalis Et Applicata* 136:206-210. 10.1111/j.1570-7458.2010.01020.x

Schmidt MH, Clough Y, Schulz W, Westphalen A, and Tscharncke T. 2006. Capture efficiency and preservation attributes of different fluids in pitfall traps. *Journal of Arachnology* 34:159-162. 10.1636/t04-95.1

Schneider G, Krauss J, Boetzel FA, Fritze M-A, and Steffan-Dewenter I. 2016. Spillover from adjacent crop and forest habitats shapes carabid beetle assemblages in fragmented semi-natural grasslands. *Oecologia* 182:1141-1150. 10.1007/s00442-016-3710-6

Skvarla MJ, Larson JL, and Dowling APG. 2014. Pitfalls and preservatives: A review. *Journal of the Entomological Society of Ontario* 145:15-43.

Smith BJ. 1976. A new application in the pitfall trapping of insects. *Transactions of the Kentucky Academy of Science* 37:94 - 97.

Ward DF, New TR, and Yen AL. 2001. Effects of pitfall trap spacing on the abundance, richness and composition of invertebrate catches. *Journal of Insect Conservation* 5:47-53. 10.1023/a:1011317423622

- Williams IH, Ferguson AW, Kruus M, Veromann E, and Warner DJ. 2010. *Ground Beetles as Predators of Oilseed Rape Pests: Incidence, Spatio-Temporal Distributions and Feeding*: Springer-Verlag Berlin, Heidelberger Platz 3, D-14197 Berlin, Germany.
- Winder L, Holland JM, Perry JN, Woolley C, and Alexander CJ. 2001. The use of barrier-connected pitfall trapping for sampling predatory beetles and spiders. *Entomologia Experimentalis Et Applicata* 98:249-258. 10.1046/j.1570-7458.2001.00781.x

Figure 1

Pitfall trap designs investigated.

(A) Conventional pitfall trap, **(B)** pitfall trap with a squared PVC rim (shown without metal roof), **(C)** pitfall trap with V-shaped guidance barriers, **(D)** pitfall trap with X-shaped guidance barriers. Arrows indicate measurements of the corresponding parts.

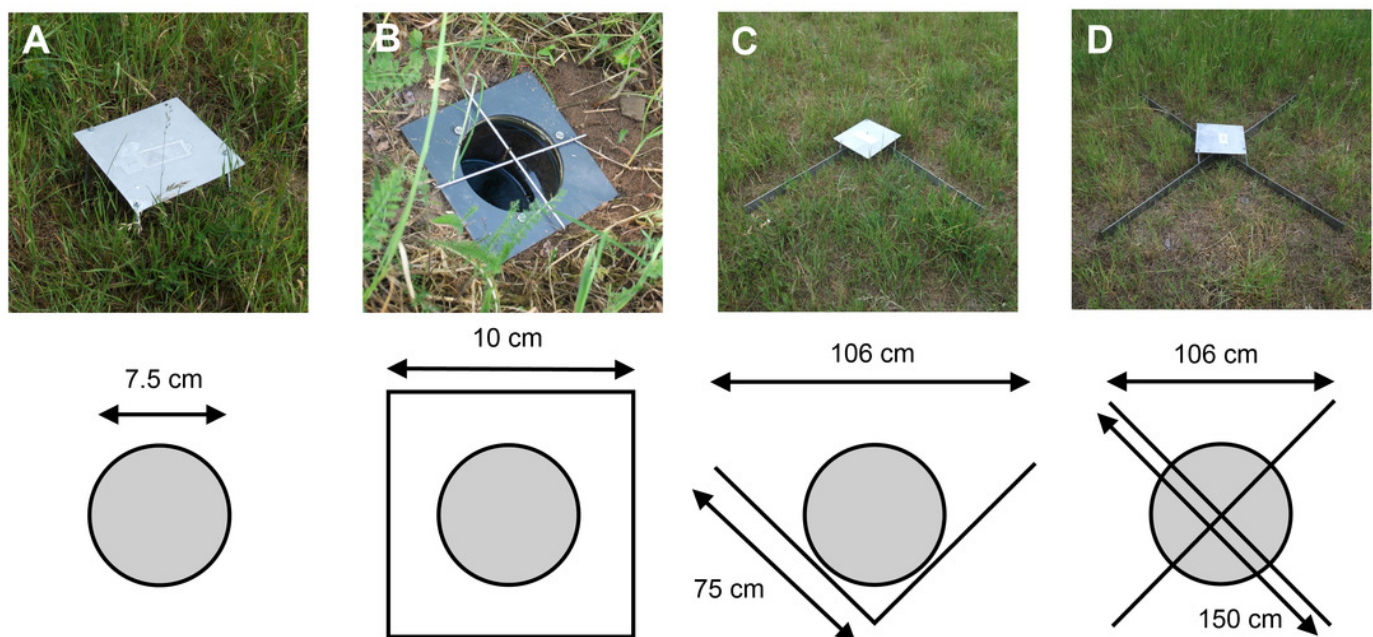


Figure 2

Activity densities (mean \pm 95% CI) of carabid beetles (A), staphylinid beetles (B) and spiders (C) for the four different pitfall trap types.

Different letters above indicate significant differences ($p < 0.05$). Pitfall trap designs from left to right: simple type; PVC rim type; V-shaped guidance barrier type; X-shaped guidance barrier type.

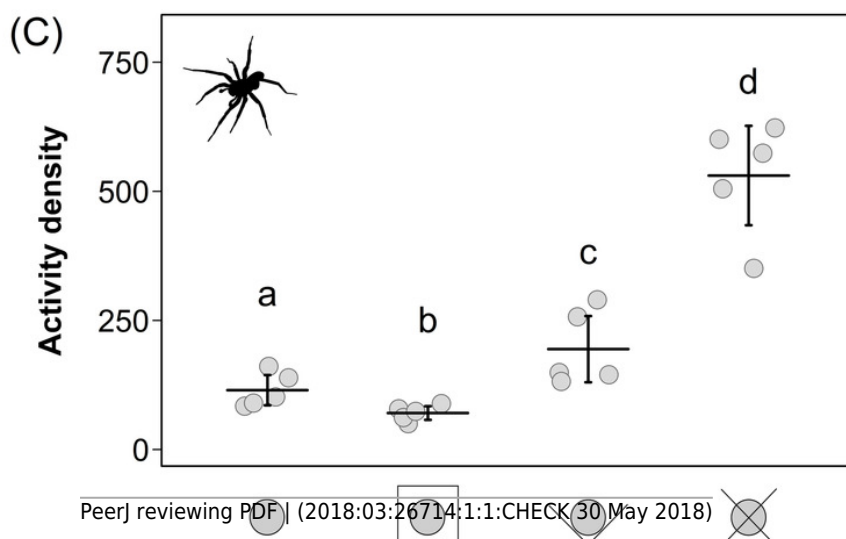
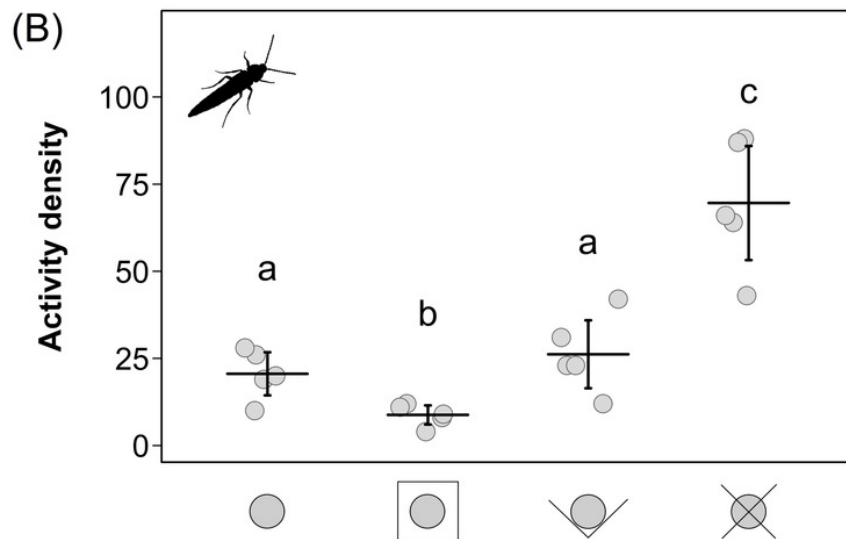
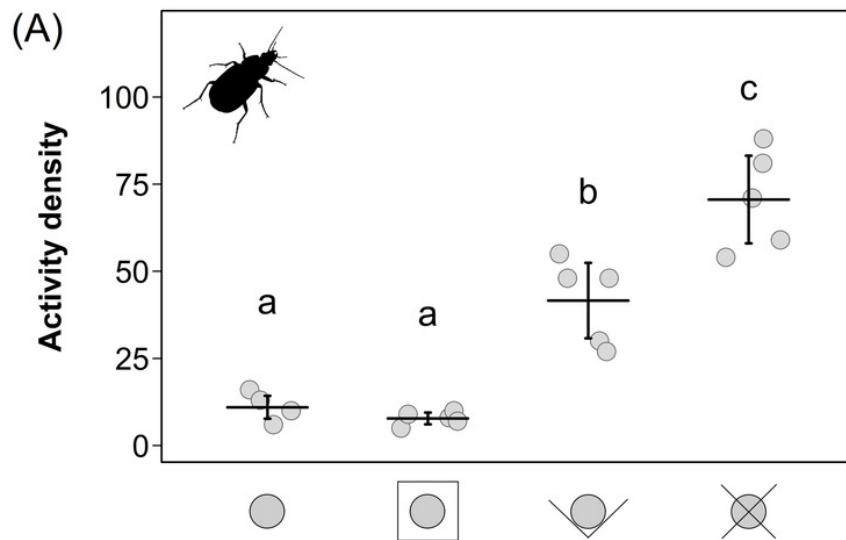


Figure 3

Carabid beetle species richness (A) and community weighted mean body size within the carabid assemblages (B) for the four different pitfall trap types. Means \pm 95% CI.

Different letters above indicate significant differences ($p < 0.05$). Pitfall trap designs from left to right: simple type; PVC rim type; V-shaped guidance barrier type; X-shaped guidance barrier type.

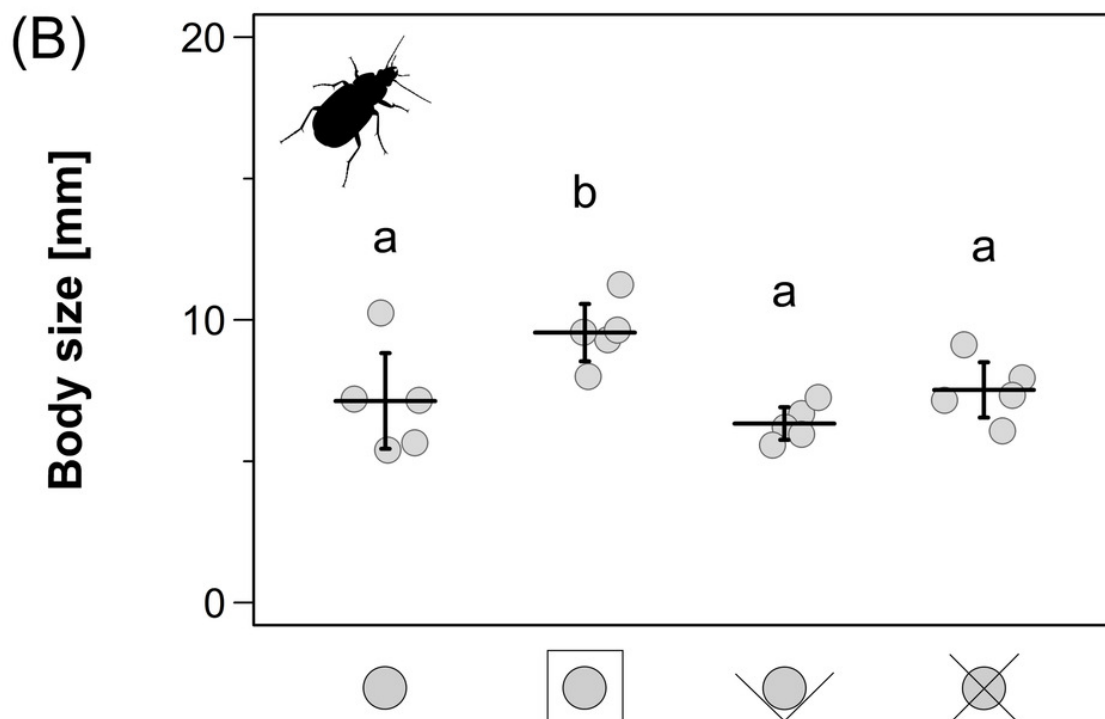
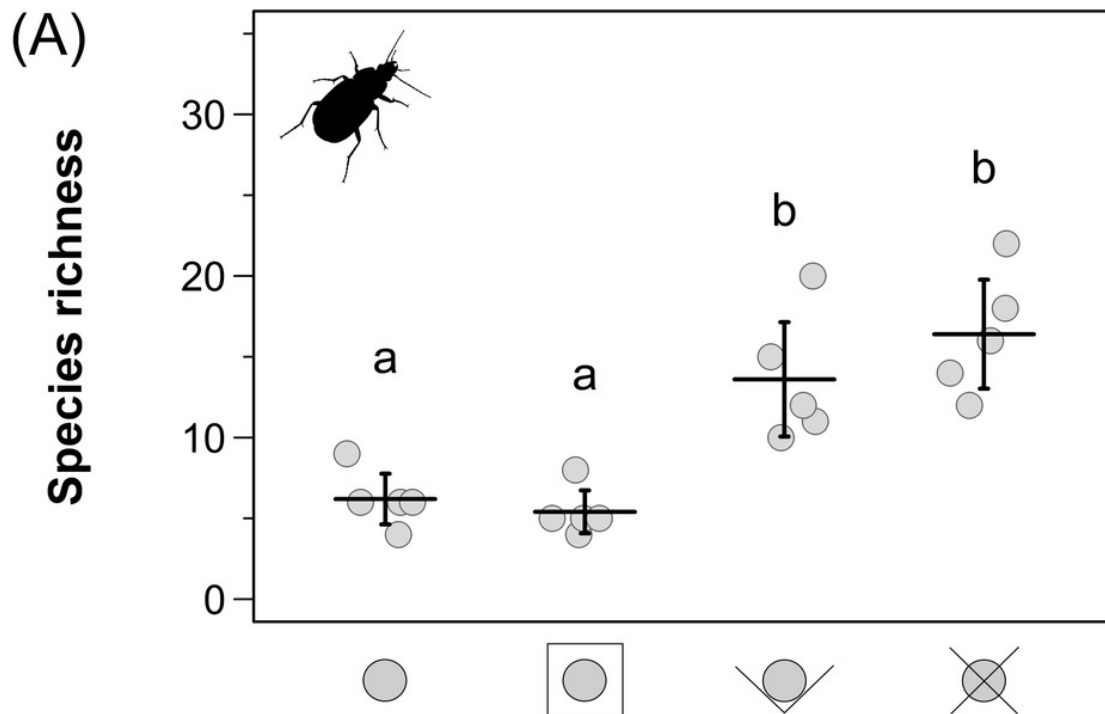


Figure 4

Carabid beetle assemblage characteristics.

(A) NMDS ordination of the carabid assemblages in the different pitfall trap types. (B) Species accumulation curves (\pm 95% CI) for the four different pitfall trap types. Colours: green: conventional pitfall trap; blue: pitfall trap with a squared PVC rim; orange: pitfall trap with a V-shaped guidance barrier; red: pitfall trap with a X-shaped guidance barrier. Pitfall trap designs from left to right: simple type (green); PVC rim type (blue); V-shaped guidance barrier type (orange); X-shaped guidance barrier type (red).

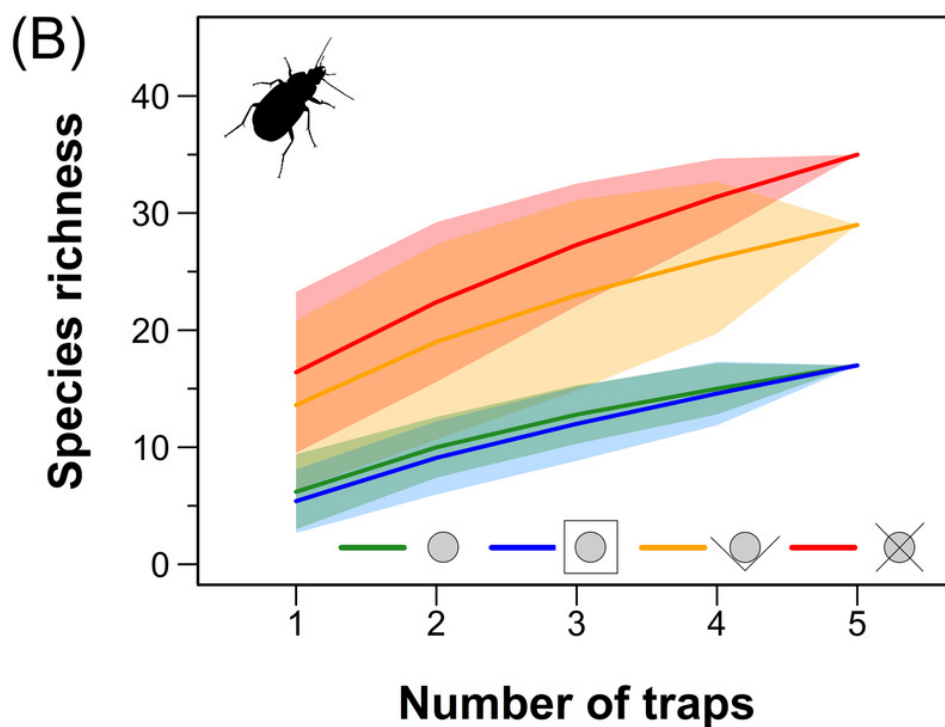
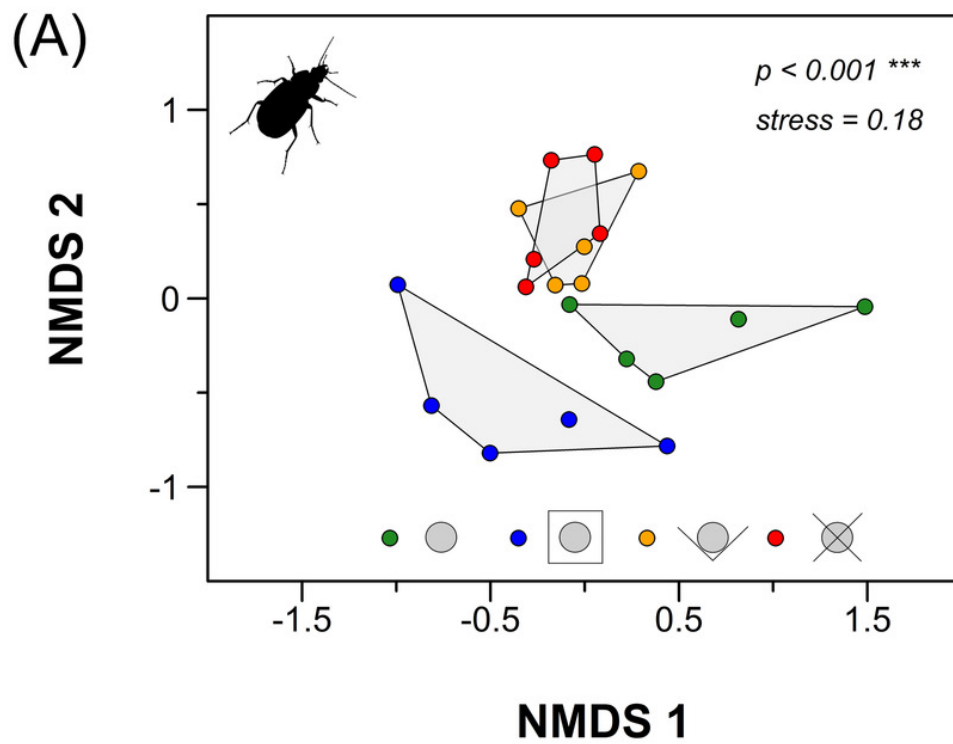


Table 1(on next page)

Total activity densities and carabid species richness in the different pitfall trap designs over all plots and sampling intervals.

Table 1: Total activity densities and carabid species richness in the different pitfall trap designs over all plots and sampling intervals.

response variable	(i) simple type	(ii) extended PVC rim plate type	(iii) V-shaped barrier type	(iv) X-shaped barrier type
<i>Carabid beetles</i>				
<i>species richness</i>	17	17	29	35
<i>activity density</i>	55	39	208	353
<i>Staphylinid beetles</i>				
<i>activity density</i>	103	44	131	348
<i>Spiders</i>				
<i>activity density</i>	576	354	973	2654

Table 2(on next page)

Carabid beetle species present in the different pitfall trap designs over all plots.

Table 2: Carabid beetle species present in the different pitfall trap designs over all plots.

species	(i) simple type	(ii) extended PVC rim plate type	(iii) V-shaped barrier type	(iv) X-shaped barrier type
<i>Abax parallelepipedus</i>				1
<i>Amara aenea</i>	1	1	14	30
<i>Amara convexior</i>	3	2	4	17
<i>Amara equestris</i>		1		
<i>Amara eurynota</i>			1	1
<i>Amara familiaris</i>	1		3	3
<i>Amara lucida</i>			1	3
<i>Amara lunicollis</i>	1		1	2
<i>Amara ovata</i>		1	1	5
<i>Amara similata</i>			3	
<i>Anchomenus dorsalis</i>			1	4
<i>Badister bullatus</i>	1	1	1	1
<i>Badister lacertosus</i>				2
<i>Bembidion lampros</i>	2	1	5	13
<i>Bembidion properans</i>				2
<i>Brachinus crepitans</i>			1	6
<i>Calathus melanocephalus</i>	2		3	2
<i>Carabus coriaceus</i>	1	1		
<i>Harpalus affinis</i>		1		1
<i>Harpalus pumilus</i>	3	1	20	32
<i>Harpalus rubripes</i>	5	9	21	62
<i>Harpalus rufipes</i>	1	1	1	
<i>Harpalus subcylindricus</i>		2	2	18
<i>Harpalus tardus</i>	8	9	27	54
<i>Lebia cruxminor</i>	1			
<i>Masoreus wetterhalii</i>			2	
<i>Microlestes maurus</i>		1	2	1
<i>Notiophilus biguttatus</i>				1
<i>Notiophilus palustris</i>			2	2
<i>Ophonus laticollis</i>			1	
<i>Panagaeus bipustulatus</i>	1		2	3
<i>Paradromius linearis</i>			1	2
<i>Philorhizus notatus</i>			2	1
<i>Philorhizus sigma</i>				1
<i>Poecilus cupreus</i>	4	1	10	11
<i>Poecilus lepidus</i>		5	10	25
<i>Poecilus versicolor</i>				1
<i>Pterostichus strenuus</i>				5
<i>Syntomus foveatus</i>			7	2
<i>Syntomus truncatellus</i>	19	1	59	37
<i>Synuchus vivalis</i>				1

Trechus quadristriatus

1

1