

A Happier and Less Sinister Past, a More Hedonistic and Less Fatalistic Present and a more Structured Future: Time Perspective and Well-Being

Background: Previous studies have established a link between how people relate to their past, present, and future (i.e., time perspective) and subjective well-being (i.e., life satisfaction, positive and negative affect). Time perspective comprises five dimensions: Past Positive, Past Negative, Present Hedonistic, Present Fatalistic, and Future. Life satisfaction can also be evaluated in relation to different time frames. Moreover, approach related positive affect is associated to a different concept of well-being labeled psychological well-being. In the present study we extend previous findings by investigating the effect of time perspective on the time frame of evaluations of life satisfaction (past, present, future) and by investigating the relationship between time perspective and psychological well-being.

Method: Questionnaires on time perspective (Zimbardo's Time Perspective Inventory), temporal life satisfaction (Temporal Satisfaction with Life Scale), affect (Positive Affect and Negative Affect Schedule), and psychological well-being (Scales of Psychological Well-Being - short version) were answered by 453 individuals. Two different structural equation models were tested, one of the relationship between time perspective and temporal life satisfaction, and the other of the relationship between time perspective, affect and psychological well-being.

Results: Time perspective affected life satisfaction depending on the time scale on which it was evaluated—memory of a negative past influenced life satisfaction in all time frames, and a positive view of the past influenced both past and future life satisfaction. Moreover, less rumination about past negative events (i.e., low score on Past Negative), the tendency to take risks in the present to achieve happy feelings and/or avoid boredom (i.e., high scores on Present Hedonistic), and a less hopeless and pessimistic view about the present (low scores

on Present Fatalistic) were associated with higher levels of psychological well-being and positive affect. These same time perspective dimensions were associated with lower levels of negative affect. The Future time perspective dimension (i.e., approaching life with self-control, punctuality, and planning for the future) was associated with both psychological well-being and positive affect.

Conclusions: High levels of both subjective and psychological well-being are related to a happier and a less sinister past, a more hedonistic and less fatalistic present, as well as to a more structured future.

2 **A Happier and Less Sinister Past, a More Hedonistic and Less Fatalistic Present and a more**
 3 **Structured Future: Time Perspective and Well-Being**

4 Uta Sailer^{1,2}, Patricia Rosenberg², Ali Al Nima^{1,2}, Amelie Gamble¹, Tommy Gärling¹, Trevor
 5 Archer^{1,2}, Danilo Garcia^{2, 3*}

¹Department of Psychology, University of Gothenburg, Göteborg, Sweden

²Network for Empowerment and Well-Being, Sweden

6 ³Center for Ethics, Law and Mental Health (CELAM), University of Gothenburg, Göteborg,
 7 Sweden

8 * Correspondence concerning this article should be addressed to D. Garcia, CELAM, University
 9 of Gothenburg, Wallinsgatan 8, SE 431 41 Mölndal, Sweden. E-mail:
 10 danilo.garcia@neuro.gu.se; danilo.garcia@euromail.se.

11 Introduction

12 In order to make sense of them humans anchor events and experiences in time. For example, they
13 may use previous instances of an event to predict its occurrence in the future. Zimbardo and
14 colleagues (e.g., Zimbardo, 2008; Zimbardo & Boyd, 1999) have developed a model of how
15 people organize and apprehend time. Their time-perspective model consists of five dimensions:
16 (i) Past Positive reflecting a sentimental and positive view of the past; (ii) Past Negative which
17 reflects a pessimistic attitude toward the past; (iii) Present Hedonistic reflecting the desire of
18 experiencing pleasure with slight concern for future consequences; (iv) Present Fatalistic which
19 reflects a lack of hope and control for the future, and; (v) Future which reflects the ability to find
20 reward in achieving specific long-term goals. Time perspective is expected to influence attitudes,
21 behaviour and goals.

22 Empirically it has been shown that time perspective predicts the reported use of alcohol,
23 drug, and tobacco (Keough, Zimbardo & Boyd, 1999), risky driving (Zimbardo, Keough & Boyd,
24 1997), indecision and avoidant procrastinations (Diaz-Morales, Ferrari & Cohen, 2008),
25 environmental engagement (Milfont, Wilson & Diniz, 2012), the choice of food and of partner,
26 educational achievement, and the distinctness of future goals (Zimbardo & Boyd 1999). Time
27 perspective is also related to mood. As an example, negative views of the past have been reported
28 to be associated with depression, whereas positive views of the past have been reported to be
29 associated with happiness (Zimbardo & Boyd 1999; see also Stolarski, Matthews, Postek,
30 Zimbardo & Bitner, 2013). The influence of a past-oriented time perspective may be explained by
31 that episodic-memory retrieval influences how people imagine and simulate future events
32 (Schacter & Addis, 2007abc). This view is supported by that the retrieval of past events and the
33 imagination of future events involve overlapping neural regions (Addis, Wong & Schacter, 2007,
34 Szpunar, Watson & McDermott, 2007).

Subjective well-being or happiness is defined as a person's cognitive and affective evaluations of her/his life (Diener, Lucas & Oishi, 2002). It is influenced both by judgments of life satisfaction and fulfillment as well as the balance between the frequency and intensity (or duration) of positive emotions and moods and the frequency and intensity (or duration) of negative emotions and moods. Life-satisfaction judgments are believed to be based on memory of current and previous life experiences that cause evaluative and emotional reactions (Kim-Prieto, Diener, Tamir, Scollon & Diener, 2005).

Previous research suggests that subjective well-being may be critically related to time perspective. Thus, Zimbardo and Boyd (1999) proposed that a 'balanced time perspective' is important for optimal functioning. This implies an ability to simultaneously evaluate past, present, and future time perspectives in a flexible manner. In accordance with Zimbardo and Boyd's (1999) assumption, individuals with such a balanced time perspective report larger happiness (Drake, Duncan, Sutherland, Abernethy & Henry, 2008). Furthermore, subjective well-being is higher for individuals with a positive view of the present and past than for individuals with a negative view of the past (Zhang and Howell, 2011). Whereas these studies demonstrate an effect of time perspective on subjective well-being, it is not known whether this effect also depends on the time frame (past, present and future) in which individuals evaluate their well-being. Moreover, life-satisfaction judgments may be interrelated, that is, that past life satisfaction is related to present and future life satisfaction (Kim-Prieto et al., 2005; Garcia, Rosenberg & Siddiqui, 2011).

Arguing that well-being goes beyond happiness and satisfaction with life, Ryff (1989) proposed the concept of psychological well-being—while subjective well-being focuses on the pursue of happiness and a pleasant life, psychological well-being targets the fulfillment of human potential and a meaningful life even in the face of challenges and adversities (Ryan & Deci, 2001). Psychological well-being is conceptualized as containing six dimensions: self-acceptance

(i.e., the ability to accept all parts of the self), personal growth (i.e., seeing life as an opportunity to develop), purpose in life (i.e., having a sense of meaning in life), environmental mastery (i.e., the sense of having control in one's life), autonomy (i.e., the sense of self-directedness), and positive relations with others (i.e., the ability of establishing and keeping warmth, close, and trustful relations with others). Thus, psychological well-being has a wider focus on the achievement of full psychological potential and functioning. This concept has still been found to be strongly related to subjective well-being (Compton, Smith, Cornish, & Qualls, 1996). Urry and colleagues (2004), for example, investigated correlations between individual differences in baseline prefrontal activation and psychological well-being. They found that affect, especially approach-related positive affect (e.g., feeling "interested" or "strong"), is related to psychological well-being (engaging with goal-directed stimuli). Hence, psychological well-being, as well as positive affect, seems to have an orientation towards the future. The concept of approach-related positive affect is, for instance, related to Gray's (1981) Behavioural Activation System or sensitivity to reward as well as approach motivation, while negative affect is related to the Behavioural Inhibition System or sensitivity to punishment as well as avoidance motivation. Moreover, recent research (Garcia, 2013) has found that individuals with high levels of psychological well-being recall more positive than negative memories from the past. How individuals relate to the past may also be related to their own self-acceptance, personal growth, purpose in life, environmental mastery, autonomy, and ability to create positive relations with others.

The present study

Only one study has explored Zimbardo's time perspective model and temporal judgments of life satisfaction (Boniwell, Osin, Linley & Ivanchenko, 2010). This study used the instrument developed to measure temporal variations of life satisfaction (e.g., Temporal Satisfaction With Life Scale; Pavot, Diener, & Suh, 1998) that will also be used in the present study. Moreover, the

present study aims to close another knowledge gap in the literature, namely how different time perspective dimensions are related to psychological well-being. Ryff's multidimensional model of psychological well-being is a point of departure in the present study, which although related it is conceptually different to subjective well-being (Kjell, Nima, Sikström, Archer & Garcia, 2013).

As detailed in the introduction, temporal satisfaction with life seems to be an interrelated construct, that is, past life satisfaction is related to present and future life satisfaction and vice versa. Thus, the first aim of the present study is to investigate the relationship between the dimensions of time perspective and temporal life satisfaction taking into account the inter-relation between past, present, and future life satisfaction judgments. The second aim is to investigate the relationship between time perspective dimensions and psychological well-being and affect by taking into account the close relationship between psychological well-being and affect, especially positive affect.

Method

Ethics statement

Data collection conformed to the Declaration of Helsinki and the Ethics Committee of the University of Gothenburg approved the research protocol. Verbal informed consent was obtained from all the study participants as agreed by the review board.

Participants and procedure

The data were collected among 400 undergraduate students at an University in the West of Sweden (from which we obtained 324 valid responses corresponding to a 81% response rate) and at a training facility, a gym complex for weight and aerobic training, in the South of Sweden ($N = 158$ from which we obtained 129 valid responses corresponding to a .82% response rate). The data collected at the training facility was supported by a grant from The Swedish National Centre for Research in Sports (Grant nr. P2012-0097). A total of 453 individuals participated in the study

(148 males and 300 females, 5 who failed to report their gender, *mean* age 29.74 years *SD* = 12.86 years). All participants were informed that their participation was voluntary and anonymous. They were presented with a battery of instruments used to collect the relevant measures in the following order: background, time perspective, temporal satisfaction with life, psychological well-being, and affect. Although randomizing the order in which the instruments are presented to participants is suggested to ensure no order effects (Lavrakas, 2008) this was not practically possible to do in both samples. While the university group answered a paper and pencil version of the instruments, the gym group answered an online version by receiving a link to their email addresses and asked to answer the questionnaires in the tranquility of their homes. The gym group also differed in that those who participated received a cinema ticket for their collaboration, whereas no compensation was offered to the undergraduate group.

Measures

Background and Health questionnaire (Karlsson & Archer, 2007). This instrument was applied to collect background data providing health and health-related information about each participant. The questionnaire consists of items pertaining to age, gender, education, sleeping problems, propensity to perform regular physical exercise, and use of psychotropic drugs.

Time Perspective. The Zimbardo Time Perspective Inventory (Zimbardo & Boyd, 1999) consists of 56 items that measure the following five time dimensions: Past Positive (e.g., “It gives me pleasure to think about my past”), Past Negative (e.g., “I think about the good things that I have missed out on in my life”), Present Hedonistic (e.g., “Taking risks keeps my life from becoming boring”), Present Fatalistic (e.g., “Fate determines much in my life”), and Future (e.g., “I believe that a person’s day should be planned ahead each morning”). The Swedish version has been used and validated in previous studies (Carelli, Wiberg & Wiberg, 2011; Wiberg, Sircova, Wiberg & Carelli, 2012) and its psychometric properties validated in many different languages, such as, Portuguese (Milfont, Andrade, Belo & Pessoa, 2008), Lithuanian (Liniauskaite & Kairys,

2009), and Spanish (Díaz-Morales, 2006). The Cronbach's α s in the present study were: .81 for Past Positive, .87 for Past Negative, .81 for Present Hedonistic, .68 for Present Fatalistic, and .77 for Future.

Temporal Life Satisfaction. The Temporal Satisfaction With Life Scale (Pavot, Diener & Suh, 1998) comprises 15-items rated on a 7-point Likert scale (1 = *strongly disagree*, 7 = *strongly agree*) organized in three subscales assessing past (e.g., If I had my past to live over, I would change nothing), present (e.g., I would change nothing about my current life), and future life satisfaction (e.g., There will be nothing that I will want to change about my future). The Cronbach's α in the present study were: .86 for the past subscale, .93 for the present subscale, and .88 for the future subscale.

Affect. The Positive Affect and Negative Affect Schedule (Watson, Clark & Tellegen, 1988) assesses the affective component of subjective well-being by requiring participants to rate on 5-point adjective scales to what extent (1 = *very slightly*, 5 = *extremely*) during the last few weeks they experienced 10 positive and 10 negative affect. The positive affect scale includes adjectives such as strong, proud, and interested; and the negative affect scale includes adjectives such as afraid, ashamed, and nervous. The Swedish version has been used in previous studies (e.g., Garcia & Erlandsson, 2011; Nima, Archer & Garcia, 2012, 2013; Nima, Rosenberg, Archer & Garcia, 2013; Schütz, Archer & Garcia, 2013a, 2014). The Cronbach's α s in the present study were for positive affect .88 and for negative affect .84.

Psychological Well-Being. The Scales of Psychological Well-Being-short version (Clarke, Marshall, Ryff & Wheaton, 2001) comprises 18 items including 3 items for each of the six dimensions. These dimensions are: self-acceptance (e.g., "I like most aspects of my personality"), personal growth (e.g., "For me, life has been a continuous process of learning, changing, and growth"), purpose in life ("Some people wander aimlessly through life, but I am not one of them"), environmental mastery (e.g., "I am quite good at managing the responsibilities of my

daily life”), autonomy (e.g., “I have confidence in my own opinions, even if they are contrary to the general consensus”), and positive relations with others (e.g., “People would describe me as a giving person, willing to share my time with others”). The Swedish version has been used in previous studies (e.g., Garcia, 2011; Garcia & Siddiqui, 2009). Since the subscales have been found to have low reliability, the total psychological well-being score (i.e., the sum of the 18 items) is recommended as a better and more reliable measure (Garcia & Siddiqui, 2009). A Cronbach’s α of .83 was in the present study obtained for the total psychological well-being score.

Statistical treatment

In order to determine whether both samples could be pooled, we first conducted an independent *t*-test between the two groups (undergraduate and gym participants) using the background variables (i.e., education, sleeping problems, exercise frequency, and use of psychotropic drugs) as the dependent variables. We assumed that non-significant differences between the samples in most of these variables would justify pooling them. The results showed that the groups only differed on exercise frequency ($t = 4.65$, $df = 451$, $p < .001$), the gym group reporting exercising more frequently ($M = 4.06$) than the undergraduate group ($M = 3.59$). Since there were no differences in the other variables, all subsequent analyses were conducted on the whole sample ($N = 453$).

We used the Expectation-Maximization Algorithm (EM-Algorithm) to impute missing values. *Little’s Chi-Square* test for Missing Completely at Random showed a $\chi^2 = 67.25$ ($df = 53$, $p = .09$) for men and $\chi^2 = 77.65$ ($df = 72$, $p = .31$) for women. Thus, the EM-Algorithm was suitable to use. Table 1 shows the Pearson’s correlations and inter-correlations between all variables. There are significant correlations between many of the variables, which potentially introduces multicollinearity. Thus, the data were analysed using Structural Equation Modeling (SEM) in order to control for error measurement and collinearity among variables. Based on our

research questions we conducted two SEM models, one of the relationship between time perspective and temporal satisfaction (Satisfaction Model) and the other one of the relationship between time perspective and both affect and psychological well-being (PANA and PWB model). Kurtosis and skewness values for all variables in the first (highest kurtosis value = .77; highest skewness value = -.65) and in the second SEM model (highest kurtosis value .77; highest skewness value .75) were within acceptable ranges.

Table 1 should be about here

The *chi-square* value was significant for the Satisfaction Model ($Chi^2 = 3.96$, $df = 1$, $p = .047$). However, it is known that the chi square statistic is heavily influenced by sample size (Kline 2010) such that larger samples have a higher likelihood of being significant. Since other measures of fit suggested a good model fit (see below), we considered that the Satisfaction Model was acceptable.

The *chi-square* value for the PANA and PWB Model was strongly significant ($Chi^2 = 126.04$ $df = 3$, $p < .001$) suggesting that the model did not fit the data to an acceptable degree. After modifying the model by adding covariances between errors, the chi-square value of the PANA and PWB Model was found to be acceptable ($Chi^2 = 3.85$, $df = 1$, $p = .05$). Corroborating evidence is provided by the *Root Mean Square Error of Approximation* fit statistic that was below 0.10 (Satisfaction Model: .08 and PANA and PWB Model: .08) indicating a reasonable fit (Browne & Cudeck, 1993). The *incremental fit index* (Bollen, 1989) indicated that the model fit was acceptable (Satisfaction Model: 1.00 and PANA and PWB Model: 1.00). Finally, the *Bentler-Bonett Normed Fit Indices* (Bentler & Bonett, 1980) also indicated that the model fit was acceptable (Satisfaction Model: 1.00 and PANA and PWB Model: 1.00).

Results

The first SEM model was theoretically based on the relationship between the dimensions of temporal life satisfaction (past, present, and future; see Kim-Prieto et al., 2005) and the independency of this construct of subjective well-being (Diener, Lucas & Oishi, 2002). This first model (Satisfaction Model), was conducted to investigate which time perspective dimensions influence temporal life satisfaction using some modifications (i.e., regression weights from past life satisfaction to present life satisfaction and from present life satisfaction to future life satisfaction) to obtain a better fitting for this model. The second model was based on the relation between affectivity measured by the Positive Affect and Negative Affect Schedule and psychological well-being (Urry et al., 2004). This model (PANA and PWB Model) was conducted to investigate which perspective dimensions influence affect and psychological well-being. The possible covariances for the five time perspective dimensions are taken into account in both models.

The results of the Satisfaction Model showed that the Past Positive ($\beta = .38, p < .001$) time perspective dimension predicted past life satisfaction, while the Past Negative dimension significantly counterpredicted past life satisfaction ($\beta = -.49, p < .001$). Present life satisfaction was predicted by the Present Hedonistic ($\beta = .14, p < .001$) and counterpredicted by the Past Negative ($\beta = -.38, p < .001$) time perspective dimensions. Present life satisfaction was also predicted by past life satisfaction ($\beta = .17, p = .002$). Future life satisfaction was predicted by the Past Positive ($\beta = .12, p = .005$), the Present Hedonistic ($\beta = .11, p = .007$), and the Future ($\beta = .09, p = .03$) time perspective dimensions. Present life satisfaction was also involved in the prediction of future life satisfaction ($\beta = .43, p < .001$), while the Past Negative dimension counterpredicted future life satisfaction ($\beta = -.12, p = .020$). The whole model yielded a $R^2 = .31$ for past life satisfaction, .33 for present life satisfaction, and .33 for future life satisfaction. See Figure 1 and Table 2 for the details.

Figure 1 should be about here

The results of the PANA and PWB Model showed that positive affect was predicted by the Present Hedonistic ($\beta = .28, p < .001$), and the Future ($\beta = .23, p < .001$) time perspective dimensions, while the Past Negative ($\beta = -.22, p < .001$) and the Present Fatalistic ($\beta = -.24, p < .001$) dimensions counterpredicted positive affect. Negative affect was predicted by the Past Negative ($\beta = .53, p < .001$) and the Present Fatalistic ($\beta = .09, p = .03$) time perspective dimensions, while the Present Hedonistic ($\beta = -.10, p = .01$) dimension counterpredicted negative affect. The whole model yielded a $R^2 = .25$ for positive affect and .36 for negative affect. See Figure 2 and Table 2 for the details. The results of this model also showed that psychological well-being was predicted by all five time perspective dimensions. Specifically, the Past Positive ($\beta = .20, p < .001$), the Present Hedonistic ($\beta = .21, p < .001$), and the Future ($\beta = .09, p = .010$) time perspective dimensions, while the Past Negative ($\beta = -.43, p < .001$) and the Present Fatalistic ($\beta = -.24, p < .001$) dimensions counterpredicted psychological well-being. The whole model showed an $R^2 = .46$ for psychological well-being. See Figure 2 and Table 2 for the details.

Figure 2 should be about here

Table 2 should be about here

Since the results suggested that past positive and past negative time perspective contributed differently to psychological well-being, the two correlation coefficients (.41 and -.58) were Fisher-transformed and then compared with each other using a z-test (Steiger 1980). This analysis was performed in order to investigate which of the correlations was stronger. The correlation between past negative and psychological well-being was found to be significantly higher than that for past positive and psychological well-being ($z = 17.43, p < .001$).

Discussion

The aim of the present study was to investigate the relationship between time perspective dimensions and temporal satisfaction with life, affect, and psychological well-being. As expected, satisfaction with past life was related to past perspective (i.e., Past Positive and Past Negative). This is understandable since individuals who report feeling pleasure, nostalgia, and happiness when recalling the past (i.e., Past Positive) should report feeling more satisfied with their past life. Likewise, rumination of bad moments from the past and generalization of bad past outcomes to the present and to the self (i.e., Past Negative) ought to predict lower satisfaction with the past. This is, for instance, related to research on explanatory style—individuals who internalize and interpret past negative events as long-lasting and associated to all aspects of their life are prone to depression (Buchanan & Seligman, 1995). Present life satisfaction was predicted by the tendency to take risks in order to achieve more positive emotions or avoid boredom in the present (i.e., Present Hedonistic). Consistent with previous suggestions (Kim-Prieto et al., 2005; Garcia et al., 2011), present life satisfaction was predicted by how one feels with the past. Satisfaction with the future was, also as expected, predicted by the tendency to plan for the future, goal-setting, punctuality, and meeting deadlines (i.e., the Future time perspective dimension). As in previous studies (Garcia et al., 2011; Pavot et al., 1998), future life satisfaction was also related to individuals' view of the past and the present. However, whereas the view of the past influenced satisfaction also in the present and future, the Present Hedonistic dimension did not influence the view of the past. This suggests that the Present Hedonistic dimension expresses a “here and now” approach to life.

In sum, the Past Negative time perspective dimension predicted lower levels of temporal life satisfaction as a whole, the Past Positive time perspective dimension predicted both past and future life satisfaction, and the Present Hedonistic time perspective dimension predicted both present and future life satisfaction (see Figure 3). Our findings extend previous results concerning

the relationships between time perspectives and subjective well-being (e.g., Boniwell et al. 2010) by specifying in which time frame life satisfaction is evaluated.

Figure 3 should be about here

We also found that frequently feeling proud, interested, and engaged (i.e. positive affect) was associated with the tendency to take risks in order to achieve more positive emotions or avoid boredom in the present (i.e., the Present Hedonistic time perspective dimension), and approaching behavior related to the Future time perspective dimension. This is in line with suggestions (Sirois, 2014) with regard to the other end of this affect dimension and its relation to procrastination, namely, low positive affect's role in the explanation of why procrastination is associated to less focus on the future. Positive affect, as measured here, is indeed labeled as high activation affect (Russell & Carroll, 1999). Accordingly, Schütz and colleagues (2013b) showed that agentic behavior (i.e., goal-setting, planning for the future, self-control, etcetera) is associated with a self-fulfilling state defined as frequently experiencing high activation positive affect and infrequently experiencing high activation negative affect (see also Garcia, Anckarsäter & Lundström, 2013). In contrast, the Past Negative and the Present Fatalistic time perspective dimensions attenuated positive affect. In other words, having a negative view of the past (i.e., Past Negative) and feeling hopeless and lacking control were associated with experiencing few positive emotions. Moreover, a negative view of the past (i.e., Past Negative) and present (Present Fatalistic) predicted frequently feeling afraid, nervous and irritated, while a hedonistic present perspective (i.e., Present Hedonistic) attenuated these negative emotions.

Finally, psychological well-being was predicted by all time perspective dimensions. Memories of the past as being happy (i.e., Past Positive), taking risks in the present in order to achieve happy feelings and/or avoid boredom (i.e., Present Hedonistic), and a Future time perspective associated to agentic values (i.e., goal-setting, self-control, planning for the future, etcetera) were associated with higher levels of psychological well-being. In contrast, ruminating

about negative events (i.e., Past Negative) and a hopeless and pessimistic view about the present (Present Fatalistic) was associated with low levels of psychological well-being. Interestingly, the effect of a Past Negative time perspective on psychological well-being was stronger than the effect of a Past Positive time perspective, thus supporting the view that the psychological effects of negative events are stronger than those of positive events (Baumeister, Catanese & Vohs, 2001). Along these lines, whereas a positive view of the past influenced past and future life satisfaction as well as psychological well-being, the effect of a negative view of the past influenced a larger number of variables – in fact on all variables tested. Past Negative affected life satisfaction in all time frames, positive affect, negative affect and psychological well-being. This suggest that in order to improve general well-being, it may be more effective to reduce a Past Negative time perspective than by inducing a Past Positive time perspective. To summarize the results of the second model, Past Negative, Present Hedonistic, and Present Fatalistic time perspectives were related to affect and psychological well-being. The Future time perspective was related to both positive affect and psychological well-being, while the Past Positive time perspective only predicted psychological well-being (see Figure 4).

Figure 4 should be about here

Limitations and suggestions for future research

The present study used self-reports which does not allow us to infer whether or not time perspective causally predicts actual well-being. Ryff's multidimensional approach is, for instance, suggested to describe the fully functional individual (Ryff & Keyes, 1995). Thus, a balanced time perspective (i.e., the ability to hold past, present, and future time perspectives at the same time and to use them flexibly) may be caused by individuals' tendency to accept all parts of her/his personality (i.e., high self-acceptance), see life as an opportunity to develop (i.e., personal growth), have a sense of meaning in life (i.e., purpose in life), have control in life (i.e., environmental mastery), have autonomy, and establish and keep positive relations with others.

Another limitation is the fixed order in which the questionnaires were administered, after all, randomization of the order in which the instruments are presented to participants is suggested to ensure that responses to survey questions are not affected by the order of the instruments (Lavrakas, 2008). Also, we used the total psychological well-being score instead of each of the subscales because the short version used here has been found to have low reliability in previous studies (e.g., Clark et al., 2001, Garcia & Siddiqui, 2009). A more reliable version may help disentangle which time perspective is associated with each psychological well-being dimension.

Concluding remarks

High levels of both subjective and psychological well-being were found to be related to memories of a happier and less sinister past, a more hedonistic and less pessimistic present, as well as to a more structured future.

“Happiness can be found, even in the darkest of times,

if one only remembers to turn on the light”

Albus Dumbledore in Harry Potter and the Prisoner of Azkaban

Acknowledgements

We would like to thank Björn Mikmar and his most helpful staff at Friskis&Svettis Karlskrona/Ronneby for their collaboration in the collection of the data. We would also like to convey our gratitude to the participants for spending their valuable time answering to the questionnaires, to Erik Lindskär for his help with the data collection, and to Nabeel Abd Algafoor at the University of Mustansiriyah, Bagdad, for his statistical advice. Last but not the least we want to thank Sophia Isabella Garcia Rosenberg for her help with Figures 3 and 4.

350 **References**

- 351 Addis, D. R., Wong, A. T., & Schacter, D. L. (2007). Remembering the past and imagining the
 352 future: Common and distinct neural substrates during event construction and elaboration.
 353 *Neuropsychologia*, 45, 1363-1377.
- 354 Baumeister, R.F., Catanese, K.R., & Vohs, K.D. (2001). Bad is stronger than good. *Review of*
 355 *General Psychology*, 5, 323-370.

- 356 Bentler, P. M., & Bonnet, D. C. (1980). Significance Tests and Goodness of Fit in the Analysis of
357 Covariance. Structures. *Psychological Bulletin*, 88, 588-606.
- 358 Bollen, K.A. (1989), *Structural Equations with Latent Variables*, New York: John Wiley & Sons,
359 Inc.
- 360 Boniwell, I., Osin, E., Linley, P. A., & Ivanchenko, G. V. (2010). A question of balance: Time
361 perspective and well-being in British and Russian samples. *The Journal of Positive*
362 *Psychology: Dedicated to furthering research and promoting good practice*, 5, 24-40.
- 363 Browne, M. W., & Cudeck, R. (1993). Alternative ways of assessing model fit. In K. A. Bollen, &
364 J. S. Long (Eds.), *Testing Structural Equation Models* (pp. 136-162). Newbury Park, CA:
365 Sage.
- 366 Buchanan, G., M., & Seligman, M. E. P. (1995). *Explanatory Style*. Hillsdale, NJ: Erlbaum.
- 367 Carelli, M. G., Wiberg, B., & Wiberg, M. (2011). Development and construct validation of the
368 Swedish Zimbardo Time Perspective Inventory. *European Journal of Psychological*
369 *Assessment*, 27, 220-227.
- 370 Clarke, P. J., Marshall, V. M., Ryff, C. D., & Wheaton, B. (2001). Measuring psychological well-
371 being in the Canadian study of health and aging. *International Psychogeriatrics*, 13, 79-
372 90.
- 373 Compton, W. C., Smith, M. L., Cornish, K. A., & Qualls, D. L. (1996). Factor structure of mental
374 health measures. *Journal of Personality and Social Psychology*, 71, 406-413.
- 375 Díaz-Morales, J. F. (2006). Estructura factorial y fiabilidad del Inventario de Perspective
376 Temporal de Zimbardo. *Psicothema*, 18, 565-567.
- 377 Díaz-Morales, J. F., Ferrari, J. R., & Cohen, J. R. (2008). Indecision and avoidant procrastination:
378 The role of morningness-eveningness and time perspective in chronic delay lifestyles.
379 *Journal of General Psychology*, 135, 228-240.

- 380 Diener, E., Lucas, R. E. , & Oishi, S. (2002). Subjective well-being: The science of happiness and
381 life satisfaction. In C.R. Snyder & S.J. Lopez (Ed.), *Handbook of Positive Psychology*.
382 Oxford and New York: Oxford University Press.
- 383 Drake, L., Duncan, E., Sutherland, F., Abernethy, C., & Henry, C. (2008). Time Perspective and
384 Correlates of Well-Being. *Time and Society*, 17, 47–61.
- 385 Garcia, D (2011). Two Models of Personality and Well-Being among Adolescents. *Personality*
386 *and Individual Differences*, 50, 1208-1212. DOI: 10.1016/j.paid.2011.02.009.
- 387 Garcia, D. (2013). La vie en Rose: High Levels of Well-Being and Events Inside and Outside
388 Autobiographical Memory. *Journal of Happiness Studies*. DOI: 10.1007/s10902-013-
389 9443-x.
- 390 Garcia, D., Anckarsäter, H., & Lundström, S. (2013). Self-directedness and Cooperativeness,
391 Psychosocial Dysfunction and Suffering in ESSENCE. *The Scientific World Journal*.
392 DOI: 10.1155/2013/416981.
- 393 Garcia, D., & Erlandsson, A. (2011). The Relationship between Personality and Subjective Well-
394 Being: Different Association Patterns when Measuring the Affective Component in
395 Frequency and Intensity. *Journal of Happiness Studies*, 12, 1023–1034. DOI:
396 10.1007/s10902-010-9242-6.
- 397 Garcia, D., Rosenberg, P., & Siddiqui, A. (2011). Tomorrow I Could Be in Trouble...But The Sun
398 Will Come Out Next Year: The Effect of Temporal Distance on Adolescents' Judgments of
399 Life Satisfaction. *Journal of Adolescence*, 34, 751–757. DOI:
400 10.1016/j.adolescence.2010.08.006.
- 401 Garcia, D, & Siddiqui, A. (2009). Adolescents' Psychological Well-Being and Memory for Life
402 Events: Influences on Life Satisfaction with Respect to Temperamental Dispositions.
403 *Journal of Happiness Studies*, 10,387 – 503. DOI: 10.1007/s10902-008-9096-3.

- 404 Gray, J. A. (1981). A critique of Eysenck's theory of personality, In H. J. Eysenck (Ed.) *A model*
405 *for personality*. Springer: Berlin.
- 406 Karlsson, E., & Archer, T. (2007). Relationship between personality characteristics and affect:
407 Gender and affective personality. *Individual Differences Research*, 5, 44-58.
- 408 Keough, K.A., Zimbardo, P.G., & Boyd, J.N. (1999). Who's smoking, drinking and using drugs?
409 Time perspective as a predictor of substance use. *Basic and Applied Social Psychology*,
410 21, 149–164.
- 411 Kim-Prieto, C., Diener, E., Tamir, M., Scollon, C. N., & Diener, M. (2005). Integrating the
412 Diverse Definitions of Happiness: A Time-Sequential Framework of Subjective Well-
413 Being. *Journal of Happiness Studies*, 6, 261 - 300.
- 414 Kjell, O. N. E., Nima, A. A., Sikström, S., Archer, T., & Garcia, D. (2013). Iranian and Swedish
415 Adolescents: Differences in Personality Traits and Well-Being. *PeerJ* 1:e197. DOI:
416 10.7717/peerj.197.
- 417 Kline, R.B. (2010). Principles and practice of structural equation modeling (3rd ed.). New York:
418 Guilford Press
- 419 Lavrakas, P. J. (2008). *Encyclopedia of Survey Research Methods*. Sage: London.
- 420 Liniauskaite, A., & Kairys, A. (2009). The Lithuanian version of the Zimbardo Time Perspective
421 Inventory (ZTPI). *Psichologija*, 40, 66-87.
- 422 Milfont, T. L., Andrade, P. R., Belo, R. P., Pessoa, V. S. (2008). Testing Zimbardo Time
423 Perspective Inventory in a Brazilian sample. *Interamerican Journal of Psychology*, 42,
424 49-58.
- 425 Milfont, T. L., Wilson, J., & Diniz, P. (2012). Time Perspective and environmental engagement: A
426 meta-analysis. *International Journal of Psychology*, 47, 325-334.

- 427 Nima, A. A., Archer, T., & Garcia, D. (2012). Adolescents' happiness-increasing Strategies,
428 Temperament, and Character: Mediation models on Subjective Well-Being. *Health, 4*,
429 802-810. DOI: 10.4236/health.2012.410124.
- 430 Nima, A. A., Archer, T., & Garcia, D. (2013). The Happiness-Increasing Strategies Scales in a
431 Sample of Swedish Adolescents. *International Journal of Happiness and Development, 1*,
432 196–211.
- 433 Nima, A. A., Rosenberg, P., Archer, T., & Garcia, D. (2013). Anxiety, Affect, Self-Esteem, and
434 Stress: Mediation and Moderation Effects on Depression. *PLoS ONE* 8(9): e73265.
435 DOI:10.1371/journal.pone.0073265.
- 436 Pavot, W., Diener, E., & Suh, E. (1998). The temporal satisfaction with life scale. *Journal of*
437 *Personality Assessment, 2*, 340-354.
- 438 Russell, J. A., & Carroll, J. M. (1999). On the bipolarity of positive and negative affect.
439 *Psychological Bulletin, 125*, 3-30.
- 440 Ryan, R. M., & Deci, E. L. (2001). On happiness and human potentials: A review of research on
441 hedonic and eudaimonic well-being. *Annual Review of Psychology, 52*, 141–166.
- 442 Ryff, C.D. (1989). Happiness is everything, or is it? Explorations on the meaning of
443 psychological well-being. *Journal of Personality and Social Psychology, 57*, 1069-1081.
- 444 Ryff, C. D., & Keyes, C. L. (1995). The structure of psychological well-being revisited. *Journal*
445 *of Personality and Social Psychology, 69*, 719-727.
- 446 Schacter, D. L., & Addis, D. R. (2007a). The cognitive neuroscience of constructive memory:
447 Remembering the past and imagining the future. *Philosophical Transactions of the Royal*
448 *Society B: Biological Sciences, 362*, 773–786.
- 449 Schacter, D. L., & Addis, D. R. (2007b). The ghosts of past and future. *Nature, 445*, 27.
- 450 Schacter, D. L., & Addis, D. R. (2007c). On the constructive episodic simulation of past and
451 future events. *Behavioral and Brain Sciences, 30*, 331–332.

- 452 Schütz, E., Archer, T. & Garcia, D. (2013a). Character Profiles and Adolescents' Self-reported
453 Happiness. *Personality and Individual Differences*, 54, 841–844. DOI:
454 10.1016/j.paid.2012.12.020.
- 455 Schütz, E., Garcia, D., & Archer, T. (2014). Affective State, Stress, and Type A-personality as a
456 Function of Gender and Affective Profiles. *International Journal of Research Studies in*
457 *Psychology*, 3, 51–64. DOI: 10.5861/ijrsp.2013.450
- 458 Schütz, E., Sailer, U., Nima, A., Rosenberg, P., Andersson Arntén, A-C., Archer, T., & Garcia, D.
459 (2013b). The affective profiles in the USA: happiness, depression, life satisfaction, and
460 happiness- increasing strategies. *PeerJ* 1:e156. DOI 10.7717/peerj.156.
- 461 Sirois, F. M. (2014). Out of sight, out of time? A meta-analytic investigation of procrastination
462 and time perspective. *European Journal of Personality*. DOI: 10.1002/per.1947.
- 463 Steiger, J. H. (1980). Tests for comparing elements of a correlation matrix. *Psychological*
464 *Bulletin*, 87, 245–251.
- 465 Stolarski, M., Matthews, G., Postek, S., Zimbardo, P. G., & Bitner, J. (2013). How we feel is a
466 matter of time: Relationships between time perspective and mood. *Journal of Happiness*
467 *Studies*. DOI 10.1007/s10902-013-9450-y.
- 468 Szpunar, K. K., Watson, J. M., & McDermott, K. B. (2007). Neural substrates of envisioning the
469 future. *Proceedings of the National Academy of Sciences of the United States of America*,
470 104, 642–647. doi:10.1073/pnas.0610082104
- 471 Urry, H. L., Nitschke, J. B., Dolski, I., Jackson, D. C., Dalton, K. M., Mueller, C. J., et al. (2004).
472 Making life worth living: Neural correlates of well-being. *Psychological Science*, 15,
473 367–372.
- 474 Watson, D., Clark, L. A., & Tellegen, A. (1988). Development and validation of brief measures of
475 positive and negative affect: The PANAS scales. *Journal of Personality and Social*
476 *Psychology*, 54, 1063-1070.

- Wiberg, M., Sircova, A., Wiberg, B., & Carelli, M. G. (2012). Operationalizing Balanced Time Perspective in a Swedish Sample. *The International Journal of Educational and Psychological Assessment*, 12, 95-107.
- Zhang, J., & Howell, R. T. (2011). Do time perspectives predict unique variance in life satisfaction beyond personality traits? *Personality and Individual Differences*, 50, 1261–1266.
- Zimbardo, P.G. (2008). *The time paradox: The new psychology of time that will change your life*. New York: Free Press.
- Zimbardo, P.G., & Boyd, J.N. (1999). Putting time in perspective: A valid, reliable individual-differences metric. *Journal of Personality and Social psychology*, 77, 1271–1288.
- Zimbardo, P.G., Keough, K.A., & Boyd, J.N. (1997). Present time perspective as a predictor of risky driving. *Personality and Individual Differences*, 23, 1007–1023.

Legends

Table 1. Correlations between Time Perspective, Subjective and Psychological Well-Being variables.

Table 2. Standardized and unstandardized coefficients for both models in the study.

Figure 1. Structural equation model of time perspective and temporal life satisfaction (i.e., the Satisfaction Model). Showing all inter-correlations for the five time perspective dimensions, all paths from the time perspective dimensions to the three temporal life satisfaction constructs, and their standardized parameter estimates. *Chi-square* = 3.96, *df* = 1, *p* = .047; *comparative fit index* = 1.00; *incremental fit index* = 1.00; *normed fit index* = 1.00; *root mean square error of approximation* = 0.08.

Figure 2. Structural equation model of time perspective, psychological well-being and affect (i.e., the PWB and PANA Model). Showing all inter-correlations for the five time perspective

501 dimensions, all paths from the time perspective dimensions to psychological well-being, positive
 502 affect, and negative affect, and their standardized parameter estimates. *Chi-square* =3.85,*df*= 1, *p*
 503 =.05; *comparative fit index* = 1.00; *incremental fit index* =1.00; *normed fit index* = 1.00; *root*
 504 *mean square error of approximation* = 0.08.

505 **Figure 3.** Summary of the results with regard to the relationships between the different time
 506 perspectives and temporal life satisfaction dimensions.

507 **Figure 4.** Summary of the results with regard to the relationships between the different time
 508 perspectives, psychological well-being, and affect.

Table 1 (on next page)

Table 1. Correlations between Time Perspective, Subjective and Psychological Well-Being variables.

Table 1. Correlations between Time Perspective, Subjective and Psychological Well-Being variables.

	1	2	3	4	5	6	7	8	9	10	11
Past Positive (1)	-										
Past Negative (2)	-.39**	-									
Present Hedonistic (3)	.13**	.05	-								
Present Fatalistic (4)	-.07	.37**	.24**	-							
Future (5)	.01	.03	-.22**	-.15**	-						
Past Satisfaction with Life (6)	.58**	-.63**	.07	-.17**	-.03	-					
Present Satisfaction with Life (7)	.30**	-.52**	.12*	-.20**	-.02	.45**	-				
Future Satisfaction with Life (8)	.31**	-.36**	.17**	-.08	.05	.39**	.53**	-			
Positive Affect (9)	.23**	-.32**	.17**	-.30**	.19**	.24**	.53**	.40**	-		
Negative Affect (10)	-.29**	.58**	-.07	.27**	.04	-.43**	-.49**	-.39**	-.29**	-	
Psychological Well-Being (11)	.41**	-.58**	.14**	-.38**	.07	.49**	.59**	.47**	.53**	-.60**	-

Note: * $p < .05$, ** $p < .01$.

Figure 1

Figure 1. Structural equation model of time perspective and temporal life satisfaction (i.e., the Satisfaction Model).

Showing all inter-correlations for the five time perspective dimensions, all paths from the time perspective dimensions to the three temporal life satisfaction constructs, and their standardized parameter estimates. *Chi-square* = 3.96, *df*= 1, *p* =.047; *comparative fit index* = 1.00; *incremental fit index* = 1.00; *normed fit index* = 1.00; *root mean square error of approximation* = 0.08.

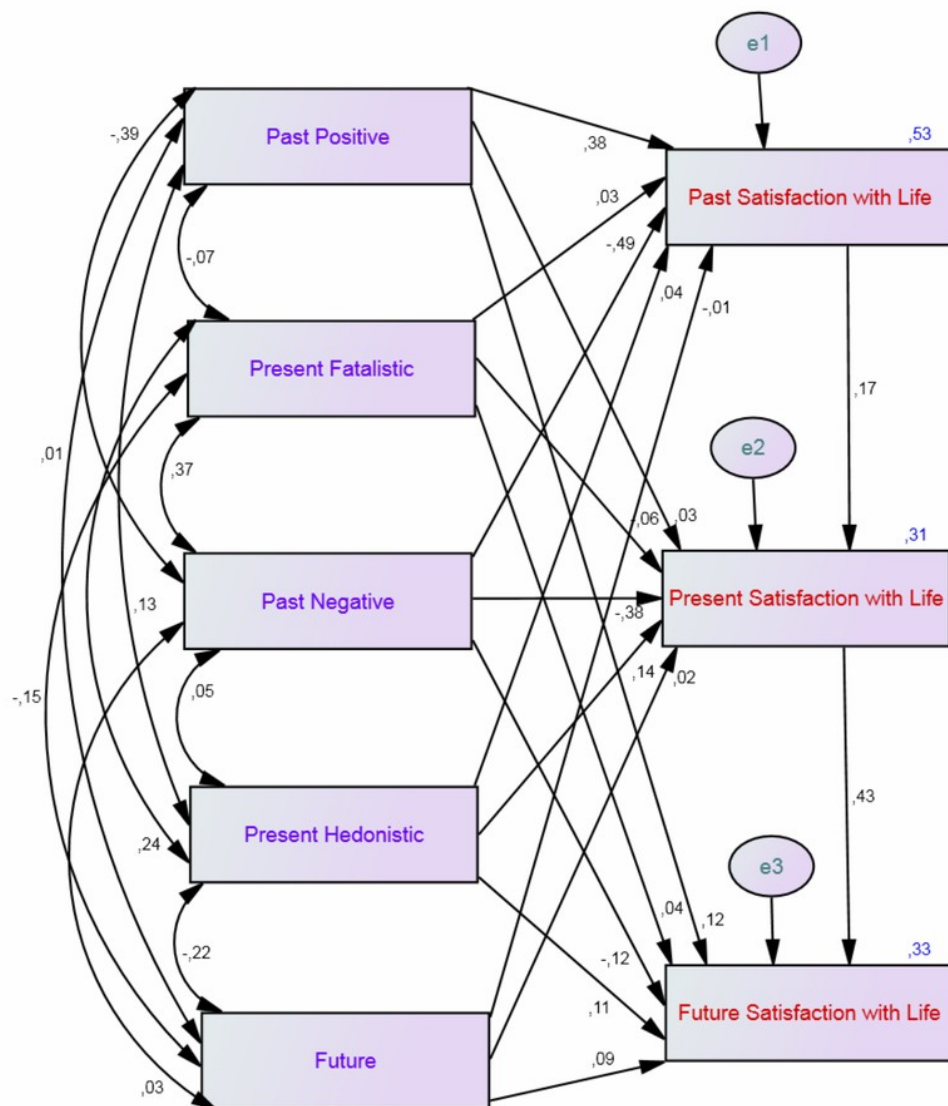


Figure 2

Figure 2. Structural equation model of time perspective, psychological well-being and affect (i.e., the PWB and PANA Model).

Showing all inter-correlations for the five time perspective dimensions, all paths from the time perspective dimensions to psychological well-being, positive affect, and negative affect, and their standardized parameter estimates. *Chi-square* = 3.85, *df* = 1, *p* = .05; *comparative fit index* = 1.00; *incremental fit index* = 1.00; *normed fit index* = 1.00; *root mean square error of approximation* = 0.08.

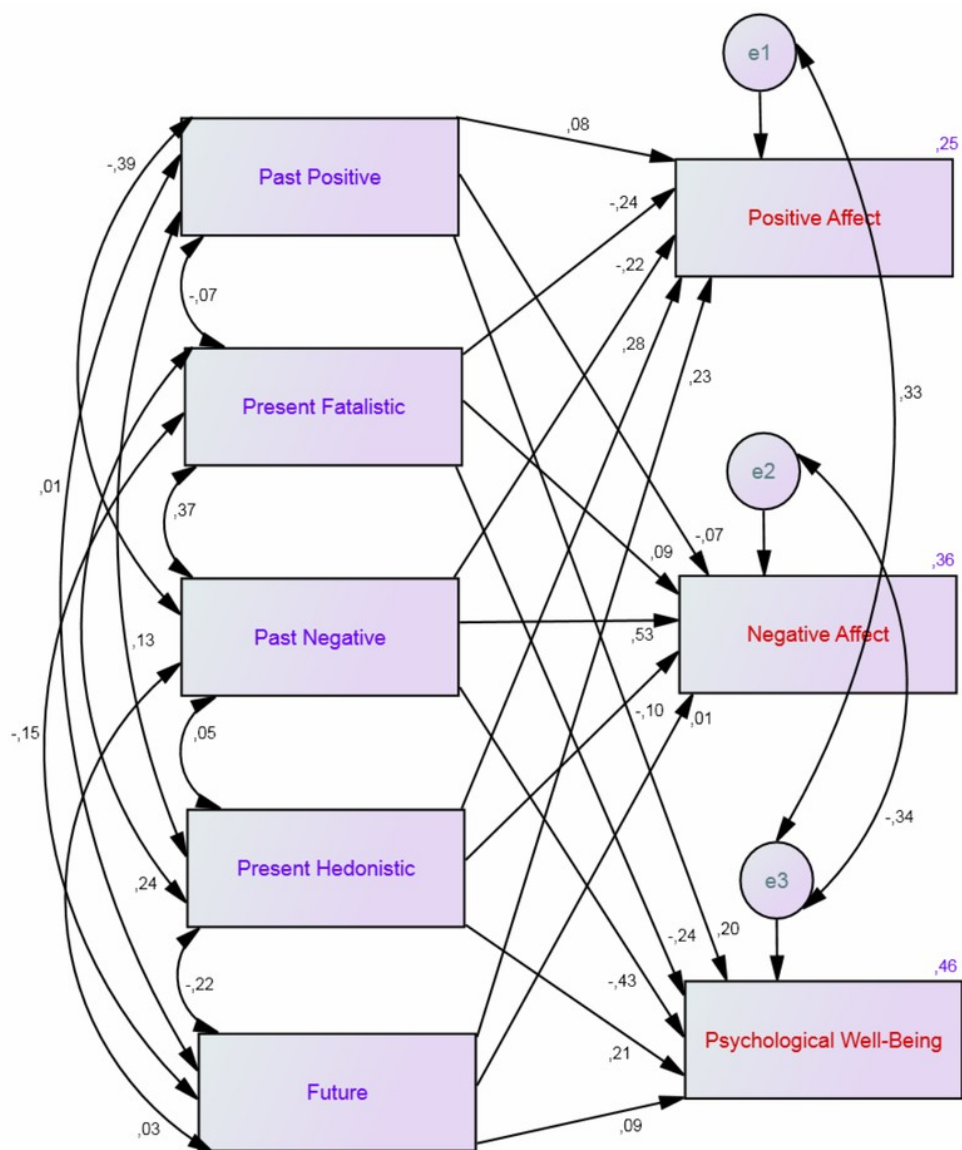


Figure 3

Figure 3. Summary of the results with regard to the relationships between the different time perspectives and temporal life satisfaction dimensions.

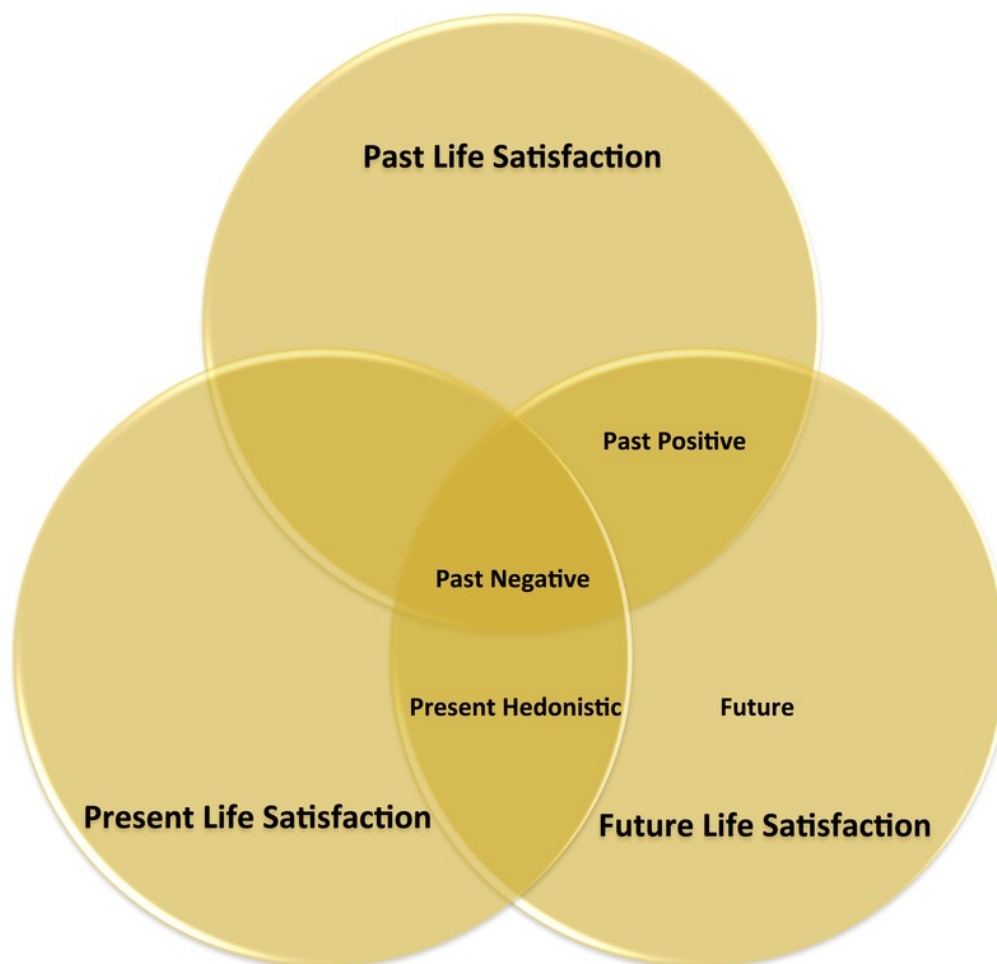


Table 2_(on next page)

Table 2. Standardized and unstandardized coefficients for both models in the study.

Table 2. Standardized and unstandardized coefficients for both models in the study.

Time Perspective dimension	Well-Being Measure	R^2	β	B	SE	p
Satisfaction Model						
Past Positive	Past Life Satisfaction	.53	.38	.82	.08	< .001
Past Negative			-.49	-.91	.07	< .001
Present Hedonistic			.04	.11	.10	.28
Present Fatalistic			.03	.82	.10	.43
Future			-.01	-.03	.10	.78
Past Positive	Present Life Satisfaction	.31	.03	.06	.11	.56
Past Negative			-.38	-.73	.10	< .001
Present Hedonistic			.14	.43	.13	< .001
Present Fatalistic			-.06	-.17	.13	.19
Future			.02	.06	.12	.65
Past Positive	Future Life Satisfaction	.33	.12	.22	.08	.005
Past Negative			-.12	-.18	.08	.02
Present Hedonistic			.11	.28	.10	.007
Present Fatalistic			.04	.10	.03	.31
Future			.09	.22	.10	.03
PANA and PWB Model						
Past Positive	Positive Affect	.25	.08	.08	.04	.06
Past Negative			-.22	-.17	.04	< .001
Present Hedonistic			.28	.36	.06	< .001
Present Fatalistic			-.24	-.30	.06	< .001
Future			.23	.29	.05	< .001
Past Positive	Negative Affect	.36	-.07	-.06	.04	.11
Past Negative			.53	.39	.03	< .001
Present Hedonistic			-.10	-.12	.05	.01
Present Fatalistic			.09	.10	.05	.03
Future			.01	.02	.05	.73
Past Positive	Psychological Well-Being	.46	.20	.17	.03	< .001
Past Negative			-.43	-.31	.03	< .001
Present Hedonistic			.21	.25	.04	< .001
Present Fatalistic			-.24	-.27	.04	< .001
Future			.09	.10	.04	.01

Note: Significant relations in bold type.

Figure 4

Figure 4. Summary of the results with regard to the relationships between the different time perspectives, psychological well-being, and affect.

