

# Disturbance has lasting effects on functional traits and diversity of grassland plant communities

Ellen A Smith<sup>1</sup>, Emily M Holden<sup>Corresp., 1</sup>, Charlotte Brown<sup>1, 2</sup>, James F Cahill Jr.<sup>1</sup>

<sup>1</sup> Department of Biological Sciences, University of Alberta, Edmonton, Alberta, Canada

<sup>2</sup> Desert Laboratory on Tumamoc Hill, University of Arizona, Tucson, Arizona, United States

Corresponding Author: Emily M Holden  
Email address: eholden@ualberta.ca

**Background.** Localized disturbances within grasslands alter biological properties and may shift species composition. For example, rare species in established communities may become dominant in successional communities if they exhibit traits well-suited to disturbance conditions. Although the idea that plant species exhibit different trait ‘strategies’ is well established, it is unclear how ecological selection for specific traits may change as a function of disturbance. Further, there is little data available testing whether disturbances select for single trait-characters within communities (homogenization), or allow multiple trait-types to persist (diversification). We investigated how (a) traits and (b) functional diversity of post-disturbance gap communities compared to those in adjacent undisturbed grasslands, and (c) if altered functional diversity resulted in the homogenization or diversification of functional traits.

**Methods.** Here we emulate the impacts of an extreme disturbance in a native grassland site. We measured plant community composition of twelve paired 50 x 50 cm plots (24 total) in Alberta, Canada. Each pair consisted of one undisturbed plot and one which had all plants terminated two years prior. We used species abundances and a local trait database to calculate community weighted means for maximum height, specific leaf area, specific root length, leaf nitrogen percent, and root nitrogen percent. To test the impacts of disturbance on community functional traits, we calculated functional diversity measures and compared them between disturbed and undisturbed communities.

**Results.** Within two years, species richness and evenness in disturbed communities had recovered and was equivalent to undisturbed communities. However, disturbed and undisturbed communities had distinct community compositions, resulting in lower functional divergence in disturbed plots. Further, disturbance was linked to increases in community-weighted mean trait values for resource-acquisitive traits, such as specific leaf area, and leaf and root nitrogen.

**Discussion.** Disturbance had lasting effects on the functional traits and diversity of communities, despite traditional biodiversity measures such as richness and evenness recovering within two years. The trait space of gap communities shifted compared to undisturbed communities such that gap communities were dominated by traits enhancing resource uptake and growth rates. Overall, these results show that short-term disturbance fundamentally changes the functional character of early-successional communities, even if they superficially appear recovered.

**Disturbance has lasting effects on functional traits and diversity of grassland plant communities**

Ellen A. Smith<sup>1</sup>, Emily M. Holden<sup>1</sup>, Charlotte Brown<sup>1,2</sup>, James F. Cahill Jr.<sup>1</sup>

<sup>1</sup>Department of Biological Sciences, University of Alberta, Edmonton, Alberta, Canada

<sup>2</sup>Desert Laboratory on Tumamoc Hill, University of Arizona, Tucson, Arizona, United States

Corresponding Author:

Emily M. Holden

CW 405, Biological Sciences Building, Department of Biological Sciences, University of

Alberta, Edmonton, Alberta, T6G 2E9, Canada

Email address: [eholden@ualberta.ca](mailto:eholden@ualberta.ca)

**Abstract**

**Background.** Localized disturbances within grasslands alter biological properties and may shift species composition. For example, rare species in established communities may become

dominant in successional communities if they exhibit traits well-suited to disturbance conditions. Although the idea that plant species exhibit different trait ‘strategies’ is well established, it is unclear how ecological selection for specific traits may change as a function of disturbance. Further, there is little data available testing whether disturbances select for single trait-characters within communities (homogenization), or allow multiple trait-types to persist (diversification). We investigated how (a) traits and (b) functional diversity of post-disturbance gap communities compared to those in adjacent undisturbed grasslands, and (c) if altered functional diversity resulted in the homogenization or diversification of functional traits.

**Methods.** Here we emulate the impacts of an extreme disturbance in a native grassland site. We measured plant community composition of twelve paired 50 x 50 cm plots (24 total) in Alberta, Canada. Each pair consisted of one undisturbed plot and one which had all plants terminated two years prior. We used species abundances and a local trait database to calculate community weighted means for maximum height, specific leaf area, specific root length, leaf nitrogen percent, and root nitrogen percent. To test the impacts of disturbance on community functional traits, we calculated functional diversity measures and compared them between disturbed and undisturbed communities.

**Results.** Within two years, species richness and evenness in disturbed communities had recovered and was equivalent to undisturbed communities. However, disturbed and undisturbed communities had distinct community compositions, resulting in lower functional divergence in disturbed plots. Further, disturbance was linked to increases in community-weighted mean trait values for resource-acquisitive traits, such as specific leaf area, and leaf and root nitrogen.

**Discussion.** Disturbance had lasting effects on the functional traits and diversity of communities, despite traditional biodiversity measures such as richness and evenness recovering within two

years. The trait space of gap communities shifted compared to undisturbed communities such that gap communities were dominated by traits enhancing resource uptake and growth rates. Overall, these results show that short-term disturbance fundamentally changes the functional character of early-successional communities, even if they superficially appear recovered.

## Introduction

Habitat heterogeneity in grasslands is maintained in part by small-scale mortality inducing disturbances, such as fossorial mammal activity (Davidson & Lightfoot, 2008; Davidson, Detling, & Brown, 2012), drought (Godfree et al., 2011), overgrazing (di Virgilio and Morales, 2016), pathogens (Mursinoff & Tack, 2017), and even herbicide drift (Fried, Villers, & Porcher, 2018). In extreme instances, disturbance can result in the total mortality of mature vegetation (e.g. Cahill 2003). Though each of these disturbances have unique characteristics, they all result in the localized death of established vegetation, creating vegetation “gaps” (Suding, 2001). Gaps result in changes to competitive hierarchies and abiotic soil conditions and competitive hierarchies (Suding & Goldberg, 2001; Suding, 2001), leading to changes in species diversity and community composition.

Examining traits can shed light on the specific impacts of disturbance on plant communities. Traits are measurable individual morphological, physiological, or phenological characteristics that provide insight into life history strategies and influence plant ranges and species interactions (Viole et al., 2007; Cadotte, Carscadden, & Mirotchnick, 2011). “Functional traits” specifically impact growth, reproduction and survival (Viole et al., 2007). At small scales, trait differences can influence local diversity patterns by determining competitive outcomes (Liu et al., 2015). Traits can also provide insight as to species resource acquisition strategies by indicating species location on the fast-slow plant economics spectrum, where “fast” strategies

prioritize resource acquisition and growth while “slow” strategies favour stress tolerance and longevity (Reich et al., 2014). Measuring functional traits after a disturbance (such as those which create gaps) can reveal how a community has changed in functional strategies and can be used to examine the resulting community’s functional diversity. Cadotte (2007) describes gap species as prioritizing rapid resource uptake, whereas non-gap species take a slower, tolerance-based approach. For example, specific leaf area (SLA) values are likely to be larger in post-disturbance successional communities as high SLA is correlated to fast growth and low competitive ability (Kunstler et al., 2016). Additionally, Loughnan and Gilbert (2017) found that SLA may be involved with shifts in competitive ability as greater SLA is associated with more sunlight acquisition and thus increased energy acquisition. Thus, changes in communities after mortality are likely due to differences in the trait profiles of successional species.

It is important to note that these changes in species composition and community-level traits changes may not be reflected in the total number of species in the community (i.e. species richness). Disturbance may change the nature of community assembly in successional communities by altering the process by which species from the regional pool are able to colonize local communities (HilleRisLambers et al., 2012, Escobedo et al., 2021). Disturbance changes the environmental filters which constrain species dispersal and recruitment to communities (Myers et al., 2015; Brown & Cahill, 2020); in this case we would expect the resulting community to contain species that possess functional traits better suited to the new set of environmental filters, changing the community-level traits and functional diversity of the disturbed community. Thus, if taxonomic measures like species richness or evenness remain unchanged after disturbance, they may mask functional differences and result in a mirage of stability when, in fact, the community has undergone great change. This emphasizes the

importance of studying functional traits and quantifying functional diversity to understand community drivers.

Functional diversity is a subset of biological diversity which measures the traits present in an ecosystem (Tillman, 2001). It is distinct from taxonomic diversity as it reflects the breadth of the functional space occupied by species in a community (Rosenfeld, 2002; Villéger et al., 2008), whereas taxonomic diversity indicates the number of species in a given community separate from any measure of community function (Laliberté & Legendre, 2010). Some functional diversity measures are not greatly influenced by taxonomic measures such as species richness (Laliberté & Legendre, 2010) and can offer a more nuanced approach to understanding community characteristics. Disturbance affects functional diversity (Parreira de Castro, Dolédec, & Callisto, 2018) and can potentially result in functional homogenization, or selection for similar trait-characters in species colonizing in disturbed communities (Olden et al., 2004). However, resource fluxes associated with disturbance (Davis, Grime, & Thompson, 2000) may lead to trait diversification within colonizing species to allow for more efficient utilization of the increased resources available in disturbed communities (Chapman, Childers, & Vallino, 2016; Jentsch & White, 2019). As functional diversity is associated with the provisioning of ecosystem services (Díaz et al., 2007; Roscher et al., 2012; Pakeman, 2014), the homogenizing or diversifying effects of disturbance on functional diversity must be better understood.

If species in post-disturbance gap areas are more likely to possess traits which support faster resource acquisition (e.g. Cadotte, 2007; Kunstler et al., 2016), then shifts in trait distributions after disturbance may alter functional diversity by changing the success of different trait suites to favor “fast” traits prioritizing resource acquisition.at the local scale. However, it is unclear which traits differ between plants in disturbed and undisturbed areas, and how these

different strategies are reflected in functional diversity. To resolve these outstanding questions, we ask:

1. How do functional traits of a grassland community change after disturbance?
2. How does functional diversity change after disturbance?
3. If functional distributions do change, will it result in the homogenization or diversification of community-level traits?

If disturbance causes shifts in habitat filters, then we expect to observe shifts in the functional trait space of the resulting community. If disturbance constrains the competitive strategies that succeed in successional communities (for instance, favouring plants with resource-acquisitive traits), we would expect changes in trait values (i.e. community-weighted means) and potentially the homogenization of community-level traits. Alternatively, if species turnover after disturbance drives shifts in community traits, we then expect to observe both taxonomic and functional trait shifts, which could in turn diversify community-level traits.

## Methods

### Study site

Our study site was located in the Roy Berg Kinsella Research Ranch in Kinsella, AB, Canada (53°5' N, 111°33' W). Data collection took place in a native grassland dominated by *Hesperostipa curtiseta* (Hitchc.) Barkworth, *Festuca hallii* (Vasey) Piper and *Poa pratensis* (L.) (Brown and Cahill, 2019). The site is part of the Aspen Parkland ecoregion, a savanna-type habitat characterized by a mosaic of mixed-grass prairie and trembling aspen (*Populus tremuloides* Michx.). The field site is periodically grazed by cattle with a heavy grazing event in October 2019 and a light grazing event occurring in May 2020.

### Study design

We sampled twenty-four plots (50 cm x 50 cm), arranged in twelve blocks of paired plots, which were originally established in 2016 (Brown & Cahill, 2020). Each block contained an undisturbed plot, where no standing vegetation was terminated, and a disturbed plot, where all standing vegetation was terminated. Disturbed plots were created in May 2016, by having all biomass trimmed to the soil surface and an undiluted glyphosate herbicide (Roundup®, Bayer) liberally applied to the remaining stems to ensure death of the resident vegetation. This treatment was maintained through August 2018 with any regenerating plant materials or newly germinated recruits trimmed and painted with herbicide during the growing seasons. This treatment does not represent any specific natural event, and instead is testing the extreme event of complete removal of the resident vegetation, without a soil disturbance. Additionally, this treatment does not remove the seed bank present at the site (Brown & Cahill, 2020) and thus does not affect new plant recruitment from seed after the treatment window (see Grubb, 1977).

Plant community composition was measured in July 2018 by visually estimating percent cover of all species present within each plot. Two years post-treatment, in July 2020, plot pairs were revisited, by which time vegetation had regrown in the disturbed plots. Communities were colonized through enhanced germination of seed from the existing seed bank and seed dispersal from surrounding areas (Brown & Cahill 2020), Community composition was measured using percent cover estimation of each species. Sedges were unable to be identified to species and were recorded as “*Carex* spp.”.

#### *Plant traits*

Disturbance can alter abiotic conditions (Suding & Goldberg 2001); however, here we focus on its impacts on vegetative traits. Plant trait data came from a database developed principally at this field site (Cahill, 2020), thus representing local trait data. Details of trait



measures are found in Cahill (2020), but largely follow the methods outlined in Cornelissen et al. (2003) and Pérez-Harguindeguy et al. (2013). Here we focused on five traits which encompass aspects of plant structure and above- and belowground resource acquisition: maximum height, specific leaf area (SLA), specific root length (SRL), leaf nitrogen percentage (N %), and root N %. See Cahill (2020) for trait definitions. These traits were chosen to provide a holistic scope of above and below ground functional strategies with reference to trait groups described by Cadotte (2017). Site-specific trait data was available in the database for all species except for *Cirsium vulgare* (Savi) Tenore, *Collomia linearis* Nuttall, *Gentianella amarella* (Linnaeus) Börner, *Sonchus arvensis* Linnaeus, and two unidentified forbs. Trait data was obtained for species that represent at least 93% of total composition, which exceeds the 80% threshold standard for trait studies (Pakeman & Quested 2007).

#### *Trait profiles and functional diversity*

To characterize communities by their traits, we first calculated community weighted means (CWMs) for five traits: SLA, maximum height, leaf N %, root N %, and SRL. CWMs are the average value of a given trait in a community weighted by the abundance of all species possessing said trait (Lavorel et al., 2008), and are useful for understanding community properties and dynamics, as well as quantifying community change (Garnier et al., 2004, 2007; Louault et al., 2005). CWMs were calculated at the species-level. While disturbance is likely to result in intraspecific variability in functional traits, here we focus on species-level values as a first-level test to detect if disturbance does result in persistent change to community functional traits. We encourage future studies to collect trait data from individual plants across species to quantify how intraspecific trait variation changes with disturbance regimes. Outlier trait values (values more than three standard deviations away from the species' mean) were removed prior to

calculating CWM. We then quantified the functional diversity of communities using functional richness (FRic), functional evenness (FEve), functional divergence (FDiv), and Rao's quadratic entropy (Q) (Villéger, Mason, & Mouillot, 2008; Mouchet et al., 2010; Table 1). These metrics allow us to characterize the volume (via FRic), evenness (via FEve), and spread (via FDiv and Q) of the communities' functional traits in multidimensional space. By using these multivariate descriptors of communities, we are able to compare communities' character before and after disturbance, as well as to determine if community traits become more or less homogenous as a result of disturbance. We used package vegan (Oksanen et al., 2017) in program R (v 4.0.0; R Core Team, 2020) to compute species richness and evenness, using methods from Oksanen (2020). We used package FD (Laliberté, Legendre, & Shipley, 2014) to compute CWMs. We also computed FRic, FDiv, FEve, and Rao's Q using package FD.

## Statistical analysis

To determine if community traits differed between control and disturbed treatments after recovery, we used five separate linear mixed models (LMMs). The CWM's for SLA, height, leaf N %, root N %, and SRL were used as response variables, plot type (disturbed or undisturbed) was a fixed effect and block (i.e., disturbed and undisturbed plot location) was a random effect. "Block" was included as a random effect in models to account for spatial autocorrelation in community data as disturbed and undisturbed plots were adjacent. All LMMs were run using an underlying normal distribution with the lme4 (Bates et al., 2015) and lmerTest (Kuznetsova, Brockhoff, & Christensen, 2017) packages. We also used four separate LMMs to quantify how functional diversity measures, namely FRic, FDiv, FEve, and Rao's Q, differed between disturbance types. FRic, FDiv, FEve, and Rao's Q were used as response variables, block was included as a random effect and plot type (disturbed or undisturbed) was a fixed effect in all

models. Functional richness was log-transformed to fit assumptions of normality. To determine whether disturbed and undisturbed communities had different community compositions, we conducted a permutational multivariate analysis of variance (PERMANOVA), with plot as a strata, using packages *vegan* and *RVAideMemoire* (Hervé, 2021).

## Results

Between 2018 and 2020, total species richness in undisturbed plots decreased from 55 to 52 while average species richness in disturbed plots increased from 0 in 2018 to 53 in 2020 (Table S1). Six species were found only in disturbed communities (*Androsace septentrionalis*, *Cirsium arvense*, *Mulgedium pulchellum*, *Thalictrum venulosum*, an unidentified *Brassicaceae* plant, and an unidentified herbaceous dicot; Table S1). *Androsace septentrionalis*, *Cirsium arvense*, and *Mulgedium pulchellum* are commonly found in disturbed areas (Tannas, 2004). In particular, *Cirsium arvense* is associated high rates of reproduction and dispersal. 15 species were found only in undisturbed communities (Table S1). These species, except *Fallopia convolvulus*, are all native to Alberta (Desmet & Brouilet, 2013).

Despite persistent effects on local diversity, and although disturbed plots began with zero species present in 2018, within two years there was no significant difference between plot-level (alpha) richness and evenness between disturbed and undisturbed plots (richness = 17, evenness = 0.82; Fig.1). However, underlying this similarity are differences in species composition ( $R^2 = 0.24$ ,  $F = 7.06$ ,  $p = 0.001$ ; Fig. 2), with one third of plant species unique to either treatment type (Fig. 1, Table S1). Gap communities were segregated from undisturbed communities in multivariate space, with the exception of one disturbed/undisturbed pair (pair #12) (Fig. 2).

Community weighted means of SLA, leaf N %, and root N % differed between disturbed and undisturbed plots, with disturbed plots typically having trait values more consistent with the

‘fast’ end of the leaf economics spectrum. Specifically, disturbed plots had significantly larger CWM for SLA, leaf %N, root %N, and there was a trend towards larger root SRL (Fig.3; Table 2). There was no difference in CWM of maximum height, indicating a more rapid recovery to overall physiognomy relative to other functional characteristics of the communities.

Gap communities were functionally distinct from undisturbed communities after two years of recovery. Undisturbed communities showed higher FDiv values ( $FDiv = 0.08 \pm 0.02$ ,  $p = 0.0020$ ; Fig.4). FEve ( $FEve = 0.07 \pm 0.02$ ,  $p = 0.0129$ ; Fig.4), FRic (difference =  $1.07 \pm 1.16$ ,  $p = 0.376$ ; Fig.4), and Rao’s Q (difference =  $0.004 \pm 0.002$ ,  $p = 0.0733$ ; Fig.4) were not significantly different among the two treatments (Table 3).

## Discussion

Although local communities recovered in species richness after only two years, there were a number of legacies of disturbance found in functional traits. There are persistent effects of disturbance on local diversity, suggesting successional communities are shaped by a combination of local dispersal and niche conditions. However, given competition can be reduced by disturbance (Wilson & Tilman, 1993), dispersal most likely limits recruitment in gap communities. At the same time, at the plot level we find there is great stability in species richness and evenness, suggesting the local structure of communities in this system is highly stable but the species who fill each “role” are variable. Thus, the functional differences we observe are not due to fundamental changes in the dominance structure (i.e. evenness) of successional communities, but rather due to species filtering.

## Traits after disturbance

Consistent with *a priori* expectations, we show disturbance leads to functional shifts favouring species with higher SLA, leaf N %, and root N %, which are important for the rapid

acquisition of resources. SLA and leaf nitrogen content are widely viewed as indicative of a fast-growing, rapid nutrient acquisition strategy (Wright et al., 2004; Liu et al., 2017). Greater leaf nitrogen content works in concert with high SLA to increase energy exploitation through improved photosynthetic capacity, as high leaf N content is necessary for photosynthetic protein functioning (Wright et al., 2004). High root N is also indicative of quick resource acquisition as it is related to high root respiration, high foraging ability, and low root longevity (Craine et al., 2002; Reich, 2014; Roumet et al., 2016; McCormack et al., 2017). SRL, while higher in gap communities, was not significantly different between plot types. Typically SRL indicates potential resource uptake per root mass investment (Reich, 2014), and high SRL is associated with quick growth, high foraging capacity, and lower root longevity (Comas & Eissenstat, 2004; Roumet et al., 2016); as such, that gap communities did not show significantly higher SRL is contrary to our expectations. Overall, the higher levels of SLA, leaf N %, and root N % among the disturbed plots signal post-disturbance conditions permit the success of quick-growing plants that can quickly access resources. Thus, it is likely that the spatial variability of disturbances in this system are an important means to create functional variation across the landscape.

Height variation in grasslands is a significant predictor of species richness and community productivity (Brown & Cahill, 2019), yet we found that maximum height recovers quickly (within two years) after disturbance and is not significantly different among successional and undisturbed communities. This is surprising as greater height is thought to be indicative of greater competitive ability (Givnish, 1995; Cornelissen et al., 2003; Falster and Westoby, 2003).

# **Functional diversity after disturbance**

Disturbance causes a number of changes to functional diversity, with functional diversity typically increasing in gap communities (Purschke et al., 2013; Eler et al., 2018). However, we

observed that disturbance either decreased or did not affect functional diversity measures. There was no difference in FRic values between the disturbed and undisturbed plots, indicating both treatments filled the same amount of functional niche space (Schleuter et al., 2010). Similarly, FEve did not differ between treatments, denoting that species abundances and/or the functional distances between species were equally even in disturbed and undisturbed plots. However, FDiv values were significantly higher in undisturbed communities. Lower FDiv values in the disturbed plots signify that the most abundant species in disturbed plots had more homogenous trait ranges. Thus, while disturbance does not affect the breadth or evenness of community functional traits, it does lower FDiv, promoting homogenization of functional diversity.

## Conclusions

Overall, we found while traditional metrics of community composition such as species richness and evenness recovered within two years of disturbance, there were persistent impacts of disturbance on community-level traits and functional diversity. SLA, leaf N %, and root N % values were significantly larger in the disturbed condition, supporting the conclusion that species in gap areas are more likely to possess traits that support faster resource acquisition. The prevalence of individuals possessing these “fast” traits was reflected in distinct differences in community membership among undisturbed and gap communities. Disturbance also impacted functional diversity by promoting homogenization of community’s functional traits. In all, this work suggests functional trait shifts from small disturbances are a critical mechanism for maintaining spatial heterogeneity in grassland systems, even as species richness and evenness recover.

## Acknowledgements

300 We would like to thank K. Hardman, T. Blenkinsopp, I. Peetoom Heida, and T. Barber-Cross for  
 301 their assistance in the field. We would like to thank S. Sugden for his assistance with the data  
 302 analysis and the selection of functional traits.

303

# References

- Bates, D., Mächler, M., Bolker, B. and Walker, S. (2015) Fitting linear mixed-effects models using lme4. *Journal of Statistical Software*, 67, 1-48.  
<https://doi.org/doi:10.18637/jss.v067.i01>
- Brown, C., and Cahill, J.F. Jr. (2020) Replication Data for: Standing vegetation as a coarse biotic filter for seed bank dynamics: effects of gap creation on seed inputs and outputs in a native grassland. <https://doi.org/10.7939/DVN/IGVVFZ>, UAL Dataverse.
- Brown, C., and Cahill, J.F. Jr. (2020) Standing vegetation as a coarse biotic filter for seed bank dynamics: Effects of gap creation on seed inputs and outputs in a native grassland. *Journal of Vegetation Science*, 31, 1006–1016. <https://doi.org/10.1111/jvs.12890>
- Cadotte, M.W. (2007) Competition-colonization trade-offs and disturbance effects at multiple scales. *Ecology*, 88(4), 823-829. <https://doi.org/10.1890/06-1117>
- Cadotte, M.W. (2017) Functional traits explain ecosystem function through opposing mechanisms. *Ecology Letters*, 20(8), 989-996. <https://doi.org/10.1111/ele.12796>
- Cadotte, M.W., Carscadden, K. and Mirotchnick, N. (2011) Beyond species: functional diversity and the maintenance of ecological processes and services. *Journal of Applied Ecology*, 48, 1079-1087. <https://doi.org/10.1111/j.1365-2664.2011.02048.x>
- Cahill, J. F. Jr. (2003) Lack of relationship between below-ground competition and allocation to roots in 10 grassland species. *Journal of Ecology*, 91, 532-540.  
<https://doi.org/10.1046/j.1365-2745.2003.00792.x>
- Cahill, J. F. Jr. (2020) Alberta grassland plant trait data. <https://doi.org/10.7939/r3-wszy-4x39>



- Chapman, E.J., Childers, D.L., and Vallino, J.J. (2016) How the second law of thermodynamics has informed ecosystem ecology throughout its history. *BioScience*, 66(1), 27-39.  
<https://doi.org/10.1093/biosci/biv166>
- Comas, L. H., and Eissenstat, D. M. (2004) Linking fine root traits to maximum potential growth rate among 11 mature temperate tree species. *Functional Ecology*, 18(3), 388–397.  
<https://doi.org/10.1111/j.0269-8463.2004.00835.x>
- Cornelissen, J.H.C., Lavorel, S., Garnier, E., Díaz, S., Buchmann, N., Gurvich, D.E., Reich, P.B., ter Steege, H., et al. (2003) A handbook of protocols for standardised and easy measurement of plant functional traits worldwide. *Australia Journal of Botany*, 51(4), 335–380. <https://doi.org/10.1071/BT02124>
- Craine, J.M., Tilman, D., Wedin, D., Reich, P., Tjoelker, M. and Knops, J. (2002) Functional traits, productivity and effects on nitrogen cycling of 33 grassland species. *Functional Ecology*, 16(5), 563-574. <https://doi.org/10.1046/j.1365-2435.2002.00660.x>
- Davidson, A.D., Detling, J.K., and Brown, J.H. (2012). Ecological roles and conservation challenges of social, burrowing, herbivorous mammals in the world’s grasslands. *Frontiers in Ecology and the Environment*. 10(9), 477-486. <https://doi:10.1890/110054>
- Davidson, A.D., and Lightfoot, D.C. (2008). Burrowing rodents increase habitat heterogeneity in a desert grassland. *Journal of Arid Environments*. 72(7), 1133-1145.  
<https://doi.org/10.1016/j.jaridenv.2007.12.015>
- Davis, M.A., Grime, J.P, and Thompson, K. (2000) Fluctuating resources in plant communities: a general theory of invasibility. *Journal of Ecology*, 88(3), 528-534.  
<https://doi.org/10.1046/j.1365-2745.2000.00473.x>

- 348 Desmet, P., and Brouilet, L. (2013) Database of Vascular Plants of Canada (VASCAN): a  
349 community contributed taxonomic checklist of all vascular plants of Canada, Saint Pierre  
350 and Miquelon, and Greenland. *PhytoKeys*, **25**, 55-67.  
351 <http://dx.doi.org/10.3897/phytokeys.25.3100>
- 352  
353 di Virgilio A., and Morales J.M. 2016. Towards evenly distributed grazing patterns: including  
354 social context in sheep management strategies. *PeerJ* , 4:e2152.  
355 <https://doi.org/10.7717/peerj.2152>
- 356 Díaz, S., Lavorel, S., de Bello, F., Quétier, F., Grigulis, K., and Robson, T.M. (2007)  
357 Incorporating plant functional diversity effects in ecosystem service assessments.  
358 *Proceedings of the National Academy of Science*, 104(52), 20684-20689.  
359 <https://doi.org/10.1073/pnas.0704716104>
- 360 Eler, K., Kermavnar, J., Marinsek, A., and Kutnar, L. (2018) Short-term changes in plant  
361 functional traits and understory functional diversity after logging of different intensities:  
362 a temperate fir-beech forest experiment. *Annals of Forest Research*, 61(2), 223-241.
- 363 Escobedo, V.M., Rios, S.R., Alcayaga-Olivares, Y., and Gianoli, E. (2021) Disturbance  
364 reinforces assembly processes differentially across spatial scales. *Annas of Botany*,  
365 127(2), 175-189. <http://doi.org/10.1093/aob/mcaa162>
- 366 Falster, D. S., and Westoby, M. (2003) Plant height and evolutionary games. *Trends in Ecology*  
367 *and Evolution*, 18(7), 337-343. [https://doi.org/10.1016/S0169-5347\(03\)00061-2](https://doi.org/10.1016/S0169-5347(03)00061-2)
- 368 Garnier, E., Cortez, J., Billès, G., Navas, M.-L., Roumet, C., Debussche, M., *et al.* (2004) Plant  
369 functional markers capture ecosystem properties during secondary succession. *Ecology*,  
370 85(9), 2630-2637. <https://doi.org/10.1890/03-0799>

- 371 Garnier, E., Lavorel, S., Ansquer, P., Castro, H., Cruz, P., Dolezal, J., *et al.* (2007) Assessing the
- 372 effects of land-use change on plant traits, communities, and ecosystem functioning in
- 373 grasslands: a standardized methodology and lessons from an application to 11 European
- 374 sites. *Annals of Botany*, 5(1), 967-985. <https://doi.org/10.1093/aob/mcl215>
- 375 Givnish, T.J., (1995) Plant Stems: Biomechanical Adaptation for Energy Capture and Influence
- 376 on Species Distributions, In: Gartner, B. L. (Eds), *Plant Stems: Physiology and*
- 377 *Functional Morphology*. Cambridge: Academic Press, pp. 3-49.
- 378 <https://doi.org/10.1016/B978-0-12-276460-8.X5000-0>
- 379 Godfree, R., Lepshi, B., Reside, A., Bolger, T., Robertson, B., Marshall, D. and Carnegie, M.
- 380 (2011) Multiscale topographic heterogeneity increases resilience and resistance of a
- 381 dominant grassland species to extreme drought and climate change. *Global Change*
- 382 *Biology*, 17: 943-958. <https://doi-org/10.1111/j.1365-2486.2010.02292.x>
- 383
- 384 Grubb, P.J. (1977) The maintenance of species-richness in plant communities: the importance of
- 385 the regeneration niche. *Biological Reviews*, 52, 107-145. [https://doi.org/10.1111/j.1469-](https://doi.org/10.1111/j.1469-185X.1977.tb01347.x)
- 386 [185X.1977.tb01347.x](https://doi.org/10.1111/j.1469-185X.1977.tb01347.x)
- 387 Fried, G., Villers, A., and Porcher, E. (2018) Assessing non-intended effects of farming practices
- 388 on field margin vegetation with a functional approach. *Agriculture, Ecosystems &*
- 389 *Environment*, 261, 33-44, <https://doi.org/10.1016/j.agee.2018.03.021>
- 390 Huang, M., Liu, X., Cadotte, M.W. and Zhou, S. (2020) Functional and phylogenetic diversity
- 391 explain different components of diversity effects on biomass production. *Oikos*, 129(8),
- 392 1185-1195. <https://doi.org/10.1111/oik.07032>
- 393 Jentsch, A. and White, P. (2019) A theory of pulse dynamics and disturbance in ecology.
- 394 *Ecology*, 100(7), e02734. <https://doi.org/10.1002/ecy.2734>

395 Kunstler, G., Falster, D., Coomes, D., Hui, F., Kooyman, R.M., Laughlin, D.C., Poorter, L.,  
 396 Vanderwel, M., *et al.* (2016) Plant functional traits have globally consistent effects on  
 397 competition. *Nature*, 529, 204–207. <https://doi.org/10.1038/nature16476>  
 398 Kuznetsova, A., Brockhoff, P.B., and Christensen, R.H.B. (2017) lmerTest package: Tests in  
 399 linear mixed effects models. *Journal of Statistical Software*, 82(13), 1-26.  
 400 <https://doi.org/10.18637/jss.v082.i13>  
 401 Laliberté, E., and Legendre, P. (2010) A distance-based framework for measuring functional  
 402 diversity from multiple traits. *Ecology*, 91, 299-305.  
 403 Laliberté, E., Legendre, P., and Shipley, B. (2014) *FD: measuring functional diversity from*  
 404 *multiple traits, and other tools for functional ecology. R package version 1.0-12.*  
 405 Available at <https://cran.r-project.org/web/packages/FD/index.html> [Accessed January  
 406 2021]  
 407 Lavorel, S., Grigulis, K., McIntyre, S., Williams, N.S.G., Garden, D., Dorrough, J., Berman, S.,  
 408 Quétier, F., Thébault, A., and Bonis, A. (2008) Assessing functional diversity in the field  
 409 - methodology matters! *Functional Ecology*, 22, 134-147. [https://doi: 10.1111/j.1365-](https://doi:10.1111/j.1365-2435.2007.01339.x)  
 410 [2435.2007.01339.x](https://doi:10.1111/j.1365-2435.2007.01339.x)  
 411 Laughlin, D.C. (2014) The intrinsic dimensionality of plant traits and its relevance to community  
 412 assembly. *Journal of Ecology*, 102(1), 186-193. <https://doi.org/10.1111/1365-2745.12187>  
 413 Liu, J., Zhang, X., Song, F., Zhou, S., Cadotte, M.W. and Bradshaw, C.J.A. (2015). Explaining  
 414 maximum variation in productivity requires phylogenetic diversity and single functional  
 415 traits. *Ecology*, 96, 176-183. <https://doi.org/10.1890/14-1034.1>

- 416 Liu, M., Wang, Z., Li, S. Lü, X., Wang, X., and Han, X. (2017) Changes in specific leaf area of  
417 dominant plants in temperate grasslands along a 2500-km transect in northern China.  
418 *Scientific Reports*, 7. <https://doi.org/10.1038/s41598-017-11133-z>
- 419 Louault, F., Pillar, V.D., Aufrère, J., Garnier, E., and Soussana, J.-F. (2005) Plant traits and  
420 functional types in response to reduced disturbance in a semi-natural grassland. *Journal*  
421 *of Vegetation Science*, 16(2), 151-160. [https://doi.org/10.1111/j.1654-](https://doi.org/10.1111/j.1654-1103.2005.tb02350.x)  
422 [1103.2005.tb02350.x](https://doi.org/10.1111/j.1654-1103.2005.tb02350.x)
- 423 Loughnan, D. and Gilbert, B. (2017) Trait-mediated community assembly: distinguishing the  
424 signatures of biotic and abiotic filters. *Oikos*, 126(8), 1112-  
425 1122. <https://doi.org/10.1111/oik.03945>
- 426 McCormack, M.L., Guo, D., Iversen, C.M., Chen, W., Eissenstat, D.M., Fernandez, C.W., Li, *et*  
427 *al.* (2017) Building a better foundation: improving root-trait measurements to understand  
428 and model plant and ecosystem processes. *New Phytologist*, 215(1), 27-37.  
429 <https://doi.org/10.1111/nph.14459>
- 430 Mouchet, M.A., Villéger, S., Mason, N.W.H. and Mouillot, D. (2010) Functional diversity  
431 measures: an overview of their redundancy and their ability to discriminate community  
432 assembly rules. *Functional Ecology*, 24(4), 867-876. [https://doi.org/10.1111/j.1365-](https://doi.org/10.1111/j.1365-2435.2010.01695.x)  
433 [2435.2010.01695.x](https://doi.org/10.1111/j.1365-2435.2010.01695.x)
- 434 Mouillot, D., Graham, N.A., Villéger, S., Mason, N.W., and Bellwood, D.R. (2013) A functional  
435 approach reveals community responses to disturbances. *Trends Ecology and Evolution*,  
436 28(3), 167-77. <https://doi.org/10.1016/j.tree.2012.10.004>
- 437 Mursinoff, S. and Tack, A.J.M. (2017) Spatial variation in soil biota mediates plant adaptation to  
438 a foliar pathogen. *New Phytologist*, 214, 644-654. <https://doi-org/10.1111/nph.14402>

- Myers, J.A., Chase, J. M., Crandall, R. M., and Jiménez, I. (2015) Disturbance alters beta-diversity but not the relative importance of community assembly mechanisms. *Journal of Ecology*, 103(5), 1291-1299. <https://doi-org/10.1111/1365-2745.12436>
- Oksanen, J. (2020) Vegan: ecological diversity. Available at <https://cran.r-project.org/web/packages/vegan/vignettes/diversity-vegan.pdf> [Accessed January 2021]
- Oksanen, J., Blanchet F. G., Friendly, M., Kindt, R., Legendre, P., McGlinn, D. *et al.* (2017) *Vegan: community ecology package. Version 2.4-5*. Available at <https://cran.r-project.org/web/packages/vegan/index.html> [Accessed 21 January 2018]
- Olden, J.D., LeRoy Poff, N., Douglas, M.R., Douglas, M.E., and Fausch, K.D. (2004) Ecological and evolutionary consequences of biotic homogenization. *Trends in Ecology and Evolution*, 19(1), 18-24. <http://dx.doi.org/10.1016/j.tree.2003.09.010>
- Pakeman, R.J. (2014) Functional trait metrics are sensitive to the completeness of the species' trait data? *Methods in Ecology and Evolution*, 5(1), 9-15. <https://doi.org/10.1111/2041-210X.12136>
- Pakeman, R.J., and Quested, H.M. (2007) Sampling plant functional traits: What proportion of the species need to be measured? *Applied Vegetation Science*, 10(1), 91-96. <https://doi.org/10.1111/j.1654-109X.2007.tb00507.x>
- Parreira de Castro, D.M., Dolédec, S., and Callisto, M. Land cover disturbance homogenizes aquatic insect functional structure in neotropical savanna streams. *Ecological Indicators*, 84, 573-582. <http://dx.doi.org/10.1016/j.ecolind.2017.09.030>
- Pérez-Harguindeguy, N., Díaz, S., Garnier, E., Lavorel, S., Poorter, H., Jaureguiberry, P., Bret-Harte, M. S., Cornwell, W. K., *et al.* (2013) New handbook for standardised

measurement of plant functional traits worldwide. *Australian Journal of Botany*, 61(3), 167-234. <https://doi.org/10.1071/BT12225>

Purschke, O., Schmid, B.C., Sykes, M.T., Poschlod, P., Michalksi, S.G., Durka, W., Kühn, I., Winter, M., and Prentice, H.C. (2013) Contrasting changes in taxonomic, phylogenetic, and functional diversity during a long-term succession: insights into assembly processes. *Journal of Ecology*, 101, 857-866. <https://doi.org/10.1111/1365-2745.12098>

R Core Team (2020) R: A language and environment for statistical computing. R Foundation for Statistical Computing, Vienna, Austria. URL <https://www.R-project.org/>.

Reich, P.B. (2014) The world-wide ‘fast–slow’ plant economics spectrum: a traits manifesto. *Journal of Ecology*, 102(2), 275-301. [https://doi-](https://doi.org.login.ezproxy.library.ualberta.ca/10.1111/1365-2745.12211)  
[org.login.ezproxy.library.ualberta.ca/10.1111/1365-2745.12211](https://doi.org/login.ezproxy.library.ualberta.ca/10.1111/1365-2745.12211)

Roscher, C., Schumacher, J., Gubsch, M., Lipowsky, A., Weigelt, A., Buchmann, N., Schmid, B., and Schulze, E.D. (2012) Using plant functional traits to explain diversity–productivity relationships. *PLoS ONE*, 7(5).  
<https://doi.org/10.1371/journal.pone.0036760>

Rosenfeld, J.S. (2002) Functional redundancy in ecology and conservation. *Oikos*, 98, 156–162. <https://doi.org/10.1034/j.1600-0706.2002.980116.x>

Roumet, C., Birouste, M., Picon-Cochard, C., Ghestem, M., Osman, N., Vrignon-Brenas, S., Cao, K.-f. and Stokes, A. (2016) Root structure–function relationships in 74 species: evidence of a root economics spectrum related to carbon economy. *New Phytologist*, 210(3), 815-826. <https://doi.org/10.1111/nph.13828>

- Schleuter, D., Daufresne, M., Massol, F. and Argillier, C. (2010) A user's guide to functional diversity indices. *Ecological Monographs*, 80(3), 469-484. <https://doi.org/10.1890/08-2225.1>
- Suding, K.N. (2001). The effects of gap creation on competitive interactions: Separating changes in overall intensity from relative rankings. *Oikos*. 94(2), 219-227. <https://doi.org/10.1034/j.1600-0706.2001.940202.x>
- Suding, K.N., and Goldberg, D. (2001) Do Disturbances alter competitive hierarchies? Mechanisms of change following gap creation. *Ecology*, 82(8), 2133-2149. [https://doi.org/10.1890/0012-9658\(2001\)082\[2133:DDACHM\]2.0.CO;2](https://doi.org/10.1890/0012-9658(2001)082[2133:DDACHM]2.0.CO;2)
- Tannas, K.E. (2004) Common Plants of the Western Rangelands – Volume 3: Forbs. Alberta Agriculture and Rural Development, Edmonton, AB. ISBN 0-7732-6162-1
- Valladares, F., Wright, S.J., Lasso, E., Kitajima, K. and Pearcy, R.W. (2000) plastic phenotypic response to light of 16 congeneric shrubs from a panamanian rainforest. *Ecology*, 81: 1925-1936. [https://doi.org/10.1890/0012-9658\(2000\)081\[1925:PPRTLO\]2.0.CO;2](https://doi.org/10.1890/0012-9658(2000)081[1925:PPRTLO]2.0.CO;2)
- Villéger, S., Mason, N.W.H., and Mouillot, D. (2008) New multidimensional functional diversity indices for a multifaceted framework in functional ecology. *Ecology*, 89, 2290-2301. <https://doi.org/10.1890/07-1206.1>
- Wardle, D.A., Bonner, K.I., Barker, G.M., Yeates, G.W., Nicholson, K.S., Bardgett, R.D., Watson, R.N. and Ghani, A. (1999) Plant removals in perennial grassland: Vegetation dynamics, decomposers, soil biodiversity, and ecosystem properties. *Ecological Monographs*, 69(4), 535-568. [https://doi.org/10.1890/0012-9615\(1999\)069\[0535:PRIPGV\]2.0.CO;2](https://doi.org/10.1890/0012-9615(1999)069[0535:PRIPGV]2.0.CO;2)



506 Wilson, S.D, and Tilman, D. (1993) Plant competition and resource availability in response to  
 507 disturbance and fertilization. *Ecology*, 74(2), 599-611. <https://doi.org/10.2307/1939319>  
 508 Wright, I.J., Reich, P.B., Westoby, M., Ackerly, D.D., Baruch, Z., Bongers, F., *et al.* (2004) The  
 509 worldwide leaf economics spectrum. *Nature*, 428, 821–827. <https://doi->  
 510 [org.login.ezproxy.library.ualberta.ca/10.1038/nature02403](https://doi.org/login.ezproxy.library.ualberta.ca/10.1038/nature02403)

**Table 1** (on next page)

Functional diversity metric definitions.

Functional diversity metric definitions	
Functional diversity (FD)	The functional space occupied by species, where axes are functional features (Rosenfeld, 2009; Vileger et al. 2008). The functional differences between a group of species (Tillman, 2001)
Functional richness (FRic)	The breadth of functional space filled by a communities (Vileger et al. 2008)
Functional evenness (FEve)	The evenness of the distribution of abundances and functional features of species (Vileger et al. 2008)
Functional divergence (FDiv)	The average distance of species abundances from the centre of functional space (Mouchet et al. 2010)
Rao's quadratic entropy (Q)	The average functional distance between two randomly selected species in a group (Mouchet et al. 2010).

# Table 2 (on next page)

Results of the linear mixed models (LMM) for traits.

Community weighted means for specific leaf area (SLA), height, shoot percent nitrogen (shoot N %), root percent nitrogen (root N %), and specific root length (SRL) were used as response variables in separate models. Plot pair (i.e., disturbed and undisturbed plot location) was a random effect and plot type (disturbed or undisturbed) was used as the fixed effect. SE stands for standard error and df denotes degrees of freedom. Bold type indicates significant results.

1

	Disturbed plot mean $\pm$ SE	Undisturbed plot mean $\pm$ SE	df	<i>p</i> -value
Maximum height (cm)	35.78 ( $\pm$ 1.05)	36.30 ( $\pm$ 1.16)	11	0.66
Specific leaf area (cm <sup>2</sup> /g)	139.96 ( $\pm$ 2.99)	119.34 ( $\pm$ 2.99)	11	<b>2.64 x 10<sup>-5</sup></b>
Specific root length (cm/g)	5612.82 ( $\pm$ 448.19)	4550.30 ( $\pm$ 570.50)	11	0.09
Leaf nitrogen (%)	1.92 ( $\pm$ 0.04)	1.74 ( $\pm$ 0.06)	11	<b>0.01</b>
Root nitrogen (%)	1.05 ( $\pm$ 0.03)	0.95 ( $\pm$ 0.04)	11	<b>0.02</b>

2

3

# **Table 3**(on next page)

Results of the linear mixed models (LMM) for functional diversity.

Functional richness (FRic), functional divergence (FDiv), functional evenness (FEve), and Rao's Q were used as response variables in separate models. Plot pair (i.e., disturbed and undisturbed plot location) was a random effect and plot type (disturbed or undisturbed) was a fixed effect. SE stands for standard error and df denotes degrees of freedom. Bold type indicates significant results.

1

	Disturbed plot mean $\pm$ SE	Undisturbed plot mean $\pm$ SE	df	<i>p</i> -value
FRic (log transformed)	-39.96 ( $\pm$ 0.92)	-38.75 ( $\pm$ 1.22)	11	0.345
FEve	0.66 ( $\pm$ 0.02)	0.69 ( $\pm$ 0.02)	11	0.218
FDiv	0.73 ( $\pm$ 0.02)	0.81 ( $\pm$ 0.02)	11	<b>0.003</b>
Rao's Q	0.02 ( $\pm$ 0.001)	0.02 ( $\pm$ 0.002)	11	0.078

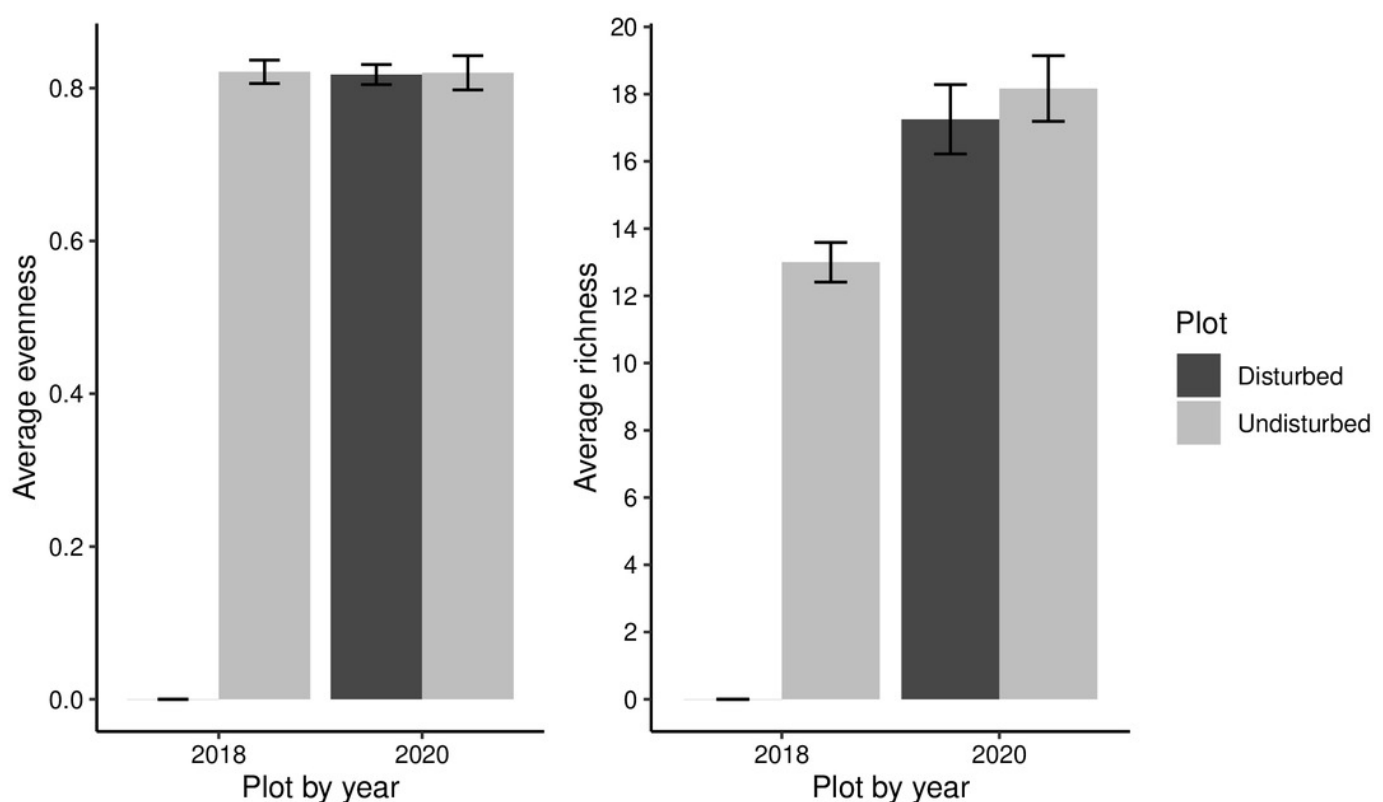
2

3

# Figure 1

Average species evenness and richness of disturbed and undisturbed plots in 2018 and 2020.

In disturbed plots, all biomass was trimmed to the soil surface and a glyphosate herbicide (Roundup®) applied to the remaining stems to ensure death of the resident vegetation from 2016 - 2018. Plots were allowed to regenerate from 2018 - 2020. Undisturbed plots had no standing vegetation removed. Species evenness and richness was recorded in the summer of 2020. Error bars represent standard error.

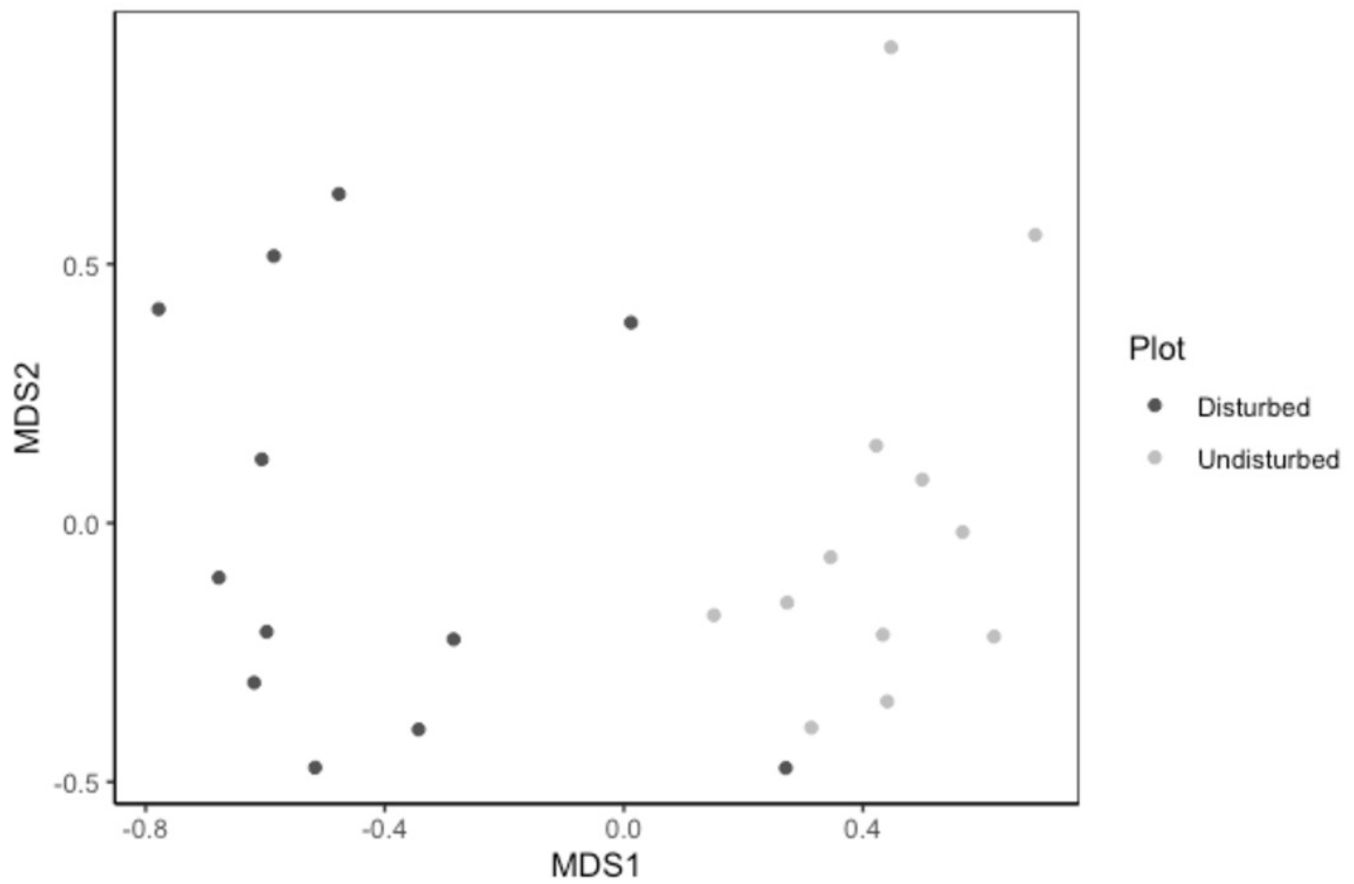




# Figure 2

Metric multidimensional scaling (MDS) of disturbed and undisturbed community composition.

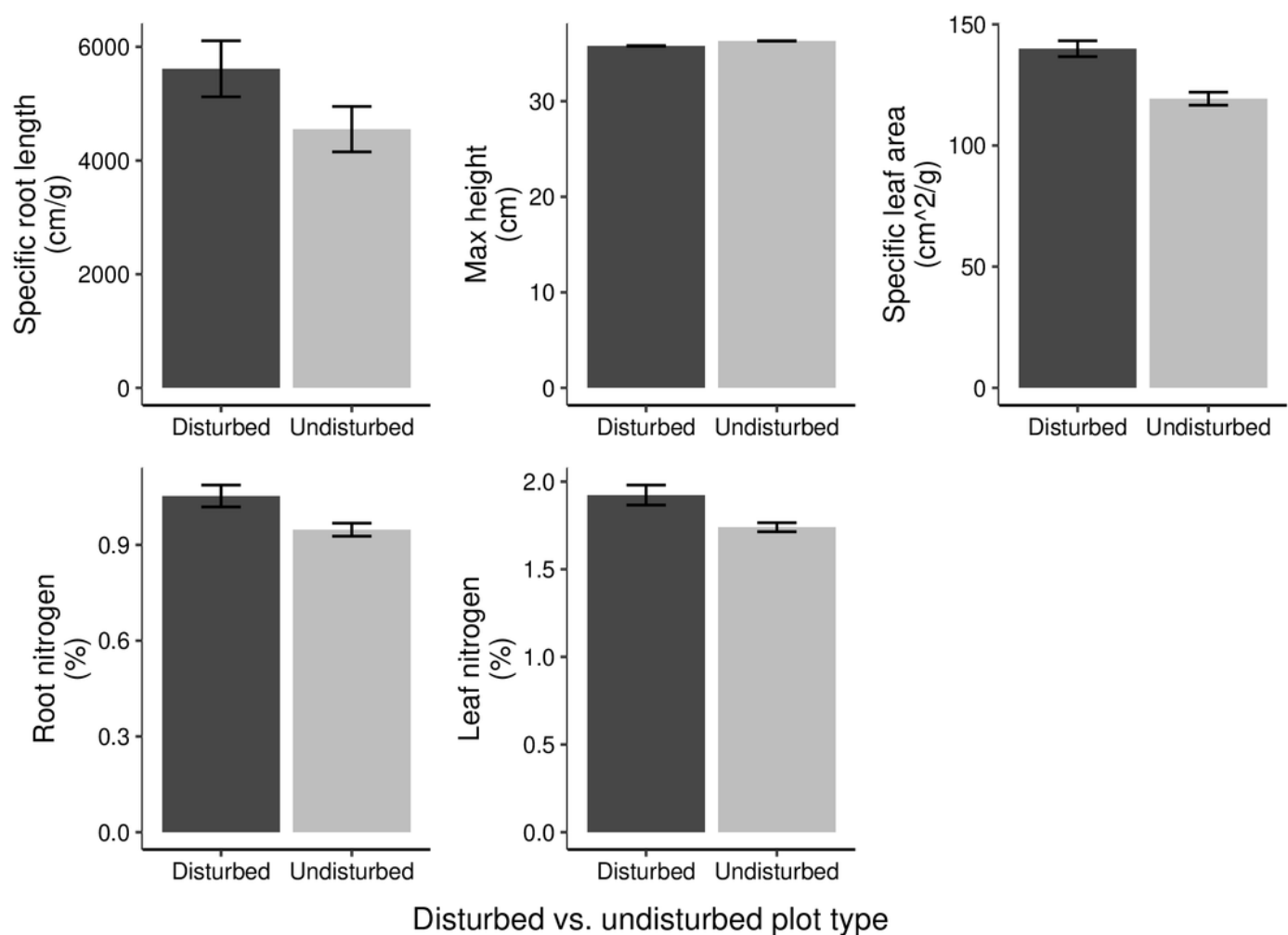
Data points denote 2020 plant community composition in disturbed and undisturbed plots. In disturbed plots, all biomass was trimmed to the soil surface and a glyphosate herbicide (Roundup©) applied to the remaining stems to ensure death of the resident vegetation from 2016 - 2018. Plots were allowed to regenerate from 2018 - 2020. Undisturbed plots had no standing vegetation removed. Community composition was assessed in the summer of 2020.



# Figure 3

Mean trait values in 2020 disturbed and undisturbed communities.

Comparisons of specific root length, maximum height, specific leaf area, root nitrogen, and leaf nitrogen between disturbed and undisturbed communities. Error bars represent standard error. Associated statistics are found in Table 2.



# Figure 4

Estimates of functional diversity values in 2020 disturbed and undisturbed communities.

Comparisons of functional richness, functional evenness, functional divergence, and Rao's quadratic entropy between disturbed and undisturbed communities. Functional richness was log-transformed to meet the assumption of normality and was multiplied by negative one. Error bars represent standard error. Associated statistics are found in Table 3.

