

# Determinants of pro-environmental behavior among excessive smartphone usage children and moderate smartphone usage children in Taiwan

Wei-Ta Fang<sup>Equal first author, 1</sup>, Eric Ng<sup>Equal first author, 2</sup>, Shu-Mei Liu<sup>Corresp., 3</sup>, Yi-Te Chiang<sup>1</sup>, Mei-Chuan Chang<sup>1</sup>

<sup>1</sup> Graduate Institute of Environmental Education, National Taiwan Normal University, Taipei, Taiwan

<sup>2</sup> School of Management and Enterprise, University of Southern Queensland, Queensland, Australia

<sup>3</sup> Department of Preschool Education, Hangzhou Normal University, Hangzhou, China

Corresponding Author: Shu-Mei Liu

Email address: liushumei@hznu.edu.cn

**Introduction:** Although there is evidence linking the relationships between smartphone usage with health, stress, and academic performance; however, there is still inadequate knowledge about the influence on pro-environmental behaviors. This study seeks to bridge this gap by adapting the theory of attribution framework to examine the effects of personal norms, social norms, perceived behavioral control on pro-environmental behavior of smartphone usage in children. **Methods:** A total of 225 children aged between 11 to 12 from eight selected public primary schools at the Hsinchu Science and Industrial Park in Taiwan were surveyed. Two distinct groups (excessive versus moderate usage) were purposefully selected for comparison, of which 96 participants were excessive smartphone users while the remaining 129 were moderate smartphone users. **Results:** Findings revealed significant differences between excessive and moderate smartphone usage children groups in personal norms ( $p < 0.001$ ), social norms ( $p = 0.002$ ), perceived behavioral control ( $p = 0.001$ ), and pro-environmental behavior ( $p = 0.001$ ). Findings for excessive smartphone usage children showed that social norms ( $\beta = 0.428$ ,  $t = 4.096^{***}$ ,  $p < 0.001$ ) had a direct predictive impact on pro-environmental behavior. In contrast, while there was no direct path established between personal norms and pro-environmental behavior ( $\beta = 0.177$ ,  $t = 1.580$ ,  $p > 0.05$ ), as well as social norms and pro-environmental behavior for moderate smartphone usage children ( $\beta = 0.181$ ,  $t = 1.924$ ,  $p > 0.05$ ), but such a relationship could be developed through the mediating effect of perceived behavioral control ( $\beta = 0.497$ ,  $t = 4.471^{***}$ ,  $p < 0.001$ ). **Discussion:** Results suggested that excessive smartphone usage children lack positive perceived behavioral control, and their pro-environmental behavior could only be predicted through explicit social norms. Whereas, pro-environmental behavior of moderate smartphone usage children was implicitly influenced by personal norms through perceived behavioral control.

# Determinants of pro-environmental behavior among excessive smartphone usage children and moderate smartphone usage children in Taiwan

Wei-Ta Fang<sup>1+</sup>, Eric Ng<sup>2+</sup>, Shu-Mei Liu<sup>3\*</sup>, Yi-Te Chiang<sup>1</sup>, and Mei-Chuan Chang<sup>1</sup>

<sup>1</sup> Graduate Institute of Environmental Education, National Taiwan Normal University, Taipei 116, Taiwan

<sup>2</sup> School of Management and Enterprise, University of Southern Queensland, Queensland 4350, Australia

<sup>3</sup> Department of Preschool Education, Hangzhou Normal University, Hangzhou, 311121, China

Corresponding Author:

Shumei Liu<sup>3</sup>

2318 Yuhangtan Road, Yuhang District, Hangzhou City, Zhejiang Province, PR China, 311121

Email address: liushumei@hznu.edu.cn; 20190115@hznu.edu.cn

<sup>+</sup> Equal first author; these authors contributed equally to this work.

## Abstract

**Introduction:** Although there is evidence linking the relationships between smartphone usage with health, stress, and academic performance; however, there is still inadequate knowledge about the influence on pro-environmental behaviors. This study seeks to bridge this gap by adapting the theory of attribution framework to examine the effects of personal norms, social norms, perceived behavioral control on pro-environmental behavior of smartphone usage in children.

**Methods:** A total of 225 children aged between 11 to 12 from eight selected public primary schools at the Hsinchu Science and Industrial Park in Taiwan were surveyed. Two distinct groups (excessive versus moderate usage) were purposefully selected for comparison, of which 96 participants were excessive smartphone users while the remaining 129 were moderate smartphone users.

**Results:** Findings revealed significant differences between excessive and moderate smartphone usage children groups in personal norms ( $p < 0.001$ ), social norms ( $p = 0.002$ ), perceived behavioral control ( $p = 0.001$ ), and pro-environmental behavior ( $p = 0.001$ ). Findings for excessive smartphone usage children showed that social norms ( $\beta = 0.428$ ,  $t = 4.096^{***}$ ,  $p < 0.001$ ) had a direct predictive impact on pro-environmental behavior. In contrast, while there was no direct path established between personal norms and pro-environmental behavior ( $\beta = 0.177$ ,  $t = 1.580$ ,  $p > 0.05$ ), as well as social norms and pro-environmental behavior for moderate smartphone usage children ( $\beta = 0.181$ ,  $t = 1.924$ ,  $p > 0.05$ ), but such a relationship could be

developed through the mediating effect of perceived behavioral control ( $\beta = 0.497$ ,  $t = 4.471^{***}$ ,  $p < 0.001$ ).

**Discussion:** Results suggested that excessive smartphone usage children lack positive perceived behavioral control, and their pro-environmental behavior could only be predicted through explicit social norms. Whereas, pro-environmental behavior of moderate smartphone usage children was implicitly influenced by personal norms through perceived behavioral control.

## Introduction

Nowadays, smartphones are becoming increasingly popular that have brought many changes to our day-to-day lives, particularly with the ease of access to a vast variety of mobile applications for the purpose of internet browsing, gaming, social networking, communication, and so on. This phenomenon has seen the number of smartphone users grow steadily from 2.5 billion in 2016 to 2.9 billion in 2018 and is expected to reach 3.8 billion by 2021 globally (Statista, 2020). The growth is stimulated by the many benefits (e.g. entertainment, banking, socializing, and gaming) offer by smartphones, and this has been attested by past studies (Kang & Jung, 2014; Lemola et al., 2015; Susanto et al., 2016). Although there are numerous advantages of using smartphones, but several side effects have also arisen due to the excessive smartphone usage. Particularly, the widespread use of smartphones is regarded as a factor influencing pro-environmental behavior, leading to disconnect people from the natural environment which has become substantial worldwide psychological and behavioral issues (Kadir et al., 2015; Lee et al., 2014; Chiang et al., 2019). While it remains controversial whether smartphone usage cause disconnectedness between people and natural environment (Fletcher, 2017; Miles et al., 2018), studies have found that adults who spent extended amount of time on smartphone in a day are more likely to exhibit a stronger negative pro-environmental behavior (Kesebir & Kesebir, 2017; Miles et al., 2018). Such extensive smartphone usage behavior is not only limited to adults, but also evident in children who are increasingly smartphone users nowadays. The smartphone technology has changed a child's growth and development, and there is evidence to support a close correlation between health, behavior, and smartphone usage (Dennison et al., 2013; Lee et al., 2014).

Studies show that children have spent more time and energy on smartphones nowadays that have led to a decrease in their physical outdoor activities and curiosity about the natural environment (Haug et al., 2015; Tian et al., 2018). Other studies have also investigated several different aspects of smartphone usage, such as factors influencing smartphone usage (Aljomaa et al., 2016; Park et al., 2013), impact of smartphone usage on social relationships (Choi et al., 2012), the effects of smartphone usage on academic performance (Samaha & Hawi, 2016), the relationship between smartphone usage and stress (Chiu, 2014; Wang et al., 2015), and relationship between smartphone usage and social anxiety and loneliness (Gao et al., 2016). However, there are very few studies attempted to combine the two fields of smartphone usage and environmental behaviors together, let alone explore their relationship. Therefore, the key focus of this study is to fill this gap by specifically investigating the impact of smartphone usage on children's pro-environmental behaviors. This is particularly important because experiences

gained through interactions with the environment during the early human development phase can have a considerable influence on a person's perception of the environment (Bandura, 2006).

# **Conceptual framework and hypotheses**

In the present study, we used Attribution Theory to explain the causes of children's pro-environmental behavior. Pro-environmental behavior refers to the behavior of a person who consciously minimizing his/her negative impact on the environment (Kollmuss & Agyeman, 2002). Attribution Theory posits that a behavior can be influenced by situations that arise from internal and/or external attributions (Heider, 2013; Kassin & Fein, 2010). Internal attributions refer to causes of behavior related to some internal characteristic, and two key elements involve are: (1) perceived behavioral control, and (2) personal norms (Onu et al., 2019; Wated & Sanchez, 2005; Xu et al., 2020). Perceived behavioral control is related to an individual's perceived ease or difficulty of performing personal capabilities to control external challenges (Ajzen, 1985). Whereas personal norms refer to the internal motivation of an individual's perceived moral obligations when taking an action; it is a kind of environmental self-awareness and self-discipline, which is believed to be associated with the generation of pro-environmental behavior (Ajzen & Driver, 1991; Bertoldo & Castro, 2016; Esfandiar et al., 2019; Thøgersen, 2006). External attributions are causes of behavior that derive from situations outside a person's control. Social norms are a key component of external attributions that goes beyond attitudes that shape people's behaviors with an attempt to conform to a perceived norm (Weiner, 2001; Yoon & Lee, 2016). Social norms refer to what people generally believe to be typical behaviors or actions in the group and there are reciprocal expectations of the people within a reference group (Paluck et al., 2010). Such an inter-dependence of expectation and action can often result in a strong resistant to change by people. The relationship and influence of these three key variables (i.e. perceived behavioral control, personal norms, social norms) on pro-environmental behaviors will be further discussed next.

# ***Personal norms, social norms and pro-environmental behaviors***

Studies using the theory of value-belief-norm have found personal norms to be one of the key motivations for individuals to be more autonomous and self-demanding to adopt pro-environmental behaviors (Abrahamse et al., 2009; Stern et al., 1999). In a study by Quinn and Burbach (2008), farmers' pro-environmental behaviors to improve surface water quality are found to be positively influenced by personal norms. Other previous studies have also suggested that pro-environmental behaviors are positively affected by personal norms. For example, personal norms can be used to predict recycling and environmentally friendly consumer behaviors (Ahn et al., 2012; Thøgersen, 2006; Turaga, 2010), influence conservation behaviors (Kaiser et al., 2005), increase riding on public transportation (Thøgersen, 2006), and reduce car usage (Abrahamse et al., 2009). Therefore, to understand the effect of personal norms on pro-environmental behaviors of children using smartphone in Taiwan, the following hypotheses are proposed:

**Hypothesis 1 (H1).** *Personal norms influence the pro-environmental behavior of excessive smartphone usage children.*

**Hypothesis 6 (H6).** *Personal norms influence the pro-environmental behavior of moderate smartphone usage children.*

Farrow et al. (2017) have identified various conceptualizations of social norms that are used to investigate the effects of social norms on pro-environmental behavior, and there is evidence to support the relationship. Previous studies have also used different theoretical models of behavior (e.g. Theory of Planned Behavior, Theory of Normative Expectations) from the social psychology and economics literature to explore the influence of social norms on pro-environmental behaviors, and the findings indicate the existence of a relationship between them (Azjen, 1991; Lapinski & Rimal, 2005). Vu et al. (2020) reveal that peer farmers' behaviors have a positive influence on farmers' adoption of organic fertilizer, and socially desired behaviors have been used more broadly to encourage pro-environmental farming practices in developed countries. Findings from a study by Duron-Ramos et al. (2020) suggest that children who show more altruistic values and sociable behavior toward others are more likely to demonstrate pro-environmental behaviors. Other studies have also found social norms affect recycling, organic food purchases, and the utilization of public transportation behaviors (Ferdinando et al., 2011; Thøgersen, 2006). Thus, this study seeks to understand the role that social norms play in the pro-environmental behaviors of children using smartphone in Taiwan. Given the above, two hypotheses are proposed:

**Hypothesis 2 (H2).** *Social norms influence the pro-environmental behavior of excessive smartphone usage children.*

**Hypothesis 7 (H7).** *Social norms influence the pro-environmental behavior of moderate smartphone usage children.*

### **Personal norms, social norms and perceived behavioral control**

Perceived behavioral control can be divided into internal and external controls. Internal control factors relate to personal behaviors such as personal skills, capabilities, or emotions, while external control factors include information, opportunities, and dependence on others from the outside world (Chan & Bishop, 2013). Thus, perceived behavioral control is likely to be affected by both internal (i.e. personal norms) and external (i.e. social norms) attributions.

Previous studies related to reduce car usage (Abrahamse et al., 2009), adoption of organic fertilizer (Vu et al. 2020), energy saving intention (Ru et al., 2018), sustainable food consumption (Han & Hansen, 2012), and binning behavior in national parks (Esfandiar et al., 2019) have shown that personal norms affect perceived behavioral control. A study by Wall et al. (2008) on commuter travel-mode choices indicate that personal norms and perceived behavioral control are invoked together and can have significant influence on car usage intention. Although personal norms may be present, but a low level of perceived behavioral control can still prevent that norm from being converted into pro-environmental behaviors. Thus, it is proposed that the following hypotheses are examined in relation to the pro-environmental behaviors of children using smartphone in Taiwan.

**Hypothesis 3 (H3).** *Personal norms influence the perceived behavioral control of excessive smartphone usage children.*

**Hypothesis 8 (H8).** *Personal norms influence the perceived behavioral control of moderate smartphone usage children.*

Prior studies have also revealed that social norms are related to perceived behavioral control (Bamberg & Möser, 2007). In the context of recycling and organic food purchase behaviors, Ferdinando et al. (2011) suggest that social norms have positive influence on perceived behavioral control. Another study by Leung and Rosenthal (2019) also found that there is a link between social norms and perceived behavioral control toward recycling intention and behaviors. When fellow colleagues are supportive of a particular behavior, individuals tend to perceive a stronger norm and have more behavioral control that contribute to positive recycling behaviors. Other areas of studies that suggested a relationship between social norms and perceived behavioral controls include: waste separation (Zhang et al., 2015), adolescents' environmental intention (Lee, 2011), green poultry by farmers (Gholamrezai et al., 2021), tourists' responsible environmental behaviors (Wang et al., 2018). As such, the following hypotheses are proposed to explore the pro-environmental behaviors of children using smartphone in Taiwan.

**Hypothesis 4 (H4).** *Social norms influence the perceived behavioral control of excessive smartphone usage children.*

**Hypothesis 9 (H9).** *Social norms influence the perceived behavioral control of moderate smartphone usage children.*

#### ***Perceived behavioral control and pro-environmental behavior***

According to Ajzen (1991), perceived behavioral control is a crucial factor in the Theory of Planned Behaviors that affects behaviors. Past studies in the fields of conservation behavior intention (Kaiser et al., 2005), household-waste prevention behaviors (Bortoleto et al., 2012), air pollution prevention behaviors (Liu et al., 2018), recycling behaviors (Leung & Rosenthal, 2019), and eco-friendly behaviors of travelers (Han, 2015) have shown that perceived behavioral control plays a role in influencing pro-environmental behaviors. Given that perceived behavioral control may be influenced by both personal and social norms, it is posit that perceived behavioral control can possibly be a moderator between personal norms, social norms, and pro-environmental behaviors. Thus, the following hypotheses are proposed for the pro-environmental behaviors of children using smartphone in Taiwan.

**Hypothesis 5 (H5).** *Perceived behavioral control influences the pro-environmental behavior of excessive smartphone usage children.*

**Hypothesis 10 (H10).** *Perceived behavioral control influences the pro-environmental behavior of moderate smartphone usage children.*

This study aims to investigate the pro-environmental behavior of children in Taiwan, whereby the ownership of smartphones in children aged between 10 to 12 has grown significantly from 38.7% in 2013 to 82.7% in 2019 (The Child Welfare League Foundation, 2019b). This alarming trend has elicited considerable related discussions (e.g. counter measurements for smartphone usage, responsibilities of the government and parents, social impact, cyber bullying), and is an increasingly concerning social phenomenon in Taiwan that requires further understanding of the situation (The Child Welfare League Foundation, 2019a). This research seeks to examine how

internal (i.e. perceived behavioral control, personal norms) and external (i.e. social norms) attributions are related to children's pro-environmental behavior. Thus, this study proposed the following research framework (Figure 1) to be investigated.

**Inserted Fig 1 here**

## **Materials & Methods**

### **Research area**

This study was carried out in Hsinchu City, Taiwan, one of the major technological and industrial cities in Asia as described in Fang et al. (2017). Specifically, the research was undertaken at the elementary schools around the Hsinchu Science Park, which was founded in 1980 with a development area of 653 hectares at the Hsinchu Park that resembles the Silicon Valley in the United States (Hsinchu Science Park, 2016). In 2017, there were 520 companies in Hsinchu Science Park with a total of 150,000 employees that generated an overall revenue exceeding NT\$1 trillion (Hsinchu Science Park, 2016). There were several elementary schools situated in the Hsinchu Science Park area that cater to the needs of many families working there.

### **Participants and procedure**

A probability cluster sampling method was adopted in this study with the selection of eight public elementary schools around the Hsinchu Science and Industrial Park located at Hsinchu City, Taiwan as described in Fang et al. (2017). A total of 16 classes (one each from grades five and six, age between 11 to 12) were randomly selected from eight elementary schools. Prior to conducting this research study, written information (e.g. purpose and objectives of the study, no financial incentives or payments involve) about the survey and consent forms were sent to children, parents, school principals and class teachers to brief them about the research and obtain their agreement to participate in the study as outlined in Fang et al. (2017). At the same time, their rights to withdraw from the study at any time were also conveyed to them. Participants were again informed verbally about the purpose of the study and procedures to follow, as well as given the opportunity to have their queries answered prior to completing the survey. Participants had approximately 15 minutes in class to complete the questionnaire survey and the class teacher would collate them when completed as described in Fang et al (2017). All participants, parents, class teachers and school principals provided written informed consent. The National Taiwan Normal University Research Ethics Committee had approved (201707HS001) this study and endorsed informed consent acquired from the respective class teachers and school principals as adequate. In addition, parents could opt their child out of the study at any time prior to the questionnaire commencing. A total of 260 questionnaires were distributed and were all returned. However, 35 were considered invalid due to their incomplete responses. Therefore, statistical analysis was performed using the remaining 225 questionnaires.

### **Measures**

This study was supported by the literature reviewed on the impact of cognitive and psychological factors on pro-environmental behavior (De Leeuw & Valois, 2014; De Leeuw et al., 2015; Esfandiar et al., 2019). Data were collected as previously described in Fang et al. (2017). As described in Fang et al. (2017), this study specifically sought to measure three key dimensions:

(1) perceived behavioral control, (2) personal norms, and (3) social norms that were considered influential to pro-environmental behavior (Culiberg & Elgaaid-Gambier, 2016; Esfandiar et al., 2019; Farrow et al., 2017). This research adopted the self-administered questionnaire survey method that included two key sections related to background and psychological variables (please see Appendix A1).

### ***Background variables***

In the background variables, personal data were gathered about participants' gender, grade level, and smartphone usage. Gender and grade level were measured through nominal variables (i.e. Gender – Male or Female; Grade level – Grade 5 or Grade 6), whereas smartphone usage was measured by the question “How many hours per day do you usually spend on smartphone during a typical day?” with five possible multiple-choice responses (i.e. none, less than 1 hour, between 1 to 2 hours, between 2 to 3 hours, between 3 to 4 hours, between 4 to 5 hours, more than 5 hours). While there is no one single agreed definition for excessive smartphone usage, but it can be broadly defined as the extended use of smartphone by individuals that interferes their daily lives (Hair Jr et al., 2016). Studies have shown that there were about 50% of children used smartphones for more than 2 hours per day (Haug et al., 2015), and approximately 70% of children's daily screen time exceeded the American Academy of Pediatrics recommendations (i.e. more than two hours per day) (Hair Jr et al., 2014; Henseler, 2017). Thus, for the purpose of this study, excessive smartphone usage is considered to be more than two hours per day. In this research study, two groups of children (i.e. excessive smartphone usage group - more than two hours per day of smartphone usage, and moderate smartphone usage group - less than 2 hours of smartphone usage per day) were purposefully selected for comparison.

### ***Psychological variables***

The psychological variables in the questionnaire survey were mainly compiled and adapted from previously conducted pro-environmental behavior research studies, specifically related to perceived behavioral control, social norms and personal norms dimensions (Abrahamse et al., 2009; Henseler, 2017; Thøgersen, 2006). As for the questionnaire items for pro-environmental behavior, they were predominantly derived from the classification by Erdogan and Ok (2011). Three experts and 50 children in grades five and six had pre-tested the questionnaire survey and some changes (e.g. simplified wordings) had been made accordingly to ensure an easier understanding of the context. Nonetheless, the original meaning of the items adapted from the previous studies were retained. A five-point Likert scale (i.e., 1 = “Strongly disagree” to 5 = “Strongly agree”) was applied for the measurement of the personal norms, social norms, perceived behavioral control, and pro-environmental behaviors in this study as described in Fang et al. (2017). The Cronbach's  $\alpha$  values of the respective dimensions were perceived behavioral control (0.686), personal norm (0.766), social norm (0.886), and pro-environmental behavior (0.846), which demonstrated internal reliability since their values were greater than the 0.6 requirement. The Kaiser–Meyer–Olkin and Spherical Bartlett tests as described in Fang et al. (2018) had indicated a value of 0.885 and 2496.758 ( $p < 0.001$ ) respectively. Factor analyses were subsequently conducted in PLS and the factor loading of each question in the key



dimensions had exceeded the value of 0.4 (Pett et al., 2003). Given the outcome of these test values, the scales used for the psychological variables could be regarded as reliable.

# **Statistical analysis**

The statistical analysis in this study was carried out as previously described in Fang et al. (2017) and Fang et al. (2018), using the Statistical Package for Social Sciences (version 22) software program. Specifically, frequency analysis was used to identify the total number of occurrences, the mean and standard deviation (SD) scores for the demographic questions and items in the key dimensions of perceived behavioral control, personal norms, social norms, and pro-environmental behavior. In addition, Pearson's correlation coefficient was used to evaluate the intensity and direction of the relationship between the key dimensions. Whereas the multiple regression analysis was used to determine the influence of perceived behavioral control, personal norms, social norms on pro-environmental behavior. The SmartPLS 2.0 statistical software was utilized in this study to perform the path analysis, which were then used to assess the magnitude and significance of the causal relationships between perceived behavioral control, personal norms, social norms, and pro-environmental behavior.

# **Results**

## **Descriptive statistics**

Overall results showed that both males (48.9%,  $n=110$ ) and females (51.1%,  $n=115$ ) were relatively well represented in this study. Among them, 47.6% ( $n=107$ ) were in grade five and the remaining 52.4% ( $n=118$ ) were in grade six. Of the two control groups investigated, the excessive smartphone usage group accounted for 42.7% ( $n=96$ ), whereas the moderate smartphone usage group was 57.3% ( $n=129$ ). Findings revealed significant differences between males and females in their perceived behavioral control ( $df = 223$ , two-tailed,  $t = 2.126 > 1.96$ ,  $p = 0.035$ ). Similarly, significant differences were also identified between grade five and grade six children in terms of their personal norms ( $df = 223$ , two-tailed,  $t = 2.095 > 1.96$ ,  $p = 0.037$ ) and perceived behavioral control ( $df = 223$ , two-tailed,  $t = 2.498 > 1.96$ ,  $p = 0.013$ ). Furthermore, significant differences between excessive smartphone usage group children and moderate smartphone usage group children were also evident in personal norms ( $df = 223$ , two-tailed,  $t = 4.693 > 1.96$ ,  $p < 0.001$ ), social norms ( $df = 223$ , two-tailed,  $t = 3.205 > 1.96$ ,  $p = 0.002$ ), perceived behavioral control ( $df = 223$ , two-tailed,  $t = 3.465 > 1.96$ ,  $p = 0.001$ ), and pro-environmental behavior ( $df = 223$ , two-tailed,  $t = 3.520 > 1.96$ ,  $p = 0.001$ ). Table 1 presents a brief summary of the demographic findings and their association with personal norms, social norms, perceived behavioral control, and pro-environmental behavior.

## **Inserted Table 1 here**

As shown in Table 2, the mean score for the overall perceived behavioral control was 3.62. Among the four perceived behavioral control related items, "I can save water resources" had the highest mean score (3.92), and this was followed by "I can observe environmental cleanliness" (3.80), "I take the initiative to go outdoors" (3.38), and "I have involvement in and disseminate information beneficial to the environment" (3.37). The results indicated an internal consistency

reliability measurement with the Cronbach's  $\alpha$  value of 0.686 for perceived behavioral control related items.

# **Inserted Table 2 here**

Findings for the overall personal norms revealed a mean score of 3.68. There were three personal norms related items, namely "For self-discipline, I carry my own water cup when I go out" (3.79), "For self-discipline, I carry my own cutlery when I go out" (3.70), and "I must not arbitrarily abandon pets or plant garden plants in the wild" (3.45). Results of the personal norms related items are displayed in Table 3 below. There was a consistent reliable measurement for the personal norms related items with the Cronbach's  $\alpha$  value of 0.766.

# **Inserted Table 3 here**

Results (see Table 4) indicated that the mean score for the overall social norms was 3.61. There were six social norms related items whereby "People I know do not litter arbitrarily", and "People I know go outdoors instead of staying indoors with air conditioning" had the highest (3.78) and lowest (3.22) mean score respectively. Other items also include: "People I know are aware of how to save water" (3.77), "People I know expect me to go outdoors and use less air conditioning" (3.68), "People I know want me to carry a water cup and cutlery when I go out" (3.63), and "People I know carry their own cutlery when they go out" (3.59). The Cronbach's  $\alpha$  value of 0.886 suggested internal consistency for the social norms related items.

# **Inserted Table 4 here**

In terms of the overall pro-environmental behavior, findings revealed a mean score of 3.32. There were five items related to pro-environmental behavior, and of which "I go outdoors in my free time, rather than watching TV and sitting in front of the computer" received the highest mean score (3.62). This was followed by "I participate in conducting surveys on animal and plant-related activities in the vicinity of the community" (3.52), "I persuade others to sort waste" (3.34), "I visit the park and volunteer" (3.14), and "I participate in environmental activities conducted outdoors" (2.97). Results of the pro-environmental behavior related items are outlined in Table 5 below. The internal consistency reliability for the pro-environmental behaviors related items was measured, with the Cronbach's  $\alpha$  value of 0.846.

# **Inserted Table 5 here**

## **Correlation analysis**

As shown in Table 6, the correlation analysis results indicated that personal norms and perceived behavioral control were highly correlated with a value of 0.723 ( $p < 0.01$ ). The correlation coefficient of the remaining relationships indicated a moderate correlation; social norms and perceived behavioral control ( $r = 0.520$ ,  $p < 0.01$ ); perceived behavioral control and pro-environmental behavior ( $r = 0.598$ ,  $p < 0.01$ ); personal norms and pro-environmental behavior ( $r = 0.536$ ,  $p < 0.01$ ); social norms and pro-environmental behavior ( $r = 0.522$ ,  $p < 0.01$ ). Hence, personal norms, social norms, perceived behavioral control, and pro-environmental behavior were considered to be correlated.

# **Inserted Table 6 here**

## **Regression and path analysis**

Results of the partial least squares regression analysis indicated different paths influencing pro-environmental behavior for both excessive smartphone usage, and moderate smartphone usage children. In the excessive smartphone usage group (as shown in Table 7), the average variance extracted (AVE) values for personal norms (0.5297), social norms (0.5363), perceived behavioral control (0.5219), and pro-environmental behaviors (0.5782) were above 0.50. The composite reliability (CR) values for personal norms (0.7660), social norms (0.8736), perceived behavioral control (0.8130), and pro-environmental behaviors (0.8711) were at least 0.70. Therefore, the model statistically supported the convergent validity and reliability for the measurement model between the latent variables and their respective dimensions (Hair Jr et al., 2016; Hair Jr et al., 2014; Henseler, 2017). The Cronbach's  $\alpha$  values for social norms (0.8280), and pro-environmental behaviors (0.8173) were above 0.7, and thus achieved a high level of internal consistency. While the Cronbach's  $\alpha$  values for personal norms (0.5604), and perceived behavioral control (0.6976) were below the value of 0.7, but they were higher than the acceptable value of 0.5, which indicated that the survey items had demonstrated an acceptable level of internal consistency. The explanatory power ( $R^2$ ) of the affected dimensions were perceived behavioral control (0.2865), and pro-environmental behavior (0.2964).

#### Inserted Table 7 here

Figure 2 displayed the path analysis about the relationship between personal norms, social norms, perceived behavioral control, and pro-environmental behavior of excessive smartphone usage children. The bootstrapping method was used to obtain the  $t$  value of the path in order to examine the significant level. According to the path analysis for excessive smartphone usage children, personal norms ( $\beta = -0.044$ ,  $t = 0.395$ ,  $p > 0.05$ ) had no direct influence on pro-environmental behavior, whereas social norms ( $\beta = 0.428$ ,  $t = 4.096^{***}$ ,  $p < 0.001$ ) had a direct predictive impact. Therefore, H1 was not supported as there was no evidence of a direct influence of personal norms on pro-environmental behavior for excessive smartphone usage children. However, H2 was supported since social norms had shown a direct positive influence on pro-environmental behavior for excessive smartphone usage children. Although personal norms ( $\beta = 0.304$ ,  $t = 2.721^{**}$ ,  $p < 0.01$ ), and social norms ( $\beta = 0.333$ ,  $t = 2.779^{**}$ ,  $p < 0.01$ ) had a significant impact on perceived behavioral control, but there was no evidence suggesting a relationship existed between perceived behavioral control ( $\beta = 0.220$ ,  $t = 1.823$ ,  $p > 0.05$ ) and pro-environmental behavior. Hence, H3 and H4 were supported since both personal norms and social norms had a positive influence on perceived behavioral control for excessive smartphone usage children. Conversely, H5 was not supported because perceived behavioral control had no direct effect on pro-environmental behavior for excessive smartphone usage children.

#### Inserted Fig 2 here

For the moderate smartphone usage children group (as shown in Table 8), the average variance extracted (AVE) values for personal norms (0.6549), social norms (0.6270), perceived behavioral control (0.6240), and pro-environmental behaviors (0.6441) had exceeded 0.50. The composite reliability (CR) values for personal norms (0.8496), social norms (0.9093), perceived behavioral control (0.8688), and pro-environmental behaviors (0.9004) were above 0.70. Thus,

the model statistically supported the convergent validity and reliability for the measurement model between the latent variables and their respective dimensions (Hair Jr et al., 2016; Hair Jr et al., 2014; Henseler, 2017). The Cronbach's  $\alpha$  values for personal norms (0.7309), social norms (0.8794), perceived behavioral control (0.7989), and pro-environmental behaviors (0.8618) were greater than 0.7, and therefore indicated a high level of internal consistency. The explanatory power ( $R^2$ ) on the affected dimensions of perceived behavioral control, and pro-environmental behavior were recorded as 0.5697 and 0.5684 respectively.

#### Inserted Table 8 here

The path analysis (as shown in Figure 3) displayed the relationship between personal norms, social norms, perceived behavioral control, and pro-environmental behavior of moderate smartphone usage children. In order to determine the level of significance, the bootstrapping method was used to obtain the  $t$  value of the path. Analysis results revealed that personal norms and social norms did not have a direct path relationship to pro-environmental behavior, but instead displayed an influence on perceived behavioral control. Therefore, H6 and H7 were not supported since there was no evidence of personal norms and social norms having direct influence on pro-environmental behavior for moderate smartphone usage children. Accordingly, personal norms had a greater impact on perceived behavioral control ( $\beta = 0.664$ ,  $t = 10.357^{***}$ ,  $p < 0.001$ ) than social norms ( $\beta = 0.153$ ,  $t = 2.160^*$ ,  $p < 0.05$ ), thus H8 and H9 were supported which confirmed the influence of personal norms and social norms on perceived behavioral control for moderate smartphone usage children. Although there was no direct path established between personal norms and pro-environmental behavior, and social norms and pro-environmental behavior, but such a relationship could be developed through the mediating effect of perceived behavioral control ( $\beta = 0.497$ ,  $t = 4.471^{***}$ ,  $p < 0.001$ ). The  $P$ -values of the paths from personal norms to pro-environmental behavior, and social norms to pro-environmental behavior were greater than the significance levels ( $\alpha = 0.05$ ). Therefore, H10 was supported, whereby perceived behavioral control had a positive influence on pro-environmental behavior for moderate smartphone usage children.

#### Inserted Fig 3 here

## Discussion

This study adopted the Social Attribution Theory to explore the impact of personal norms, social norms, and perceived behavioral control on pro-environmental behaviors by two groups of children in Taiwan based on their daily smartphone usage (i.e. excessive versus moderate). The extant literature suggested that there were inadequate studies conducted to understand the relationship between smartphone usage and environmental behaviors, which this study sought to fill the gap by investigating personal norms, social norms, and perceived behavioral control to determine their specific path and level of influence on pro-environmental behaviors. The overall results indicated that moderate smartphone usage children had shown a greater level of pro-environmental behaviors than those children who were excessive smartphone users, and this finding was supported by previous studies (Kesebir & Kesebir, 2017; Richardson et al., 2018).

The results also revealed support and accepted six (i.e. H2, H3, H4, H8, H9 and H10) of the 10 hypotheses, indicating significant direct positive relationship.

#### **Excessive smartphone usage children group**

Results suggested that the relationship between personal norms and pro-environmental behaviors for excessive smartphone usage children was considered weak, and as such H1 was rejected. This outcome indicated that personal beliefs of the excessive smartphone usage children had minimal influence on their pro-environmental behaviors. The absence of this relationship could be explained through a possible lack of one's desire to conform to pro-environmental behaviors and/or a lack of environmental self-awareness and self-discipline that could contribute to exhibiting pro-environmental behaviors.

Findings revealed the support for H2 since social norm was a major predictive variable of pro-environmental behaviors for excessive smartphone usage children. This implied that excessive smartphone usage children were more likely to display and engage in pro-environmental behavior when they felt under pressure to conform to the expectation and requirement of normative social influence. This could be explained by the cultural context whereby Confucianism, which is an East Asian ethical and philosophical system that emphasizes on social values, has strong culture roots in countries such as China, Korea, Japan, and Singapore (Chang & Chu, 2007; Westwood & Chan, 1995). This strong emphasis on social values formed the basis for a sense of belonging to the group, which could explain the results emphasizing a greater influence of social norms for excessive smartphone usage children on their pro-environmental behavior. Hence, pro-environmental behaviors were only predicted through social norms, whereby excessive smartphone usage children followed the rules that regulate their life from explicit standards for proper behaviors.

Analysis results also indicated that while both personal norms and social norms had a significant impact on perceived behavioral control (i.e. H3 and H4) on the excessive smartphone usage children, but a relationship between perceived behavioral control and pro-environmental behaviors was not established (i.e. H5). The rejection of this hypothesis (H5) could be due to a lack of individual's beliefs about their personal capabilities to overcome challenges that impeded their exhibition of pro-environmental behaviors. Therefore, pro-environmental behaviors were only predicted through social norms, whereby excessive smartphone usage children followed the rules that regulate their life from explicit standards for proper behaviors.

#### **Moderate smartphone usage children group**

For the moderate smartphone usage children group, findings rejected H6 and H7 since there was no evidence supporting the direct influence of personal norms on pro-environmental behaviors, and social norms on pro-environmental behaviors. This suggested that the pro-environmental behaviors of the moderate smartphone usage children would neither directly affected solely by their perceived moral obligations toward environment, nor when pressured to conform because of external social influences.

On the other hand, there was evidence in the moderate smartphone usage children group that indicated a direct influence from personal norms to perceived behavioral control, and social norms to perceived behavioral control, hence H8 and H9 were supported. Although personal norms would have provided moderate smartphone usage children the perceived moral obligations to undertake pro-environmental behaviors, but it did not appear to have a direct impact, instead an indirect influence on pro-environmental behaviors was only achieved through perceived behavioral control. An explanation to this could be that the perceived moral obligations to the environment itself was not strong enough for moderate smartphone usage children to undertake pro-environmental behaviors, but through self-resilience from perceived behavioral control, pro-environmental behaviors were attained (Ali et al., 2010; Schwarzer & Warner, 2013). Studies (e.g. Song & Li, 2019; Tchetchik et al., 2021) showed that individuals with self-resilience attitudes were more likely to demonstrate and adapt positive behavioral change to their surroundings, perception of green living environments and more responsible toward environmental issues. Therefore, personal norms could only affect pro-environmental behaviors through the mediating variable of perceived behavioral control (Abrahamse et al., 2009; Esfandiar et al., 2019). Findings also suggested that perceived behavioral control was a major predictive variable affecting pro-environmental behaviors (i.e. H10) for moderate smartphone usage children. This result aligned with other studies (e.g. De Leeuw et al., 2015) that found perceived behavioral control having a significant role to play in determining pro-environmental behaviors.

#### **Differences between two groups**

There were two key differences in the findings between excessive and moderate smartphone usage children investigated in this study. Firstly, results indicated that social norms were considered a key influencing factor for excessive smartphone usage children's pro-environmental behavior. Social norm had a very strong direct positive association with behavioral intention for excessive smartphone users (Lee et al., 2018), and behavioral intention was the most direct predictor of behavior (Glanz et al., 2015). Thus, social requirements and social expectation were more likely to predict pro-environmental behaviors of excessive smartphone usage children than moderate smartphone usage children. This suggested that excessive smartphone usage children might rely on the role of socializing agents in the development of self-regulation, such as parents (i.e., low levels of parental restrictive mediation), teachers, and peers (Chang et al., 2019), and therefore were unable to develop their own thoughts, feelings, and actions toward the exhibition of pro-environmental behavior (Zimmerman, 2000). As such, their norms could not be internalized due to a lack of self-regulation, resulting in their "following the instructions of the teachers and other adults or acting based on observed actions of the peers" behavior. Therefore, their demonstrated pro-environmental behavior was likely to be coercive and conditional under physical and emotional duress that were not necessarily the intended actual behavior of their own. This supported previous studies (Gökçearslan et al., 2016; Jeong et al., 2016) conducted about predictors of self-regulation on smartphone usage.

Secondly, the research results revealed that personal norms of moderate smartphone usage children had a greater predictive power on their perceived behavioral control, which subsequently affected pro-environmental behaviors. This indicated that moderate smartphone usage children had internalized their personal norms, and with the perceived ease of their capabilities, to perform pro-environmental behaviors. Hence, the personal norms of the moderate smartphone usage children could have an indirect positive impact on their pro-environmental behaviors via perceived behavioral control. The findings align with previous studies (e.g. Turaga et al., 2010; Thøgersen, 2006; Abrahamse et al., 2009) conducted on the effects of personal norms on environmental behaviors.

### **Implications, limitations and future research**

There are two key implications from the findings in this study. Firstly, pro-environmental behavior of excessive smartphone usage children was predominantly affected by social norms only. Therefore, it is recommended that environmental education programs (formal and informal) at schools need to be targeting independent of knowledge so that children can better understand the relationship between their behavior and the environment. This helps toward attaining a more sustainable pro-environmental behavior of becoming a socially responsible citizen and not just conforming because of the social norm pressure. Next, the increasing concern of excessive smartphone usage by children has also prompted the need to explore different ways to minimize such a harmful behavior. Through the promotion of more outdoor activities and utilizing outdoor venues such as parks and playgrounds, children are then provided with more choices other than engaging with their smartphones (e.g. gaming, internet surfing), therefore reducing the potential of smartphone overuse.

There are several limitations in this research study. First, the primary schools were selected in the proximity of the Hsinchu Science and Industrial Park location and thus the findings are not applicable to other geographical areas. To generalize the findings, further research needs to be conducted with a larger sample and tested accordingly. Secondly, research can also be investigated in other country contexts in the future to provide cross-country comparisons. Lastly, follow-up studies can be conducted to gain further in-depth understanding about the relationship of smartphone usage, and other psychological variables (such as attitudes, beliefs) toward environmental knowledge and behaviors.

### **Conclusions**

This study has used the Attribution Theory as the basis to examine the causes of children's pro-environmental behavior in Taiwan. Research results revealed that social norms were the key factor affecting the pro-environmental behavior of excessive smartphone usage children. Conversely, personal norms, through the indirect path of perceived behavioral control, had the greatest level of influence on moderate smartphone usage children's pro-environmental behavior. The findings clearly distinguished the pro-environmental behavior path modes between the excessive smartphone usage children and moderate smartphone usage children. Excessive smartphone usage children would only exhibit pro-environmental behavior through social norms,

whereas moderate smartphone usage children displayed higher personal norms and perceived behavioral control toward more environmentally friendly behaviors.

**Inserted Appendix A1 here**

# Acknowledgements

This research was funded by the Ministry of Science and Technology (grant number MOST 105-2511-S-003-021-MY3); and subsidized by the National Taiwan Normal University (NTNU), Taiwan, ROC. We would like to thank the principals and teachers in the participating schools, as well as the children and their parents who have contributed to the successful completion of the survey. We are also very grateful to the anonymous reviewers for their constructive feedback that have contributed to the improvement of the manuscript.

# References

- Abrahamse W, Steg L, Gifford R, and Vlek C. 2009. Factors influencing car use for commuting and the intention to reduce it: a question of self-interest or morality? *Transportation Research Part F: Traffic Psychology and Behaviour* 12:317-324.
- Ahn J-M, Koo D-M, and Chang H-S. 2012. Different impacts of normative influences on pro-environmental purchasing behavior explained by differences in individual characteristics. *Journal of Global Scholars of Marketing Science* 22:163-182.
- Ajzen I, and Driver BL. 1991. Prediction of leisure participation from behavioral, normative, and control beliefs: An application of the theory of planned behavior. *Leisure Sciences* 13:185-204. 10.1080/01490409109513137
- Ajzen I. 1985. From intentions to actions: a theory of planned behavior. In: Kuhl J, and Beckmann J, eds. *Action Control: From Cognition to Behavior*. Berlin, Heidelberg: Springer Berlin Heidelberg, 11-39.
- Ali MM, Dwyer DS, Vanner EA, and Lopez A. 2010. Adolescent propensity to engage in health risky behaviors: The role of individual resilience. *International Journal of Environmental Research and Public Health* 7:2161-2176.
- Aljomaa SS, Al.Qudah MF, Albursan IS, Bakhiet SF, and Abduljabbar AS. 2016. Smartphone addiction among university students in the light of some variables. *Computers in Human Behavior* 61:155-164. <https://doi.org/10.1016/j.chb.2016.03.041>
- Bamberg S, and Möser G. 2007. Twenty years after Hines, Hungerford, and Tomera: A new meta-analysis of psycho-social determinants of pro-environmental behaviour. *Journal of Environmental Psychology* 27:14-25. <https://doi.org/10.1016/j.jenvp.2006.12.002>
- Bandura A. 2006. Toward a psychology of human agency. *Perspectives on Psychological Science* 1:164-180. 10.1111/j.1745-6916.2006.00011.x
- Bertoldo R, and Castro P. 2016. The outer influence inside us: Exploring the relation between social and personal norms. *Resources, Conservation and Recycling* 112:45-53. <https://doi.org/10.1016/j.resconrec.2016.03.020>
- Bortoleto AP, Kurisu KH, and Hanaki K. 2012. Model development for household waste prevention behaviour. *Waste Management* 32:2195-2207. <https://doi.org/10.1016/j.wasman.2012.05.037>
- Chan L, and Bishop B. 2013. A moral basis for recycling: Extending the theory of planned behaviour. *Journal of Environmental Psychology* 36:96-102.
- Chang F-C, Chiu C-H, Chen P-H, Chiang J-T, Miao N-F, Chuang H-Y and Liu S. 2019. Children's use of mobile devices, smartphone addiction and parental mediation in



- Taiwan. *Computers in Human Behavior* 93:25-32.  
<https://doi.org/10.1016/j.chb.2018.11.048>
- Chang YT, and Chu YH. 2007. Traditionalism, political learning and conceptions of democracy in East Asia. A Comparative Survey of Democracy, Governance, and Development, Working Paper Series, 39.
- Chiang JT, Chang FC, Lee KW, Hsu SY. 2019. Transitions in smartphone addiction proneness among children: The effect of gender and use patterns. *PloS One* 14, 5, e0217235. doi: 10.1371/journal.pone.0217235
- Chiu S-I. 2014. The relationship between life stress and smartphone addiction on Taiwanese university student: A mediation model of learning self-efficacy and social self-efficacy. *Computers in Human Behavior* 34:49-57. <https://doi.org/10.1016/j.chb.2014.01.024>
- Choi H-S, Lee H-K, and Ha J-C. 2012. The influence of smartphone addiction on mental health, campus life and personal relations-Focusing on K university students. *Journal of the Korean Data and Information Science Society* 23:1005-1015.
- Culiberg B, and Elgaaid-Gambier L. 2016. Going green to fit in—understanding the impact of social norms on pro-environmental behaviour, a cross-cultural approach. *International Journal of Consumer Studies* 40:179-185.
- De Leeuw A, and Valois P. 2014. Understanding primary-school students' beliefs regarding the adoption of pro-environmental behaviors. *International Journal of Education, Economics, and Management Engeneering* 8:1391-1395.
- De Leeuw A, Valois P, Ajzen I, and Schmidt P. 2015. Using the theory of planned behavior to identify key beliefs underlying pro-environmental behavior in high-school students: Implications for educational interventions. *Journal of Environmental Psychology* 42:128-138.
- Dennison L, Morrison L, Conway G, and Yardley L. 2013. Opportunities and challenges for smartphone applications in supporting health behavior change: qualitative study. *Journal of Medical Internet Research* 15:e86.
- Duron-Ramos MF, Collado S, García-Vázquez FI, and Bello-Echeverria M. 2020. The role of urban/rural environments on Mexican children's connection to nature and pro-environmental behavior. *Frontiers in Psychology* 11:514.
- Erdogan M, and Ok A. 2011. An Assessment of Turkish Young Pupils' Environmental Literacy: A nationwide survey. *International Journal of Science Education* 33:2375-2406. 10.1080/09500693.2010.550653
- Esfandiar K, Pearce J, and Dowling R. 2019. Personal norms and pro-environmental binning behaviour of visitors in national parks: the development of a conceptual framework. *Tourism Recreation Research* 44:163-177.
- Fang, W-T, Ng E, and Chang M-C. 2017. Physical outdoor activity versus indoor activity: Their Influence on environmental behaviors. *International Journal of Environmental Research and Public Health* 14:797.
- Fang, W-T, Ng E, and Zhan Y-S. 2018. Determinants of pro-environmental behavior among young and older farmers in Taiwan. *Sustainability* 10:2186.
- Farrow K, Grolleau G, and Ibanez L. 2017. Social norms and pro-environmental behavior: A review of the evidence. *Ecological Economics* 140:1-13.
- Ferdinando F, Giuseppe C, Paola P, and Mirilia B. 2011. Distinguishing the sources of normative influence on proenvironmental behaviors: The role of local norms in household waste recycling. *Group Processes & Intergroup Relations* 14:623-635. 10.1177/1368430211408149
- Fletcher R. 2017. Gaming conservation: Nature 2.0 confronts nature-deficit disorder. *Geoforum* 79:153-162. <https://doi.org/10.1016/j.geoforum.2016.02.009>

- Foundation TCWL. 2019a. Children's obsession over social media: Four hidden crises.  
Available at  
[https://www.children.org.tw/news/advocacy\\_detail/2228?fbclid=IwAR1RCOcWXP8ky8MqGnwvT8WpGZw4ofeWt-LDre1Tj8T5vY4GOBWPS1hf-M](https://www.children.org.tw/news/advocacy_detail/2228?fbclid=IwAR1RCOcWXP8ky8MqGnwvT8WpGZw4ofeWt-LDre1Tj8T5vY4GOBWPS1hf-M) (accessed 20 Oct 2020).
- Foundation TCWL. 2019b. Research report on children's usage of social media software – 2019. Available at <https://www.children.org.tw/research/detail/67/1525> (accessed 20 oct 2020).
- Gao Y, Li A, Zhu T, Liu X, and Liu X. 2016. How smartphone usage correlates with social anxiety and loneliness. *PeerJ* 4:e2197. 10.7717/peerj.2197
- Gholamrezai S, Aliabadi V, and Ataei P. 2021. Understanding the pro-environmental behavior among green poultry farmers: Application of behavioral theories. *Environment, Development and Sustainability* 1-19.
- Glanz K, Rimer BK, and Viswanath K. 2015. *Health Behavior: Theory, Research, and Practice*: John Wiley & Sons.
- Gökçearslan Ş, Mumcu FK, Haşlamam T, and Çevik YD. 2016. Modelling smartphone addiction: The role of smartphone usage, self-regulation, general self-efficacy and cyberloafing in university students. *Computers in Human Behavior* 63:639-649.
- Hair Jr JF, Hult GTM, Ringle C, and Sarstedt M. 2016. *A Primer on Partial Least Squares Structural Equation Modeling (PLS-SEM)*: Sage publications.
- Hair Jr JF, Sarstedt M, Hopkins L, and Kuppelwieser VG. 2014. Partial Least Squares Structural Equation Modeling (PLS-SEM). *European business review*.
- Han H. 2015. Travelers' pro-environmental behavior in a green lodging context: Converging value-belief-norm theory and the theory of planned behavior. *Tourism Management* 47:164-177. <https://doi.org/10.1016/j.tourman.2014.09.014>
- Han Y, and Hansen H. 2012. Determinants of Sustainable Food Consumption: A meta-analysis using a traditional and a structural equation modelling approach. *International Journal of Psychological Studies* 4:22.
- Haug S, Castro RP, Kwon M, Filler A, Kowatsch T, and Schaub MP. 2015. Smartphone use and smartphone addiction among young people in Switzerland. *Journal of Behavioral Addictions* 4:299-307.
- Heider F. 2013. *The Psychology of Interpersonal Relations*: Psychology Press.
- Henseler J. 2017. Partial least squares path modeling. *Advanced Methods for Modeling Markets*: Springer, 361-381.
- Hsinchu Science Park. 2016. *2016 Annual Report*. Hsinchu City, Taiwan.
- Jeong S-H, Kim H, Yum J-Y, and Hwang Y. 2016. What type of content are smartphone users addicted to?: SNS vs. games. *Computers in Human Behavior* 54:10-17.
- Kadir D, Mehmet A, and Abdullah A. 2015. Relationship of smartphone use severity with sleep quality, depression, and anxiety in university students. *Journal of Behavioral Addictions* 4:85-92. 10.1556/2006.4.2015.010
- Kaiser FG, Hübner G, and Bogner FX. 2005. Contrasting the Theory of Planned Behavior With the Value-Belief-Norm Model in explaining conservation behavior. *Journal of Applied Social Psychology* 35:2150-2170. <https://doi.org/10.1111/j.1559-1816.2005.tb02213.x>
- Kang S, and Jung J. 2014. Mobile communication for human needs: A comparison of smartphone use between the US and Korea. *Computers in Human Behavior* 35:376-387. <https://doi.org/10.1016/j.chb.2014.03.024>
- Kassin S, and Fein S. 2010. *Social Psychology*. Eight Edition. Wadsworth: Cengage Learning.
- Kesebir S, and Kesebir P. 2017. A growing disconnection from nature is evident in cultural products. *Perspectives on Psychological Science* 12:258-269. 10.1177/1745691616662473

- Kollmuss A, and Agyeman J. 2002. Mind the Gap: Why do people act environmentally and what are the barriers to pro-environmental behavior? *Environmental Education Research* 8:239-260. 10.1080/13504620220145401
- Lapinski MK, and Rimal RN. 2005. An explication of social norms. *Communication Theory* 15:127-147.
- Lee K. 2011. Understanding Hong Kong adolescents' environmental intention: the roles of media exposure, subjective norm, and perceived behavioral control. *Applied Environmental Education & Communication* 10:116-125.
- Lee S-J, Choi MJ, Rho MJ, Kim D-J, and Choi IY. 2018. Factors affecting user acceptance in overuse of smartphones in mobile health services: An empirical study testing a modified integrated model in South Korea. *Frontiers in Psychiatry* 9:658.
- Lee Y-K, Chang C-T, Lin Y, and Cheng Z-H. 2014. The dark side of smartphone usage: Psychological traits, compulsive behavior and technostress. *Computers in Human Behavior* 31:373-383. <https://doi.org/10.1016/j.chb.2013.10.047>
- Lemola S, Perkinson-Gloor N, Brand S, Dewald-Kaufmann JF, and Grob A. 2015. Adolescents' electronic media use at night, sleep disturbance, and depressive symptoms in the smartphone age. *Journal of Youth and Adolescence* 44:405-418.
- Leung YW, and Rosenthal S. 2019. Explicating perceived sustainability-related climate: a situational motivator of pro-environmental behavior. *Sustainability* 11:231.
- Liu S, Chiang Y-T, Tseng C-C, Ng E, Yeh G-L, and Fang W-T. 2018. The Theory of Planned Behavior to predict protective behavioral intentions against PM2.5 in parents of young children from urban and rural Beijing, China. *International Journal of Environmental Research and Public Health* 15. 10.3390/ijerph15102215
- Miles R, Zaheer H, and Mark DG. 2018. Problematic smartphone use, nature connectedness, and anxiety. *Journal of Behavioral Addictions* 7:109-116. 10.1556/2006.7.2018.10
- Onu D, Oats L, and Kirchler E. 2019. The dynamics of internalised and extrinsic motivation in the ethical decision-making of small business owners. *Applied Psychology* 68:177-201.
- Paluck EL, Ball L, Poynton C, and Sielofo S. 2010. *Social Norms Marketing Aimed at Gender Based Violence: A Literature Review and Critical Assessment*. New York: International Rescue Committee.
- Park N, Kim Y-C, Shon HY, and Shim H. 2013. Factors influencing smartphone use and dependency in South Korea. *Computers in Human Behavior* 29:1763-1770. <https://doi.org/10.1016/j.chb.2013.02.008>
- Pett MA, Lackey NR, and Sullivan JJ. 2003. *Making Sense of Factor Analysis: The Use of Factor Analysis for Instrument Development in Health Care Research*: Sage.
- Quinn C, and Burbach ME. 2008. Personal characteristics preceding pro-environmental behaviors that improve surface water quality. *Great Plains Research* 18: 103-114.
- Richardson M, Hussain Z, and Griffiths MD. 2018. Problematic smartphone use, nature connectedness, and anxiety. *Journal of Behavioral Addictions* 7:109-116.
- Ru X, Wang S, and Yan S. 2018. Exploring the effects of normative factors and perceived behavioral control on individual's energy-saving intention: An empirical study in eastern China. *Resources, Conservation and Recycling* 134:91-99.
- Samaha M, and Hawi NS. 2016. Relationships among smartphone addiction, stress, academic performance, and satisfaction with life. *Computers in Human Behavior* 57:321-325. <https://doi.org/10.1016/j.chb.2015.12.045>
- Schwartz SH. 1977. Normative influences on altruism. In: Leonard B, ed. *Advances in Experimental Social Psychology*: Academic Press, 221-279.
- Schwarzer R, and Warner LM. 2013. Perceived self-efficacy and its relationship to resilience. In *Resilience in children, adolescents, and adults* (pp. 139-150), Springer, New York, NY.

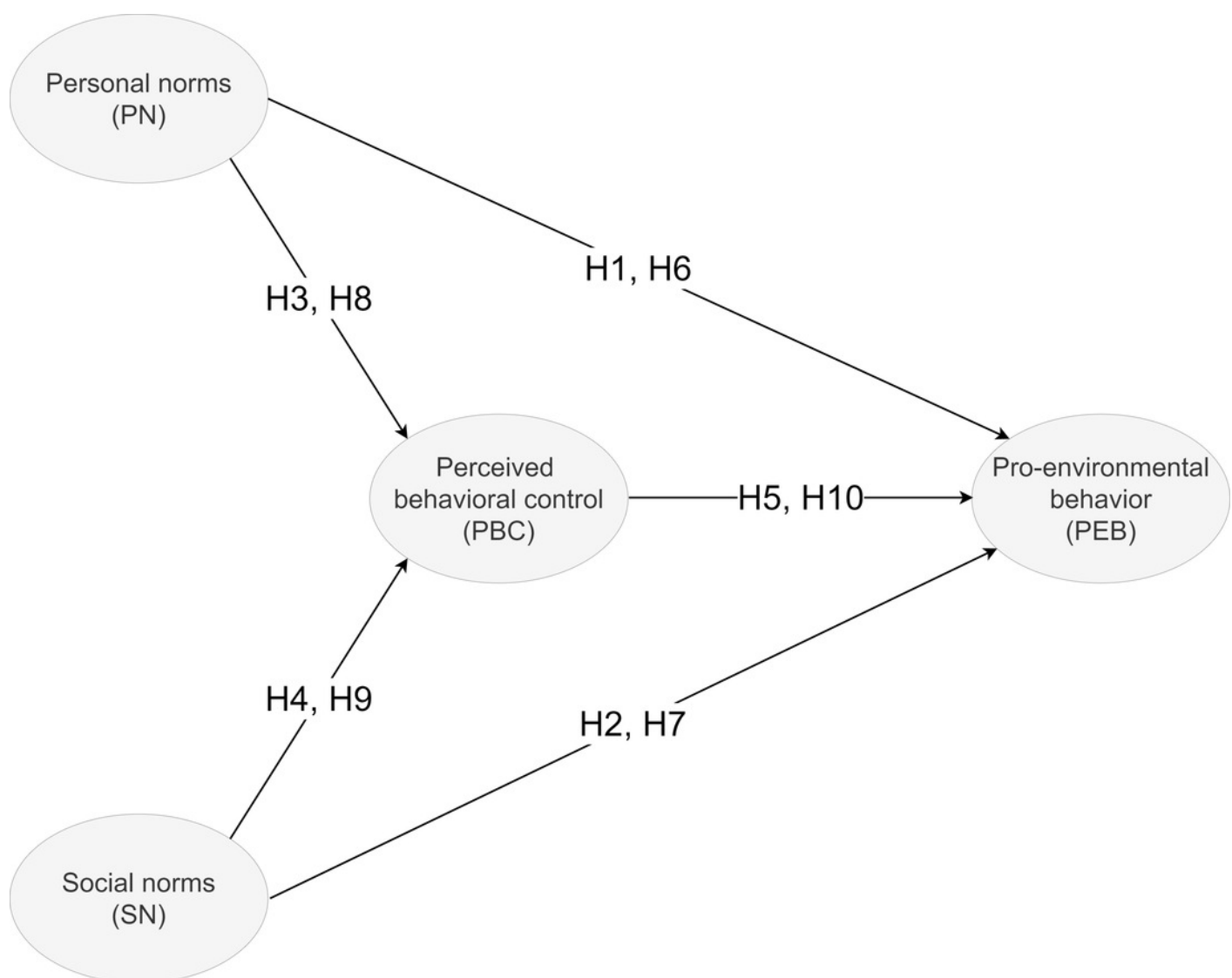
- Song J, and Li W. 2019. Linkage between the environment and individual resilience to urban flooding: a case study of Shenzhen, China. *International Journal of Environmental Research and Public Health* 16:2559.
- Statista. 2020. Number of Smartphone Users Worldwide from 2016 to 2021. Available at <https://www.statista.com/statistics/330695/number-of-smartphone-users-worldwide/> (accessed 20 Oct 2020).
- Stern PC, Dietz T, Abel TD, Guagnano GA, and Kalof L. 1999. A value-belief-norm theory of support for social movements: The case of environmentalism. *Human Ecology Review* 6:81-97.
- Susanto A, Chang Y, and Ha Y. 2016. Determinants of continuance intention to use the smartphone banking services: An extension to the expectation-confirmation model. *Industrial Management & Data Systems* 116:508-525. 10.1108/IMDS-05-2015-0195
- Tchetchik A, Kaplan S, and Blass V. 2021. Recycling and consumption reduction following the COVID-19 lockdown: The effect of threat and coping appraisal, past behavior and information. *Resources, Conservation and Recycling* 167:105370.
- Thøgersen J. 2006. Norms for environmentally responsible behaviour: An extended taxonomy. *Journal of Environmental Psychology* 26:247-261. <https://doi.org/10.1016/j.jenvp.2006.09.004>
- Tian M, Tao R, Zheng Y, Zhang H, Yang G, Li Q, and Liu X. 2018. Internet gaming disorder in adolescents is linked to delay discounting but not probability discounting. *Computers in Human Behavior* 80:59-66. <https://doi.org/10.1016/j.chb.2017.10.018>
- Turaga RMR, Howarth RB, and Borsuk ME 2010. Pro-environmental behavior. *Annals of the New York Academy of Sciences* 1185:211-224.
- Vu HT, Tran D, Goto D, and Kawata K. 2020. Does experience sharing affect farmers' pro-environmental behavior? A randomized controlled trial in Vietnam. *World Development* 136:105062.
- Wall R, Devine-Wright P, and Mill GA. 2008. Interactions between perceived behavioral control and personal-normative motives: Qualitative and quantitative evidence from a study of commuting-mode choice. *Journal of Mixed Methods Research* 2:63-86.
- Wang C, Zhang J, Yu P, and Hu H. 2018. The theory of planned behavior as a model for understanding tourists' responsible environmental behaviors: The moderating role of environmental interpretations. *Journal of Cleaner Production* 194:425-434.
- Wang J-L, Wang H-Z, Gaskin J, and Wang L-H. 2015. The role of stress and motivation in problematic smartphone use among college students. *Computers in Human Behavior* 53:181-188. <https://doi.org/10.1016/j.chb.2015.07.005>
- Wated G, and Sanchez, JI 2005. The effects of attitudes, subjective norms, attributions, and individualism-collectivism on managers' responses to bribery in organizations: Evidence from a developing nation. *Journal of Business Ethics* 61:111-127.
- Weiner B. 2001. Intrapersonal and interpersonal theories of motivation from an attribution perspective. In *Student Motivation*. Boston, Springer, 17-30.
- Westwood RI, and Chan A. 1995. The transferability of leadership training in the East Asian context. *Asia Pacific Business Review* 2:68-92.
- Xu X, Wang L, Wang L, and Xue K. 2020. Effects of online service failure on customers' intentions to complain online. *Social Behavior and Personality: An International Journal* 48:1-16.
- Yoon J, and Lee S. 2016. What makes employees zealous supporters of their firm's CSR initiative? the role of employees' perceptions of their firm's CSR authenticity. In *Advances in Group Processes*. Emerald Group Publishing Limited.
- Zhang D, Huang G, Yin X, and Gong Q. 2015. Residents' waste separation behaviors at the source: Using SEM with the theory of planned behavior in Guangzhou, China.

798 *International Journal of Environmental Research and Public Health* 12:9475-9491. DOI:  
 799 10.3390/ijerph120809475  
 800 Zimmerman BJ. 2000. Attaining self-regulation: A social cognitive perspective. *Handbook of*  
 801 *self-regulation*. San Diego: Academic Press, 13-39. [http://dx.doi.org/10.1016/B978-](http://dx.doi.org/10.1016/B978-012109890-2/50031-7)  
 802 [012109890-2/50031-7](http://dx.doi.org/10.1016/B978-012109890-2/50031-7) Elsevier  
 803

# Figure 1

## Proposed research framework

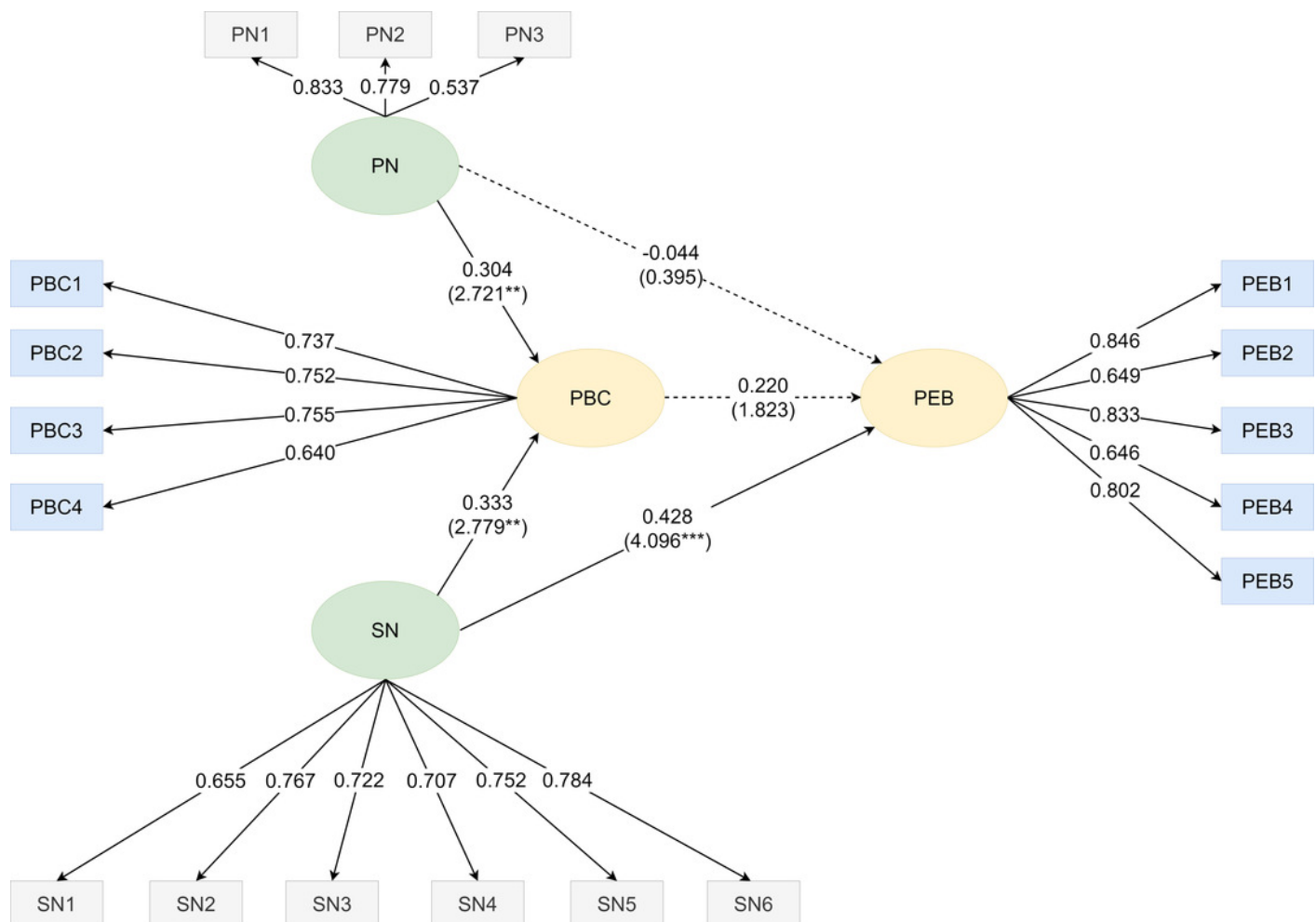
Social norms is a key component of external attributions that goes beyond attitudes that shape people's behaviors, and can be further classified as (1) subjective norms, and (2) descriptive norms.



# Figure 2

Path diagram on personal norms (PN), social norms (SN), perceived behavioral control (PBC), and pro-environmental behavior (PEB) of excessive smartphone usage children

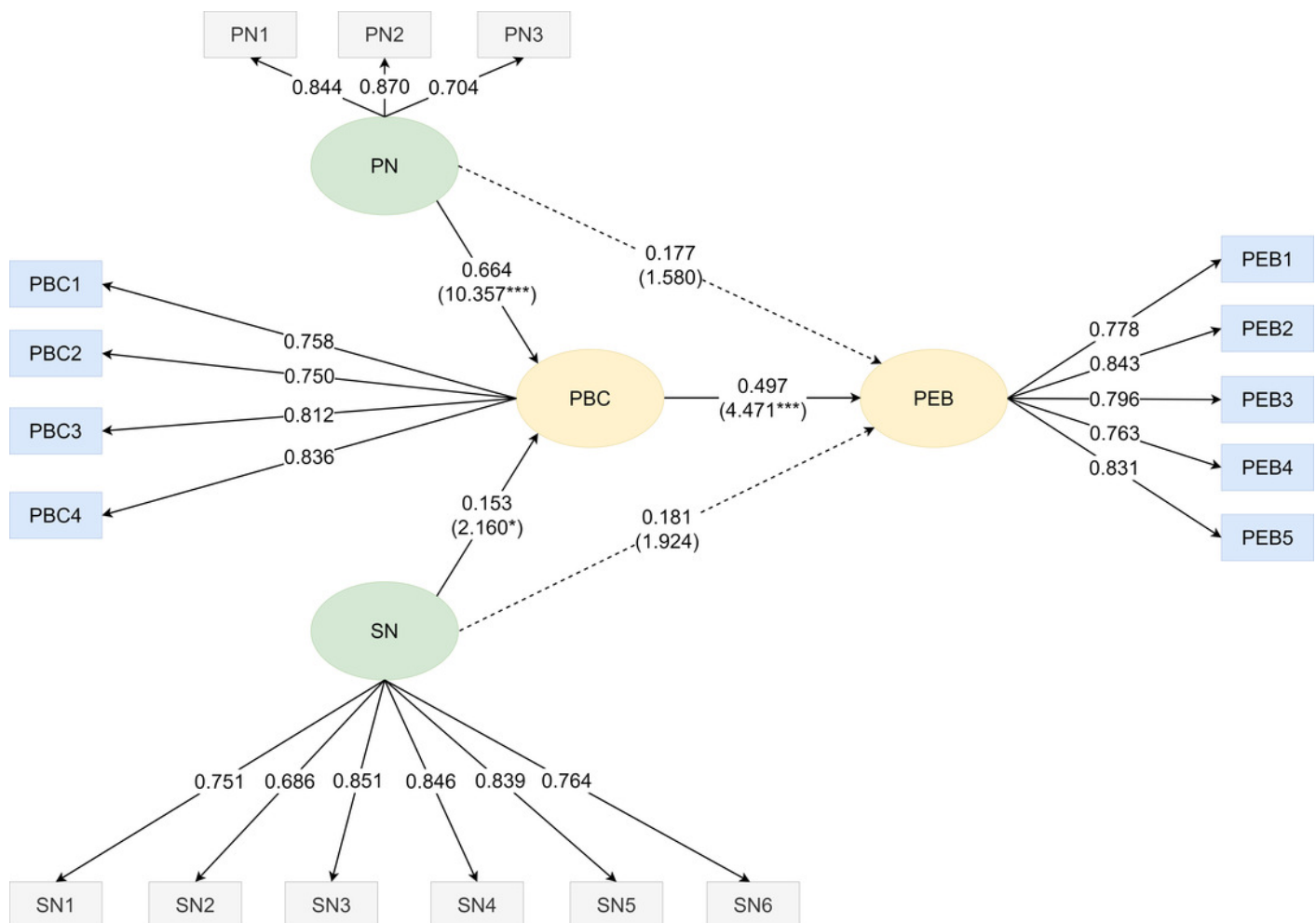
Figure 2 displayed the path analysis about the relationship between personal norms, social norms, perceived behavioral control, and pro-environmental behavior of excessive smartphone usage children.



# Figure 3

Path diagram on personal norms (PN), social norms (SN), perceived behavioral control (PBC), and pro-environmental behavior (PEB) of moderate smartphone usage children

Figure 3 displayed the relationship between personal norms, social norms, perceived behavioral control, and pro-environmental behavior of moderate smartphone usage children.





# **Table 1**(on next page)

Descriptive statistics related to the demographic questions for personal norms, social norms, perceived behavioral control, and pro-environmental behavior

Table 1 presents a brief summary of the demographic findings and their association with personal norms, social norms, perceived behavioral control, and pro-environmental behavior.

1 **Table 1.** Descriptive statistics related to the demographic questions for personal norms, social norms, perceived behavioral control,  
2 and pro-environmental behavior  
3

Variables	Frequency	Percentage (%)	Personal norms				Social norms				Perceived behavioral control				Pro-environmental behavior			
			Mean	SD	<i>t</i>	<i>p</i>	Mean	SD	<i>t</i>	<i>p</i>	Mean	SD	<i>t</i>	<i>p</i>	Mean	SD	<i>t</i>	<i>p</i>
Gender																		
Female	115	51.1	3.76	0.791	1.665	0.097	3.60	0.78	1.161	0.247	3.73	0.78	2.126	0.035	3.43	0.96	1.768	0.078
Male	110	48.9	3.59	0.777			3.48	0.78			3.50	0.84			3.21	0.91		
Grade level																		
Grade 6	118	52.4	3.58	0.76	-2.095	0.037	3.51	0.75	-0.655	0.513	3.49	0.81	-2.498	0.013	3.25	0.88	-1.101	0.272
Grade 5	107	47.6	3.80	0.81			3.58	0.82			3.76	0.80			3.39	1.00		
Smartphone usage																		
Excessive	96	42.7	3.41	0.71	-4.693	0.000	3.43	0.68	-3.205	0.002	3.40	0.80	-3.465	0.001	3.07	0.90	-3.520	0.001
Moderate	129	57.3	3.89	0.78			3.75	0.74			3.78	0.80			3.50	0.93		

## **Table 2**(on next page)

Descriptive statistics for perceived behavioral control related items.

As shown in Table 2, the mean score for the overall perceived behavioral control was 3.62.

1 **Table 2.** Descriptive statistics for perceived behavioral control related items

Perceived behavioral control	Mean	SD
PBC1. I take the initiative to go outdoors.	3.38	1.16
PBC2. I have involvement in and disseminate information beneficial to the environment.	3.37	1.05
PBC3. I can save water resources.	3.92	1.07
PBC4. I can observe environmental cleanliness.	3.80	0.96
Overall perceived behavioral control	3.62	0.82

2

3

### **Table 3**(on next page)

Descriptive statistics for personal norms related items.

There was a consistent reliable measurement for the personal norms related items with the Cronbach's  $\alpha$  value of 0.766.

1 **Table 3.** Descriptive statistics for personal norms related items

Personal norms	Mean	SD
PN1. For self-discipline, I carry my own cutlery when I go out.	3.70	1.08
PN2. For self-discipline, I carry my own water cup when I go out.	3.79	1.06
PN3. I must not arbitrarily abandon pets or plant garden plants in the wild.	3.45	1.08
Overall personal norms	3.68	0.79

2

3

**Table 4**(on next page)

Descriptive statistics for social norms related items.

Results indicated that the mean score for the overall social norms was 3.61.

1 **Table 4.** Descriptive statistics for social norms related items

<b>Social norms</b>	<b>Mean</b>	<b>SD</b>
SN1. People I know want me to carry a water cup and cutlery when I go out.	3.63	1.05
SN2. People I know want me to go outdoors instead of staying indoors with air conditioning.	3.68	0.13
SN3. People I know carry their own cutlery when they go out.	3.59	1.06
SN4. People I know are aware of how to save water.	3.77	1.01
SN5. People I know do not litter arbitrarily.	3.78	1.01
SN6. People I know go outdoors instead of staying indoors with air conditioning.	3.22	1.22
Overall social norms	3.61	0.79

2

3



# **Table 5**(on next page)

Descriptive statistics for pro-environmental behavior related items.

Results of the pro-environmental behavior related items are outlined in Table 5 below. The internal consistency reliability for the pro-environmental behaviors related items was measured, with the Cronbach's  $\alpha$  value of 0.846.

1 **Table 5.** Descriptive statistics for pro-environmental behavior related items

<b>Pro-environmental behavior</b>	<b>Mean</b>	<b>SD</b>
PEB1. I persuade others to sort waste.	3.34	1.211
PEB2. I go into nature in my free time instead of using smartphone.	3.62	1.174
PEB3. I participate in environmental activities conducted outdoors.	2.97	1.185
PEB4. I participate in conducting surveys on animal and plant-related activities in the vicinity of the community.	3.52	1.203
PEB5. I visit the park and volunteer.	3.14	1.200
Overall pro-environmental behavior	3.32	0.940

2

3

# **Table 6**(on next page)

Pearson's correlation matrix (Mean).

The correlation coefficient of the remaining relationships indicated a moderate correlation; social norms and perceived behavioral control ( $r = 0.520, p < 0.01$ ); perceived behavioral control and pro-environmental behavior ( $r = 0.598, p < 0.01$ ); personal norms and pro-environmental behavior ( $r = 0.536, p < 0.01$ ); social norms and pro-environmental behavior ( $r = 0.522, p < 0.01$ ).

1 **Table 6.** Pearson's correlation matrix (Mean)

	<b>Personal norms</b>	<b>Social norms</b>	<b>Perceived behavioral control</b>	<b>Pro-environmental behavior</b>
Personal norms	1.000			
Social norms	0.559	1.000		
Perceived behavioral control	0.723	0.520	1.000	
Pro-environmental behavior	0.536	0.522	0.598	1.000

2 All correlations are significant,  $p < 0.01$  (two-tailed test).

3

**Table 7** (on next page)

Partial least square regression analysis of personal norms, social norms, and perceived behavioral control that predict pro-environmental behavior of excessive smartphone usage children ( $n = 96$ ).

Results of the partial least squares regression analysis indicated different paths influencing pro-environmental behavior for both excessive smartphone usage, and moderate smartphone usage children. In the excessive smartphone usage group.

**Table 7.** Partial least square regression analysis of personal norms, social norms, and perceived behavioral control that predict pro-environmental behavior of excessive smartphone usage children ( $n = 96$ )

	<b>AVE</b>	<b>CR</b>	<b>R<sup>2</sup></b>	<b>Cronbach's <math>\alpha</math></b>
Personal norms	0.5297	0.7660		0.5604
Social norms	0.5363	0.8736		0.8280
Perceived behavioral control	0.5219	0.8130	0.2865	0.6976
Pro-environmental behavior	0.5782	0.8711	0.2964	0.8173

**Table 8**(on next page)

Partial least square regression analysis of personal norms, social norms, and perceived behavioral control that predict pro-environmental behavior of moderate smartphone usage children ( $n = 129$ ).

All of the convergent validity, i.e. average variance extracted (AVE) values had exceeded 0.50, and similarly the composite reliability (CR) values were above 0.70.

**Table 8.** Partial least square regression analysis of personal norms, social norms, and perceived behavioral control that predict pro-environmental behavior of moderate smartphone usage children ( $n = 129$ )

	<b>AVE</b>	<b>CR</b>	<b>R<sup>2</sup></b>	<b>Cronbach's <math>\alpha</math></b>
Personal norms	0.6549	0.8496		0.7309
Social norms	0.6270	0.9093		0.8794
Perceived behavioral control	0.6240	0.8688	0.5697	0.7989
Pro-environmental behavior	0.6441	0.9004	0.5684	0.8618



# **Table 9**(on next page)

Appendix A1

Appendix A1: Survey Questionnaire 20170810Ver2

Appendix A1: Survey Questionnaire  
20170810Ver2

**A. Questionnaire introduction and informed consent for study participants**

To whom it may concern:

This is a survey questionnaire on environmental protection behaviors and learning model subsidized by the Ministry of Science and Technology, Taiwan. The main aim of this questionnaire is to gain a better understanding on the model of environmental protection behaviors. The subjects of the survey are students in grades five and six, age between 11 to 12. Participants and their parents are to sign the written informed consent prior to completing the questionnaire. Please note that each questionnaire can take approximately 15 minutes to complete. Thank you for taking the time to complete it.

This questionnaire has been designed to be completed anonymously and will not identify any individual participant. The research team will take all reasonable steps to maintain your privacy and the confidentiality of the data collected. This research results will be published in academic journals with findings reported as a summary where no individuals will be identified. There are no commercial benefits derived from this study.

Please do not feel obliged to participate in this study, however, once you have submit the written informed consent form, you are deemed to agree to participate. Since this questionnaire is not pre-coded for any identification purpose, therefore the research team will not be able to delete the questionnaire and its contents once it has been filled out and submitted.

If you wish to inquire about the content of this questionnaire, or are interested in knowing the results of the research, you are welcome to request a summary of the research results by contacting (Project PI: Wei-Ta Fang, Tel:02-77496558, email:wtfang@ntnu.edu.tw). Graduate Institute of Environmental Education, National Taiwan Normal University

Professor and Director Wei-Ta Fang  
Graduate Institute of Environmental Education, NTNU

## B. Basic information

1. Name of school: \_\_\_\_\_ Elementary School.
2. Grade level: ☐ Grade 5 ☐ Grade 6
3. Gender: ☐ Male ☐ Female
4. Parent's educational level:
  - (1) Father:
   
☐ Below middle school (including middle school) ☐ High school ☐ Bachelor's degree
   
☐ Master's degree ☐ PhD
  - (2) Mother:
   
☐ Below middle school (including middle school) ☐ High school ☐ Bachelor's degree
   
☐ Master's degree ☐ PhD
5. Parent's occupation
  - (1) Father:
   
☐ Public servant ☐ School staff ☐ Electronics and Information Industry
   
☐ Business and finance ☐ Law, accounting, architect ☐ Service industry
   
☐ Transportation ☐ Self-operated shop owner (retail, catering )
   
☐ Agriculture, forestry, fishery, and animal husbandry ☐ Unpaid household management
   
☐ University professor ☐ Medical care ☐ Others: \_\_\_\_\_
  - (2) Mother:
   
☐ Government agency ☐ School staff ☐ Electronics and Information Industry
   
☐ Business and finance ☐ Law, accounting, architect ☐ Service industry
   
☐ Transportation ☐ Self-operated shop owner (retail, catering )
   
☐ Agriculture, forestry, fishery and animal husbandry ☐ Unpaid household management
   
☐ University professor ☐ Medical care ☐ Others: \_\_\_\_\_

## C. Mobile phone usage

How many hours per day do you usually spend on smartphone during a typical day?

- ☐ none ☐ less than 1 hour ☐ between 1 to 2 hours ☐ between 2 to 3 hours  
☐ between 3 to 4 hours ☐ between 4 to 5 hours ☐ more than 5 hours

**D. Social norms, perceived behavioral control, and pro-environmental behavior**

Please fill in the level of agreement to the best of your understanding on the following statements.	Strongly disagree (1)	Disagree (2)	Neither agree nor disagree (3)	Agree (4)	Strongly agree (5)
I take the initiative to go outdoors.	<input type="checkbox"/>	<input type="checkbox"/>	<input type="checkbox"/>	<input type="checkbox"/>	<input type="checkbox"/>
I have involvement in and disseminate information beneficial to the environment.	<input type="checkbox"/>	<input type="checkbox"/>	<input type="checkbox"/>	<input type="checkbox"/>	<input type="checkbox"/>
I can save water resources.	<input type="checkbox"/>	<input type="checkbox"/>	<input type="checkbox"/>	<input type="checkbox"/>	<input type="checkbox"/>
I can observe environmental cleanliness.	<input type="checkbox"/>	<input type="checkbox"/>	<input type="checkbox"/>	<input type="checkbox"/>	<input type="checkbox"/>
For self-discipline, I carry my own cutlery when I go out.	<input type="checkbox"/>	<input type="checkbox"/>	<input type="checkbox"/>	<input type="checkbox"/>	<input type="checkbox"/>
For self-discipline, I carry my own water cup when I go out.	<input type="checkbox"/>	<input type="checkbox"/>	<input type="checkbox"/>	<input type="checkbox"/>	<input type="checkbox"/>
I must not arbitrarily abandon pets or plant garden plants in the wild.	<input type="checkbox"/>	<input type="checkbox"/>	<input type="checkbox"/>	<input type="checkbox"/>	<input type="checkbox"/>
People I know want me to carry a water cup and cutlery when I go out.	<input type="checkbox"/>	<input type="checkbox"/>	<input type="checkbox"/>	<input type="checkbox"/>	<input type="checkbox"/>
People I know want me to go outdoors instead of staying indoors with air conditioning.	<input type="checkbox"/>	<input type="checkbox"/>	<input type="checkbox"/>	<input type="checkbox"/>	<input type="checkbox"/>
People I know carry their own cutlery when they go out.	<input type="checkbox"/>	<input type="checkbox"/>	<input type="checkbox"/>	<input type="checkbox"/>	<input type="checkbox"/>
People I know are aware of how to save water.	<input type="checkbox"/>	<input type="checkbox"/>	<input type="checkbox"/>	<input type="checkbox"/>	<input type="checkbox"/>
People I know do not litter arbitrarily.	<input type="checkbox"/>	<input type="checkbox"/>	<input type="checkbox"/>	<input type="checkbox"/>	<input type="checkbox"/>
People I know go outdoors instead of staying indoors with air conditioning.	<input type="checkbox"/>	<input type="checkbox"/>	<input type="checkbox"/>	<input type="checkbox"/>	<input type="checkbox"/>
I persuade others to sort waste.	<input type="checkbox"/>	<input type="checkbox"/>	<input type="checkbox"/>	<input type="checkbox"/>	<input type="checkbox"/>
I go into nature in my free time instead of using smartphone.	<input type="checkbox"/>	<input type="checkbox"/>	<input type="checkbox"/>	<input type="checkbox"/>	<input type="checkbox"/>
I participate in environmental activities conducted outdoors.	<input type="checkbox"/>	<input type="checkbox"/>	<input type="checkbox"/>	<input type="checkbox"/>	<input type="checkbox"/>
I participate in conducting surveys on animal and plant-related activities in the vicinity of the community.	<input type="checkbox"/>	<input type="checkbox"/>	<input type="checkbox"/>	<input type="checkbox"/>	<input type="checkbox"/>
I visit the park and volunteer.	<input type="checkbox"/>	<input type="checkbox"/>	<input type="checkbox"/>	<input type="checkbox"/>	<input type="checkbox"/>