# Peer

## Detrimental effects of heat stress on grain weight and quality in rice (*Oryza sativa* L.) are aggravated by decreased relative humidity

### Haoliang Yan, Chunhu Wang, Ke Liu and Xiaohai Tian

Hubei Collaborative Innovation Center for Grain Industry/College of Agriculture, Yangtze University, Jingzhou Hubei, China

## ABSTRACT

There is concern over the impact of global warming on rice production due increased heat stress, coupled with decreased relative humidity (RH). It is unknown how rice yield and quality are affected by heat stress and decreased RH during the grain filling stage. We conducted experiments in controlled growth chambers on six rice cultivars, varying in heat tolerance using 12 combinative treatments of three factors: two RH levels (75% and 85%), three temperature levels (the daily maximum temperature at 33 °C, 35 °C, and 37 °C), and two durations (8 d and 15 d after anthesis). Results showed that RH75% with temperature treatments significantly reduced grain weight, which was higher than RH85%. The same trend was also observed for both head rice rate and chalkiness. R168 was the most heat-tolerant cultivar, but it still had some differences in grain weight, head rice rate, and chalkiness between the two RH regimes. The lower RH was most detrimental at 35 °C, and to a lesser extent at 33 °C, but had a negligible effect at 37 °C. Our results provide a better understanding of temperature and RH's interaction effects on rice quality during the grain filling stage, suggesting that RH should be considered in heat tolerance screening and identification to facilitate rice breeding and genetic improvement.

Subjects Agricultural Science, Plant Science

**Keywords** Global warming, Rice, Grain filling, High temperature, Relative humidity, Grain weight, Grain quality

## **INTRODUCTION**

The average global surface temperature has risen by an estimated 0.85 °C from 1880–2012 (*Stocker et al., 2013*). Evaporation over land has increased because the rate of warming is greater on land than in the sea. However, the limitations of soil moisture, water supply, and crop transpiration cause a decrease in the near-surface relative humidity (RH) over land. As a result, most land types, except coastal areas, will become drier (*Byrne & O'Gorman, 2016; Dai, Zhao & Chen, 2018; Orimoloye et al., 2018; Po-Chedley et al., 2018*).

Rice is one of the most important staple cereals, providing food for more than half of the world's population (*Seck et al., 2012*). However, rice yields fluctuate considerably and are susceptible to climate change (*Jagadish, Murty & Quick, 2015; Yan et al., 2017*).

Submitted 24 April 2020 Accepted 15 March 2021 Published 9 April 2021

Corresponding author Xiaohai Tian, xiaohait@sina.com

Academic editor Tatiana Tatarinova

Additional Information and Declarations can be found on page 17

DOI 10.7717/peerj.11218

Copyright 2021 Yan et al.

Distributed under Creative Commons CC-BY 4.0

#### **OPEN ACCESS**

With each 1 °C increment in the whole-season minimum temperature, there is a 10% loss in yields (*Peng et al., 2004*). In addition to the detrimental effects of heat stress, heat can also damage the quality of the grain, leading to considerable economic losses (*Lyman et al., 2013*).

The grain filling stage is one of the most critical periods for rice yield and grain quality formation and is sensitive to environmental stress (*Yoshida*, 1981). High temperatures during this period result in an accelerated grain filling rate, a shortened grain filling duration, lowered grain weight, and/or deteriorated milling quality caused by increased amounts of chalky and fissured grains forced into maturity by higher temperatures (*Ambardekar et al.*, 2011; *Bao*, 2019; *Cooper et al.*, 2006; *Zhou*, *Yun* & *He*, 2019). The early and middle grain-filling periods are the most susceptible to heat stressors, especially during the first 15 days (*Cooper*, *Siebenmorgen* & *Counce*, 2008; *Cooper et al.*, 2006; *Wu*, *Chang* & *Lur*, 2016). It has been suggested that a temperature range of 25–29 °C is optimal for the first 15–20 d of the grain-filling stage, but it is subject to the response of different cultivars with their varietal tolerance (*Abayawickrama et al.*, 2017; *Morita*, *Wada* & *Matsue*, 2016; *Wu*, *Chang* & *Lur*, 2016).

Starch biosynthesis is inhibited at high temperatures in the developing grains (*Yamakawa & Hakata, 2010; Yamakawa et al., 2007*), and many immature starch granules are found in the endosperm cells (*Zakaria et al., 2002*). Altered expressions of  $\alpha$ -amylase genes and increased enzymatic activity were detected, suggesting that starch was degraded under elevated temperatures (*Hakata et al., 2012*). Sucrose transport and metabolism in the phloem of the leaf, sheath, stem, and grains are also inhibited in a heat stress-susceptible cultivar in a heat-stressed environment when compared to a heat stress-tolerant cultivar (*Tanamachi et al., 2016; Zhang et al., 2018a*). Heat stress may cause a starch shortage, reduced grain weight, and poor quality.

The panicle is a significant determinant for yield stability and grain quality regarding heat-induced damage in grain yield. It is affected by high-temperature stress during the grain filling stage. Physiologically, panicle development is influenced by air temperature and humidity (*Weerakoon, Maruyama & Ohba, 2008*). The lower RH conditions (RH15%) in New South Wales, Australia alleviated heat-induced damage in rice through transpiration cooling during the flowering stage when compared with the humidity in Hubei, China (*Matsui et al., 2014; Tian et al., 2010; Yoshimoto et al., 2012*). Hot and dry wind conditions can accelerate water loss in panicles and increase the chalky grain rate during the grain filling stage (*Hiroshi et al., 2012; Kang et al., 2003*). *Oya & Yoshida (2008)* found a clear difference in chalky formation among varieties with wind treatments. It is not well understood how rice yield and quality are affected by heat stress coupled with different RH during the grain filling stage.

The endosperm cells of rice grains rely on osmotic adjustment to maintain cell turgor under heat stress (*Wada et al., 2019*), similar to rice grown under dry wind (*Wada et al., 2014, 2011*). This suggests a similar mechanism between the responses to high temperature and dry wind. A lower RH in the air also reduces head rice yield (*Thompson & Mutters, 2006*). In northern India, RH showed a significant decline of 1.44% per year, which significantly affected the yield of most crops (*Chakraborty & Hazari, 2017*).

It is estimated that for every 1% decrease in average RH during the growing season in China, rice yield decreases by 0.75% (*Zhang, Zhang & Chen, 2017*). These studies indicate that RH variation during the grain filling stage may impact rice yield and quality, but whether such a difference is aggravated in cultivars by the interaction of RH with temperature remains to be tested.

In the Jianghan basin of the middle Yangtze River Valley of Central China, midseason *indica* rice varieties often suffer yield losses due to heat stress (*Tian et al., 2010*). Higher summer temperatures are always accompanied by decreased humidity (*Gong et al., 2006*; *Guo et al., 2016*). A maximum temperature of approximately 35 °C or a daily mean temperature of 30 °C lasting more than 3 days causes RH to decrease from ~85% to ~70% (*Tian et al., 2010*). Climate change has resulted in longer periods of higher temperatures in this region (*Liu et al., 2019*; *Tan & Shen, 2016*). This study hypothesized that high temperatures, coupled with decreased RH, aggravate rice grain quality's adverse effects. We conducted experiments in a controlled environment with six rice cultivars varying in heat stress tolerance. We sought to determine: (1) the effect of RH on high temperature-induced grain weight and quality loss; (2) varietal differences under combinations of RH and temperature treatments.

## **MATERIALS AND METHODS**

## **Plant materials**

Six rice cultivars with different heat tolerances at the grain filling stage were sourced from our previous studies. They include three rice hybrids: Liangyou27 (LY27), Liangyou6 (LY6), and Zhuliangyou47 (ZLY47), and three conventional varieties: 16343, R168, and IR64. R168 had a smaller grain weight and quality difference between temperature conditions. IR64 and the other four varieties showed sensitivity to high temperature (Table S1).

## **Growth conditions**

A pot experiment was conducted in 2017 on Yangtze University experimental farm (Jingzhou City, 112°09′E, 30°21′N, 32 masl) in the western part of the Jianghan Basin in China.

Seeds were sown on April 8, 2017. Twenty-day-old seedlings were transplanted to each plastic pot (inner diameter 30 cm, height 30 cm) containing 12.5 kg soil and 8 g N:P:K compound fertilizer (26:10:15). After transplantation, the soil surface in the pots was kept submerged until maturity in natural conditions. Tillers were cut off after they emerged, leaving only the main stem in each plant throughout the entire growth period.

## Treatment

Six controlled environments with a combined air temperature and relative humidity (RH) level were simulated in a growth chamber (AGC-MR, Zhejiang Qiushi Environment Co., Ltd., Zhejiang, China). Experimental treatments included two RH levels (i.e., RH75% and RH85%), three temperature levels (daily maximum temperatures of 33 °C, 35 °C, and 37 °C), and two durations (8 and 15 days after anthesis) (Fig. 1). Hourly temperature

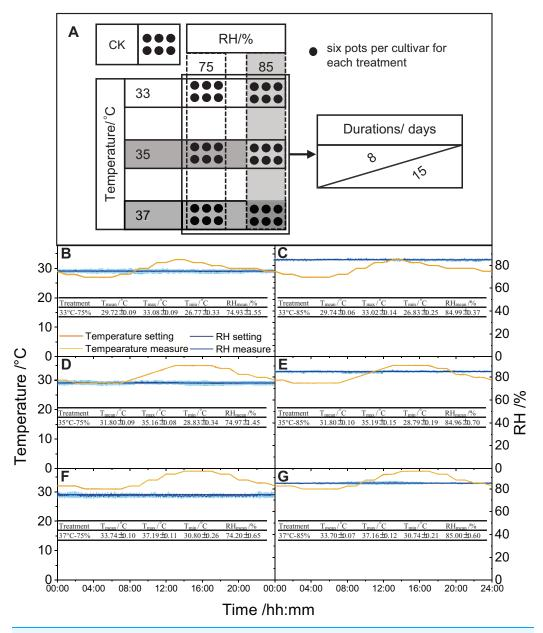


Figure 1 Diagram of all treatments (A), temperature and RH diurnal variation, maximum temperature, average temperature, minimum temperature, and average RH in each treatment (B-G). The measured value was the average of 15 d, and the shading around the measured value indicates the standard error of the measured values of 15 d. Full-size DOI: 10.7717/peerj.11218/fig-1

changes were recorded daily, and the results are shown in Fig. 1. The RH was kept constant in each treatment environment.

Panicles heading on the same day were marked for treatments after anthesis. Six pots of each cultivar were subjected to each combination of the controlled environment (temperature  $\times$  RH combinations) for eight and 15 days, respectively. The plants grown under natural conditions (six pots per cultivar) were used as controls. Temperature and RH are shown in Table S2.

#### Measurements of grain weight, milling quality, and chalkiness

Filled grains were harvested and sun-dried to a moisture content of 13%. We measured thousand-grain weights with three replications. Samples were stored for 3 months (15–20 °C, RH: 10–20%) and then the milling quality and chalkiness were measured. Rice grain samples (30 g for each cultivar per treatment) were dehulled and polished for 30 s (JDMZ100, Beijing Dongfu Jiuheng Instrument Technology Co., Ltd., Beijing, China) to obtain milled rice. The head rice was then separated and weighed. The weight of the head rice to the sample weight (30 g) was calculated as the head rice rate. The chalkiness of the head rice was evaluated with a rice appearance quality tester (JMWT12, Beijing Dongfu Jiuheng Instrument Technology Co., Ltd., Beijing, China).

#### Stress tolerance estimation

Stress tolerance was evaluated by the membership function value (MFV) based on the theory of fuzzy mathematics (*Zadeh*, 1965). We used a method modified from *Chen et al.* (2012) and *Liu*, *Yang & Hu* (2015). The heat-tolerant coefficient (HC) was calculated as the ratio of the value in the combinative treatment of temperature × RH × duration to that in the control of the same cultivars for individual traits, using the following equation:

$$\mathrm{HC}_{ijk} = \frac{\mathrm{X}_{ijk}}{\mathrm{CK}_{ij}}$$

where  $HC_{ijk}$  is the heat-tolerant coefficient of the trait (*i*) for cultivar (*j*) in treatment (*k*),  $X_{ijk}$  is the value of the trait (*i*) for the cultivar (*j*) in the treatment (*k*),  $CK_{ij}$  is the value of the trait (*i*) for the cultivar (*j*) under the control condition.

As with HC, MFV for grain weight and head rice rate were calculated, using the following equation:

$$MFV_{ijk} = \frac{HC_{ijk} - Min(HC_i)}{Max(HC_i) - Min(HC_i)}$$

where  $MFV_{ijk}$  is the membership function value of heat tolerance of the trait (*i*) for the cultivar (*j*) in treatment (*k*),  $HC_{ijk}$  is the same as earlier defined,  $HC_i$  is the heat-tolerant coefficient value of the trait (*i*) over all cultivars and all treatments.

The chalkiness value tends to increase after treatment, which is contrary to the changes in grain weight and milled rice rate, and the absolute value of chalkiness under control conditions is usually very small. The MFV for chalkiness was calculated using the following equation:

$$MFV_{ijk} = 1 - \frac{X_{ijk} - Min(X_i)}{Max(X_i) - Min(X_i)}$$

where  $X_i$  is the value of the trait (*i*) over all cultivars and all treatments.

For these three traits, MFVs are dimensionless, real number interval [0,1], standing for individual cultivar's heat tolerance under treatments.

#### Data analysis

We used Microsoft Excel 2019 for data entry and collating and conducted the analysis of variance (ANOVA) using the R package "agricolae" in R 3.6.0 to determine the effect of treatment factors on grain weight and quality. We performed comparisons between treatment means using the least significant difference test (LSD) at  $P \le 0.05$ .

A full model was established via function "lm" in R package "stats" to evaluate the treatment factors and their interactions on grain weight, head rice, and chalkiness. Then, a stepwise backward selection based on the Akaike's information criterion (AIC) which performed with function "stepAIC" in R package "MASS" in R 3.6.0 was used to find out the factors that affected the grain weight, head rice rate, and chalkiness most (*Venables, Ripley & Venables, 2002*). The significance of each predictor was tested via a Student's *t*-test, all treatment factors and their interactions left in the model were significant at the 0.01 level.

The full model of multiple linear regression as follow:

$$Y = \beta_1 X_1 + \beta_2 X_2 + \beta_3 X_3 + \beta_4 X_4 + \beta_{12} X_1 X_2 + \beta_{13} X_1 X_3 + \beta_{23} X_2 X_3 + \beta_{123} X_1 X_2 X_3 + e$$

where *Y* represents grain weight, head rice rate, and chalkiness in each treatment, respectively;  $X_1$  represents the max daily temperature in each treatment;  $X_2$  represents the relative humidity in each treatment;  $X_3$  represents the treatment duration days in each treatment; and  $X_4$  represents the grain weight, head rice rate, and chalkiness of each cultivar under controlled conditions to eliminate the differences in the variety;  $\beta_1$ ,  $\beta_2$ ,  $\beta_3$ , and  $\beta_4$ , are linear coefficients,  $\beta_{12}$ ,  $\beta_{13}$ ,  $\beta_{23}$ , and  $\beta_{123}$  represent interaction coefficients, with *e* representing the intercept.

## RESULTS

#### Grain weight

The effects of temperature, RH, and temperature × RH on grain weight were significant among six cultivars (Table 1). The duration of treatment also had a significant effect on grain weight, except for R168. Grain weight was significantly reduced in cultivars at RH 75% coupled temperature treatments, and the reduction was higher than that in RH 85% over the same three temperature treatments (Fig. 2). Under the same temperature and RH conditions, grain weight significantly decreased from 8 d to 15 d of the duration treatment (Fig. 2). The impact of different RH regime treatments (RH75% vs. RH85%) on grain weight was smaller at 37 °C than at 33 °C and 35 °C (Fig. 3).

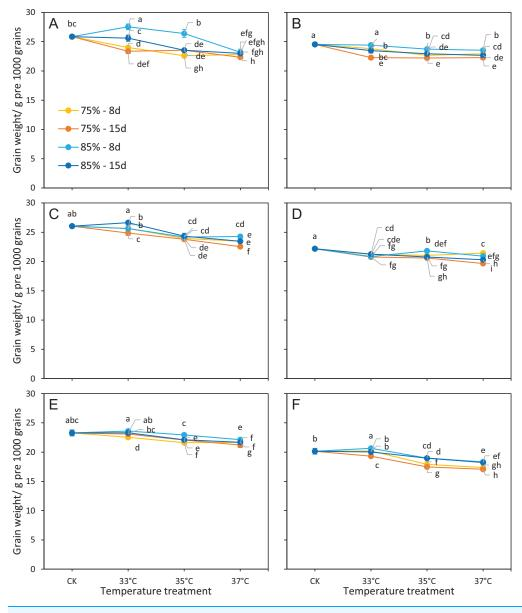
Multiple regression analysis showed that grain weight decreased when temperature and durations increased, which was the opposite effect when RH increased (Table 2).

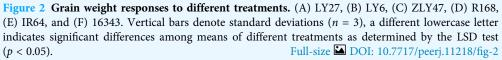
MFVs of each trait displayed in Table 3 showed the heat tolerance of each cultivar under treatments, with the mean value as a comprehensive index for the evaluation of heat stress tolerance of each cultivar. R168 was found to have the highest mean MFV (0.70), followed by IR64 (0.55), then LY27, LY6, ZLY47, and 16343 (0.54, 0.50, 0.45, and 0.44, respectively). R168 also showed the smallest difference of MFVs between RH conditions.

Cultivars	Factor	Grain weight	Head rice rate	Chalkiness	
LY27	Т	506.53***	81.25***	1,296.53***	
	RH	55.35***	145.72***	60.14***	
	D	77.77***	34.40***	168.07***	
	T×RH	42.66***	21.54***	88.60***	
	T×D	3.02	3.62*	7.31**	
	RH×D	7.26*	30.11***	8.44**	
	T×RH×D	41.25***	16.27***	73.24***	
LY6	Т	178.54***	13.45***	1,340.38**	
	RH	188.26***	46.68***	413.12***	
	D	22.82***	61.19***	26.03***	
	T×RH	7.45**	1.41	11.26***	
	T×D	2.95	2.63	2.08	
	RH×D	14.01**	0.01	7.18*	
	T×RH×D	0.21	1.69	11.90***	
ZLY47	Т	23.07***	86.81***	429.42***	
	RH	13.24**	23.61***	147.61***	
	D	49.20***	2.95	21.10***	
	T×RH	38.45***	1.28	50.57***	
	T×D	2.03	4.58*	$4.60^{*}$	
	RH×D	18.33***	6.63*	0.13	
	T×RH×D	0.03	3.38	1.59	
R168	Т	190.41***	23.13***	343.66***	
	RH	13.46**	9.86**	52.80***	
	D	1.41	105.14***	87.47***	
	T×RH	4.42*	4.30*	30.89***	
	T×D	6.76**	28.38***	0.4	
	RH×D	0.24	13.40**	0.12	
	T×RH×D	3.59*	18.31***	11.08***	
IR64	Т	339.68***	244.91***	1,541.63**	
	RH	$6.84^{*}$	121.39***	7.47*	
	D	62.03***	9.80**	46.94***	
	T×RH	11.16***	1.41	22.22***	
	T×D	11.92***	9.42***	3.91*	
	RH×D	0.73	40.74***	33.28***	
	T×RH×D	11.53***	12.01***	0.15	
16343	Т	825.01***	437.00***	948.33***	
	RH	119.69***	216.44***	11.84**	
	D	285.66***	35.24***	3.2	
	T×RH	4.36*	9.57***	16.78***	
	T×D	26.94***	7.34**	13.79***	
	RH×D	44.35***	4.63*	0.04	
	T×RH×D	49.06***	0.3	5.00*	

Note:

Factors: Temperature (T), Relative humidity (RH), Duration days (D). Data are *F*-values with indication of significance levels (\* P < 0.05; \*\* P < 0.01; \*\*\* P < 0.001).





The treatment of 35°C by RH75% at 15 days showed the largest mean MFV difference among the cultivars and could be used to evaluate high-temperature tolerance.

R168 and IR64 were also the two cultivars with the highest mean MFVs of grain weight and the smallest difference between RH conditions (Table 3). Their grain weight decreased >2 g at 37 °C (Fig. 2). ZLY47 and 16343 showed high MFVs under temperatures of 33 °C and their grain weight decreased >2 g at 35 °C or 37 °C. LY27 and LY6 showed small MFVs at RH75% over temperature treatments, and their grain weight decreased >2 g at all three temperature treatments.

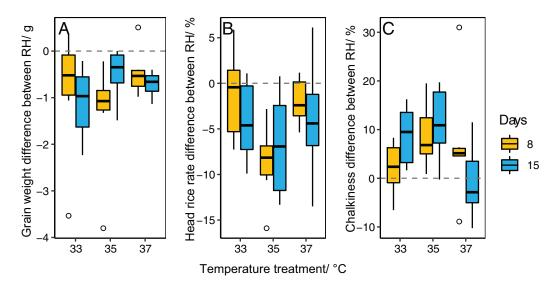


Figure 3 Boxplot shows the difference between relative humidity treatments (RH75% vs. RH85%) in different temperature treatments and durations. (A) Grain weight, (B) head rice rate, and (C) Chalkiness. Data for each boxplot are the value at RH75% minus the value at RH85% under each temperature × duration treatment of six cultivars. Full-size DOI: 10.7717/peerj.11218/fig-3

Variables	Coefficient					
	Grain weight	Head rice rate	Chalkiness			
X <sub>1</sub>	-0.3918***	-6.0261***	40.0446**			
$X_2$	0.0837***	0.4666***	14.9749*			
X <sub>3</sub>	-0.0764***	$-0.4154^{***}$	123.0023**			
$X_4$	0.9153***	-0.8432***	1.8826***			
$X_1X_2$	-	-	-0.4405**			
$X_1X_3$	-	-	-3.4569**			
$X_2X_3$	-	-	-1.5463**			
$X_1X_2X_3$	_	-	0.0438**			
e (intercept)	8.4565***	272.5611***	-1,361.0483**			
$R^2$	0.8869	0.6513	0.6989			
Adjusted R <sup>2</sup>	0.8862	0.6490	0.6944			
<i>F</i> -value	1,260.52***	283.47***	155.82***			

Table 2 Parameter estimation, r square, and F-value of multiple regression.

Note:

The asterisks near the coefficient value indicates significance at \*\*\*(P < 0.001), \*\*(P < 0.01), \*(P < 0.05). "-" represent the variable was dropped in the final model. X1: max daily temperature (°C); X2: relative humidity (%); X3: duration days (d); X<sub>4</sub>: value of each cultivar under controlled conditions.

#### Head rice rate

The head rice rate of all cultivars was significantly affected by temperature and RH (Table 1). Durations also showed a significant detrimental effect on the head rice rate except in cultivar ZLY47. Interactive effects of temperature  $\times$  durations and RH  $\times$ durations were significant for the head rice rate among cultivars, except LY6. The head rice rate significantly decreased in cultivars at RH75% over temperature treatments, and the

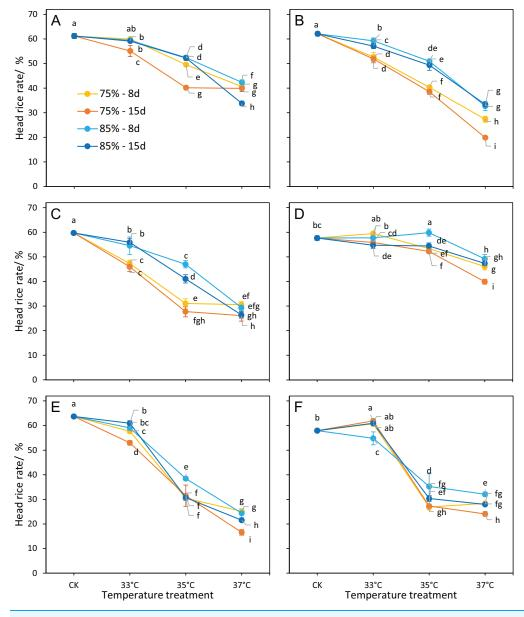
cultivar i	in each treatment.						
Cultivars	Temperature∕ °C	RH/ %	Duration days	MFV of grain weight	MFV of head rice rate	MFV of chalkiness	Mear
LY27	33	75	8	0.37	0.89	0.82	0.70
			15	0.26	0.79	0.63	0.56
		85	8	1.00	0.88	0.74	0.87
			15	0.66	0.87	0.73	0.75
	35	75	8	0.12	0.68	0.60	0.47
			15	0.29	0.49	0.49	0.42
		85	8	0.80	0.74	0.71	0.75
			15	0.29	0.74	0.75	0.59
	37	75	8	0.16	0.50	0.41	0.35
			15	0.07	0.49	0.40	0.32
		85	8	0.23	0.54	0.49	0.42
			15	0.19	0.36	0.32	0.29
LY6	33	75	8	0.57	0.73	0.63	0.64
			15	0.28	0.71	0.49	0.49
		85	8	0.68	0.86	0.74	0.76
			15	0.50	0.82	0.71	0.68
	35	75	8	0.35	0.48	0.48	0.44
			15	0.27	0.45	0.42	0.38
		85	8	0.55	0.69	0.66	0.64
			15	0.40	0.66	0.68	0.58
	37	75	8	0.40	0.22	0.37	0.33
			15	0.28	0.07	0.27	0.21
		85	8	0.52	0.33	0.43	0.43
			15	0.35	0.34	0.42	0.37
ZLY47	33	75	8	0.63	0.66	0.49	0.60
			15	0.49	0.63	0.38	0.50
		85	8	0.63	0.81	0.59	0.68
			15	0.81	0.84	0.57	0.74
	35	75	8	0.33	0.32	0.52	0.39
			15	0.31	0.25	0.38	0.31
		85	8	0.37	0.65	0.53	0.52
			15	0.40	0.53	0.47	0.47
	37	75	8	0.25	0.31	0.50	0.35
			15	0.08	0.22	0.40	0.24
		85	8	0.39	0.29	0.38	0.35
			15	0.25	0.23	0.38	0.28
R168	33	75	8	0.50	0.96	0.98	0.81
			15	0.41	0.88	0.89	0.73
		85	8	0.43	0.92	0.95	0.77
			15	0.51	0.85	0.92	0.76

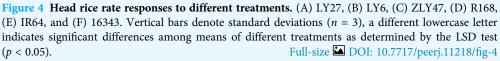
 Table 3
 Membership function values (MFVs) of grain weight, head rice rate, and chalkiness for each cultivar in each treatment.

Cultivars	Temperature/	RH/	Duration	MFV of	MFV of head	MFV of	Mean
Cultivars	°C	КП/ %	days	grain weight	rice rate	chalkiness	Wieal
	35	75	8	0.47	0.82	0.89	0.73
			15	0.38	0.80	0.93	0.70
		85	8	0.63	0.96	0.96	0.85
			15	0.41	0.85	0.92	0.73
	37	75	8	0.55	0.67	0.68	0.63
			15	0.18	0.53	0.71	0.47
		85	8	0.44	0.73	0.75	0.64
			15	0.32	0.70	0.78	0.60
IR64	33	75	8	0.55	0.80	0.96	0.77
			15	0.66	0.71	0.94	0.77
		85	8	0.76	0.83	1.00	0.86
			15	0.71	0.86	0.96	0.84
	35	75	8	0.37	0.27	0.74	0.46
			15	0.46	0.29	0.55	0.43
		85	8	0.63	0.43	0.80	0.62
			15	0.47	0.27	0.73	0.49
	37	75	8	0.38	0.17	0.61	0.39
			15	0.29	0.00	0.52	0.27
		85	8	0.47	0.15	0.67	0.43
			15	0.39	0.10	0.39	0.29
16343	33	75	8	0.72	0.97	0.76	0.82
			15	0.51	1.00	0.61	0.71
		85	8	0.82	0.85	0.78	0.82
			15	0.68	0.98	0.77	0.81
	35	75	8	0.19	0.25	0.39	0.28
			15	0.09	0.26	0.21	0.19
		85	8	0.44	0.43	0.65	0.51
			15	0.43	0.33	0.32	0.36
	37	75	8	0.06	0.28	0.11	0.15
			15	0.00	0.19	0.05	0.08
		85	8	0.29	0.36	0.53	0.39
			15	0.26	0.27	0.00	0.18

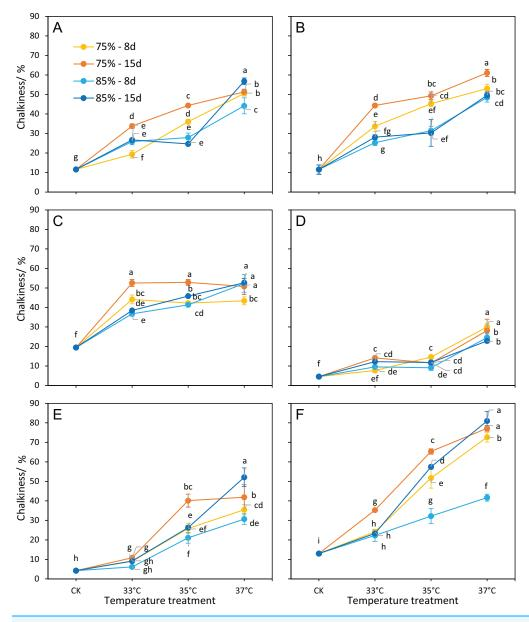
reduction was higher than that at RH85% over the same temperature treatments when compared to the control (Fig. 4). The difference in head rice rate between the two RH treatments (RH75% vs. RH85%) was greatest at 35 °C and lowest at 37 °C (Fig. 3), suggesting that RH has a pronounced effect on temperature-induced head rice loss at 35 °C. A pronounced difference was found at 33 °C only in cultivars whose head rice rate was dramatically decreased (LY6 and ZLY47, Fig. 4).

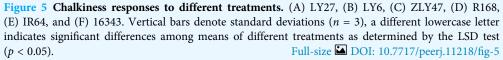
R168 was the most heat-tolerant in terms of head rice rate, except for the treatments of  $37 \text{ }^{\circ}\text{C} \times \text{RH}$  75%, with an MFV of >0.70 (Table 3). In addition, R168 showed a stable and





higher head rice rate than other cultivars, even at 37 °C (Fig. 4). The MFVs of head rice rate for 16343 was  $\geq$ 0.85 at 33 °C but dropped sharply at 35 °C in both humidity treatments (Table 3). For other cultivars, the temperature caused a sharp drop in response to RH. At RH 75% over temperature treatments, the temperature was 33 °C for LY6 and ZLY47, or 35 °C for LY27; under RH85%, the temperature was 35 °C for LY6 and ZLY47, or 37 °C for LY27.





#### Chalkiness

For all cultivars, the temperatures, RH, and the interaction of temperature  $\times$  RH had a significant effect on chalkiness (Table 1). The treatment durations had a significant effect on chalkiness for cultivars except 16,343. The majority of cultivars had higher levels of chalkiness at RH75% than at RH85%, even with the same temperature and duration treatment (Fig. 5). The difference in chalkiness between RH treatments (RH75% vs. RH85%) was most pronounced at 35 °C, followed by 33 °C (Fig. 3). However, the

difference was the smallest at 37 °C. Multiple regression analysis showed that chalkiness was higher when the temperature or durations increased (Table 2).

R168 and IR64 showed the highest MFVs of chalkiness in all treatments (Table 3). R168 also showed the smallest chalkiness difference between RHs (Fig 5). Compared to the control, the chalkiness of R168 sharply increased (more than 10%) only at 37 °C by the RH treatments; this was the case for IR64 at 35 °C and 37 °C, or for the remaining cultivars at all three temperature treatments (Fig. 5).

## DISCUSSION

An upward trend of long-term high-temperature stress coupled with decreased RH during rice grain filling in the Yangtze River basin may occur due to climate change (Guan et al., 2015; Tan & Shen, 2016; Zhang et al., 2018b). Although some studies have shown that hot, dry winds resulted in lower rice yield and a quality loss (Hiroshi et al., 2012; Wada et al., 2014), RH's sole effect remains unknown. Meteorological factors are interrelated under field conditions; for example, in the Yangtze Valley summer season, which falls between late July and mid-August, the high temperature is typically coupled with low RH, rainy or cloudy days come with high RH (Guo et al., 2016). Therefore, it is difficult to separate the effect of humidity on crop yield from the complex meteorological factors in a field experiment (Yoshida, 1981; Zhang, Zhang & Chen, 2017; Zhao & Fitzgerald, 2013). We used controlled environmental conditions to simulate three temperatures with two RH regimes to evaluate RH's effects from those of air temperatures on high temperatureinduced rice yield and quality loss during the grain-filling stage. Both temperature and RH showed pronounced effects on grain weight, head rice rate, and chalkiness; temperature × RH combination showed significantly interactive effects on grain weight and chalkiness (Table 1). Temperature treatments at RH75% significantly reduced grain weight, and the reduction was greater than that at RH85%. The same trend was also observed for grain quality loss. Our study is consistent with Wada et al. (2011), who found that grains were losing quality in dry, hot winds.

## The interaction effect of temperature and RH

During the flowering stage, panicle temperature rather than air temperature was curvilinearly related to spikelet fertility (*Weerakoon, Maruyama & Ohba, 2008*). Rice could homeostatically adjust panicle temperature via transpiration cooling for optimal growth. The air-panicle temperature difference was altered under different RH conditions (*Fukuoka, Yoshimoto & Hasegawa, 2012; Yoshimoto et al., 2011*). *Yan et al. (2008)* showed that at temperatures of 31.5–33.5 °C, the temperature difference between the air and panicle was about 2 °C under humid atmospheric conditions (~86% RH) or about 5 °C under a dry atmospheric condition (~48% RH). Rice panicles benefit from their transpiration cooling under heat stress at flowering (*Matsui et al., 2014*). However, our results showed decreased RH, coupled with a high temperature at the grain filling stage reduced grain weight and lowered grain quality. The benefit from the decreased RH by transpiration cooling may not be the only scenario of RH and temperature interaction.

Theoretically, there may be a balance between transpiration cooling and a water deficit in rice panicles exposed to heat. *Zhao & Fitzgerald (2013)* reported that a daily maximum temperature ranging from 30 °C to 33 °C and a lower RH led to higher head rice yield and lower chalkiness. Meanwhile, *Wada et al. (2011)* showed dry winds at day/night temperatures of 34/26 °C caused water deficiencies in panicles and restricted starch accumulation, which led to a decline in the quality of the rice. We found that decreased humidity coupled with temperature treatments caused grain weight reduction and quality loss. This effect was most pronounced at 35 °C, and to a lesser extent at 33 °C, and insignificant at 37 °C. This indicates that transpiration cooling may not be enough to compensate for the adverse effects of water deficit when rice is exposed to high-temperature stress (35 °C and 33 °C).

### Physiological mechanism of temperature and RH interaction

Water fluctuations for growth and transpiration are linearly superimposed (*Nonami & Hossain, 2010*), and the impaired ability of stomatal regulation of rice spikelets has a greater evaporative demand under high temperature (*Garrity, Vidal & O'Toole, 1986*), leaving the spikelets and grains at risk of water deficit (*Tanaka & Matsushima, 1971*). Water deficiency in the panicle caused by dry, hot winds was detrimental to rice grain weight and quality formation (*Hiroshi et al., 2012; Kang et al., 2003; Wada et al., 2011*). Low relative humidity may reduce the assimilation capacity of leaf photosynthesis (*Tanaka & Matsushima, 1971*). The normal maturing process of grains is dependent on a sufficient water supply (*Cochrane, Paterson & Gould, 2000; Ferrise, Bindi & Martre, 2015*). Thus, a higher temperature with lower humidity may induce high temperature-forced maturity.

Panicle water potential is temporarily reduced during periods of dry, hot wind stress (*Wada et al., 2011*). The osmotic adjustment of endosperm cells with increased transport was activated to maintain kernel growth, but starch biosynthesis was slowed (*Wada et al., 2014*). The vacuolar structures in the cytosol were preserved during maturity because of osmotic adjustments, resulting in ring-shaped chalkiness (*Hatakeyama et al., 2018*). High-temperature stress led to substantial solutes to be accumulated in endosperm cells by osmotic adjustment. This was accompanied by the partial inhibition of amyloplast development and the formation of protein bodies, which caused air spaces to remain in endosperm cells during grain dehydration, resulting in a chalky appearance (*Wada et al., 2019*). Similar mechanisms of starch synthesis restriction were found under high temperature effect on grain weight and quality loss.

The osmotic regulation ability of plants is closely related to the heat tolerance during the vegetative growth period (*An*, *Zhou & Liang*, 2014; *Jiang & Huang*, 2001; *Zhou et al.*, 2018; *Zou et al.*, 2016), and the study of *Wada et al.* (2014) suggests that this relationship is also applicable at the filling stage of rice. We speculate that the differences in variety performance in this study may be related to osmotic regulation, but further study is needed.

## Varietal differences under RH in combination with temperature treatments

A daily mean air temperature over 25 °C during the grain filling stage can cause a loss of quality in the rice grains (*Morita, Wada & Matsue, 2016*; *Wu, Chang & Lur, 2016*). However, the magnitude of heat stress-induced damage varied by genotype. *Cooper, Siebenmorgen & Counce (2008)* reported a reduction in grain quality in susceptible cultivars at nighttime temperatures of 20 °C, but this effect was not reflected in heat-tolerant cultivars at the nighttime temperature of 30 °C. We found that grain weight and quality traits did not change linearly with increasing temperatures and only changed dramatically at a certain temperature, with varied responses among different cultivars (Figs. 2, 4, and 5). This was similar to the response of spikelet fertility to high temperatures during flowering (*Jagadish, Craufurd & Wheeler, 2007*).

The identification of heat-tolerant rice germplasms (e.g., N22) may present opportunities to breed heat-tolerant rice at the flowering stage (González-Schain et al., 2015; Tetsuo & Shouichi, 1978). The mechanism leading to grain quality losses is more complex than the mechanism of heat-induced yield loss (Jagadish, Murty & Quick, 2015), which brings more challenges for screening and identifying tolerant varieties. Previous studies paid closer attention to temperatures in controlled environments when investigating rice heat tolerance at the grain filling stage (Chen et al., 2017; Shiraya et al., 2015; Tanamachi et al., 2016). We showed that changes in grain weight and quality are affected by interactions between temperature and humidity and found that humidity is important in evaluating varietal heat tolerance. We suggest that the effect of humidity should be considered in multi-variety tolerance screening and identification. The optimum combination of 35 °C by RH75% by 15 days should be recommended to screen for heat tolerance of rice. Our results bring attention to the detrimental interactive effects of high temperature and humidity on rice yield and quality and are of interest to breeders and agronomists to adjust breeding targets. R168, the most heat-tolerant cultivar used in this study, showed smaller differences in grain weight and quality between two RH regimes. This variety may be selected as a heat-tolerance variety to improve rice yield and quality under climate change.

## **CONCLUSION**

We found that decreased RH aggravated the detrimental effects of high temperature on grain weight and quality. These effects were the most pronounced at 35 °C, less pronounced at 33 °C, and were not significant at 37 °C. Heat tolerant cultivars were identified and determined to be less affected by the treatments.

## ACKNOWLEDGEMENTS

We thank Yizhi Bao, Xiangwen Li, and Qilin Mu for their technical assistance in the field management.

## **ADDITIONAL INFORMATION AND DECLARATIONS**

#### Funding

This work was funded by the National Key Research and Development Program of China (2016YFD0300108, 2018YFD0301306 and 2017YFD0301405), the State Key Laboratory of Hybrid Rice, and the Project Center of the Engineering Research Center of Ecology and Agricultural Use of Wetland, Ministry of Education, Yangtze University. The funders had no role in study design, data collection and analysis, decision to publish, or preparation of the manuscript.

### **Grant Disclosures**

The following grant information was disclosed by the authors: National Key Research and Development Program of China: 2016YFD0300108, 2018YFD0301306 and 2017YFD0301405. Engineering Research Center of Ecology and Agricultural Use of Wetland, Ministry of Education, Yangtze University.

#### **Competing Interests**

The authors declare that they have no competing interests.

#### Author Contributions

- Haoliang Yan conceived and designed the experiments, performed the experiments, analyzed the data, prepared figures and/or tables, authored or reviewed drafts of the paper, and approved the final draft.
- Chunhu Wang performed the experiments, analyzed the data, prepared figures and/or tables, and approved the final draft.
- Ke Liu analyzed the data, authored or reviewed drafts of the paper, and approved the final draft.
- Xiaohai Tian conceived and designed the experiments, authored or reviewed drafts of the paper, and approved the final draft.

#### **Data Availability**

The following information was supplied regarding data availability:

The raw data and R script used for statistical analysis and figure preparation are available as Supplemental Files.

### **Supplemental Information**

Supplemental information for this article can be found online at http://dx.doi.org/10.7717/ peerj.11218#supplemental-information.

## REFERENCES

Abayawickrama ASMT, Reinke RF, Fitzgerald MA, Harper JDI, Burrows GE. 2017. Influence of high daytime temperature during the grain filling stage on fissure formation in rice. *Journal of Cereal Science* 74:256–262 DOI 10.1016/j.jcs.2017.02.013.

- Ambardekar AA, Siebenmorgen TJ, Counce PA, Lanning SB, Mauromoustakos A. 2011. Impact of field-scale nighttime air temperatures during kernel development on rice milling quality. *Field Crops Research* **122(3)**:179–185 DOI 10.1016/j.fcr.2011.03.012.
- An Y, Zhou P, Liang J. 2014. Effects of exogenous application of abscisic acid on membrane stability, osmotic adjustment, photosynthesis and hormonal status of two lucerne (*Medicago sativa* L.) genotypes under high temperature stress and drought stress. Crop and Pasture Science 65(3):274–286 DOI 10.1071/CP13162.
- **Bao J. 2019.** 10—Rice milling quality. In: Bao J, ed. *Rice*. Fourth Edition. Cambridge: AACC International Press, 339–369.
- Byrne MP, O'Gorman PA. 2016. Understanding decreases in land relative humidity with global warming: conceptual model and GCM simulations. *Journal of Climate* 29(24):9045–9061 DOI 10.1175/JCLI-D-16-0351.1.
- Chakraborty B, Hazari S. 2017. Impact of climate change on yields of major agricultural crops in Tripura. *Indian Journal of Agricultural Research* 51(04):399–401 DOI 10.18805/ijare.v51i04.8432.
- Chen J, Tang L, Shi P, Yang B, Sun T, Cao W, Zhu Y. 2017. Effects of short-term high temperature on grain quality and starch granules of rice (*Oryza sativa* L.) at post-anthesis stage. *Protoplasma* 254(2):935–943 DOI 10.1007/s00709-016-1002-y.
- **Chen X, Min D, Yasir TA, Hu Y-G. 2012.** Evaluation of 14 morphological, yield-related and physiological traits as indicators of drought tolerance in Chinese winter bread wheat revealed by analysis of the membership function value of drought tolerance (MFVD). *Field Crops Research* **137**:195–201 DOI 10.1016/j.fcr.2012.09.008.
- Cochrane MP, Paterson L, Gould E. 2000. Changes in chalazal cell walls and in the peroxidase enzymes of the crease region during grain development in barley. *Journal of experimental botany* 51(344):507–520 DOI 10.1093/jexbot/51.344.507.
- Cooper NTW, Siebenmorgen TJ, Counce PA. 2008. Effects of nighttime temperature during kernel development on rice physicochemical properties. *Cereal Chemistry* 85(3):276–282 DOI 10.1094/CCHEM-85-3-0276.
- **Cooper NTW, Siebenmorgen TJ, Counce PA, Meullenet J-F. 2006.** Explaining rice milling quality variation using historical weather data analysis. *Cereal Chemistry* **83(4)**:447–450 DOI 10.1094/CC-83-0447.
- Dai A, Zhao T, Chen J. 2018. Climate change and drought: a precipitation and evaporation perspective. *Current Climate Change Reports* 4(3):301–312 DOI 10.1007/s40641-018-0101-6.
- **Thompson JF, Mutters RG. 2006.** Effect of weather and rice moisture at harvest on milling quality of california medium-grain rice. *Transactions of the ASABE* **49(2)**:435–440 DOI 10.13031/2013.20392.
- Ferrise R, Bindi M, Martre P. 2015. Grain filling duration and glutenin polymerization under variable nitrogen supply and environmental conditions for durum wheat. *Field Crops Research* 171:23–31 DOI 10.1016/j.fcr.2014.10.016.
- Fukuoka M, Yoshimoto M, Hasegawa T. 2012. Varietal range in transpiration conductance of flowering rice panicle and its impact on panicle temperature. *Plant Production Science* 15(4):258–264 DOI 10.1626/pps.15.258.
- **Garrity DP, Vidal ET, O'Toole JC. 1986.** Manipulating panicle transpiration resistance to increase rice spikelet fertility during flowering stage water stress. *Crop Science* **26(4)**:789–795 DOI 10.2135/cropsci1986.0011183X002600040034x.

- **Gong L, Xu C-Y, Chen D, Halldin S, Chen YD. 2006.** Sensitivity of the Penman-Monteith reference evapotranspiration to key climatic variables in the Changjiang (Yangtze River) basin. *Journal of Hydrology* **329(3–4)**:620–629 DOI 10.1016/j.jhydrol.2006.03.027.
- González-Schain N, Dreni L, Lawas LMF, Galbiati M, Colombo L, Heuer S, Jagadish KSV, Kater MM. 2015. Genome-wide transcriptome analysis during anthesis reveals new insights into the molecular basis of heat stress responses in tolerant and sensitive rice varieties. *Plant and Cell Physiology* 57(1):57–68 DOI 10.1093/pcp/pcv174.
- Guan Y, Zhang X, Zheng F, Wang B. 2015. Trends and variability of daily temperature extremes during 1960–2012 in the Yangtze River Basin, China. *Global and Planetary Change* 124(1–2):79–94 DOI 10.1016/j.gloplacha.2014.11.008.
- Guo W, Wang X, Sun J, Ding A, Zou J. 2016. Comparison of land-atmosphere interaction at different surface types in the mid- to lower reaches of the Yangtze River valley. *Atmospheric Chemistry and Physics* 16(15):9875–9890 DOI 10.5194/acp-16-9875-2016.
- Hakata M, Kuroda M, Miyashita T, Yamaguchi T, Kojima M, Sakakibara H, Mitsui T, Yamakawa H. 2012. Suppression of α-amylase genes improves quality of rice grain ripened under high temperature. *Plant Biotechnology Journal* **10**(**9**):1110–1117 DOI 10.1111/j.1467-7652.2012.00741.x.
- Hatakeyama Y, Masumoto-Kubo C, Nonami H, Morita S, Hiraoka K, Onda Y, Nakashima T, Nakano H, Wada H. 2018. Evidence for preservation of vacuolar compartments during foehn-induced chalky ring formation of *Oryza sativa* L. *Planta* 248(5):1263–1275 DOI 10.1007/s00425-018-2975-x.
- Hiroshi W, Hiroshi N, Yabuoshi Y, Fukuyo T, Atsushi M, Akio T, Kenichi W, Kazuo W, Tomohiko S, Yasuyuki W, Satoshi M. 2012. Mechanism for the formation of ring-shaped chalkiness in growing rice kernels under typhoon/foehn-induced dry wind condition and its practical applications. *Abstracts of Meeting of the CSSJ* 233:190–190 DOI 10.14829/jcsproc.233.0.190.0.
- Jagadish SVK, Craufurd PQ, Wheeler TR. 2007. High temperature stress and spikelet fertility in rice (*Oryza sativa* L.). *Journal of Experimental Botany* 58(7):1627–1635 DOI 10.1093/jxb/erm003.
- Jagadish SVK, Murty MVR, Quick WP. 2015. Rice responses to rising temperatures—challenges, perspectives and future directions. *Plant Cell and Environment* 38(9):1686–1698 DOI 10.1111/pce.12430.
- Jiang Y, Huang B. 2001. Osmotic adjustment and root growth associated with drought preconditioning-enhanced heat tolerance in kentucky bluegrass. *Crop Science* **41(4)**:1168–1173 DOI 10.2135/cropsci2001.4141168x.
- Kang D-J, Yeo U-S, Oh B-G, Kang J-H, Yang S-J, Ishii R, Lee I-J. 2003. Physiological studies on the foehn tolerance of rice. *Japanese Journal of Crop Science* 72(3):328–332 DOI 10.1626/jcs.72.328.
- Liu C, Yang Z, Hu Y-G. 2015. Drought resistance of wheat alien chromosome addition lines evaluated by membership function value based on multiple traits and drought resistance index of grain yield. *Field Crops Research* 179:103–112 DOI 10.1016/j.fcr.2015.04.016.
- Liu K, Deng J, Lu J, Wang X, Lu B, Tian X, Zhang Y. 2019. High nitrogen levels alleviate yield loss of super hybrid rice caused by high temperatures during the flowering stage. *Frontiers in Plant Science* 10:122 DOI 10.3389/fpls.2019.00357.
- Lyman NB, Jagadish KSV, Nalley LL, Dixon BL, Siebenmorgen T. 2013. Neglecting rice milling yield and quality underestimates economic losses from high-temperature stress. *PLOS ONE* 8(8):e72157 DOI 10.1371/journal.pone.0072157.

- Matsui T, Kobayasi K, Nakagawa H, Yoshimoto M, Hasegawa T, Reinke R, Angus J. 2014. Lower-than-expected floret sterility of rice under extremely hot conditions in a flood-irrigated field in New South Wales. *Australia Plant Production Science* 17(3):245–252 DOI 10.1626/pps.17.245.
- Morita S, Wada H, Matsue Y. 2016. Countermeasures for heat damage in rice grain quality under climate change. *Plant Production Science* 19(1):1–11 DOI 10.1080/1343943X.2015.1128114.
- Nonami H, Hossain MM. 2010. Superposition of the transpiration-induced water potential and the growth-induced water potential associated with expanding tomato leaves. *Environmental Control in Biology* **48(3)**:117–125 DOI 10.2525/ecb.48.117.
- **Orimoloye IR, Mazinyo SP, Nel W, Iortyom ET. 2018.** Assessing changes in climate variability observation and simulation of temperature and relative humidity: a case of east london, South Africa. *Research Journal of Environmental Sciences* **12(1)**:1–13 DOI 10.3923/rjes.2018.1.13.
- **Oya K, Yoshida T. 2008.** Effects of the period of the ventilation on occurrence of "Chalky Grains" in rice. *Japanese Journal of Crop Science* **77(4)**:434–442 DOI 10.1626/jcs.77.434.
- Peng S, Huang J, Sheehy JE, Laza RC, Visperas RM, Zhong X, Centeno GS, Khush GS, Cassman KG. 2004. Rice yields decline with higher night temperature from global warming. *Proceedings of the National Academy of Sciences of the United States of America* 101(27):9971–9975 DOI 10.1073/pnas.0403720101.
- Po-Chedley S, Zelinka M, Jeevanjee N, Santer BD. 2018. Climatological constraint on tropical relative humidity changes. AGU fall meeting abstracts. p A21H-2781. Available at https://agu. confex.com/agu/fm18/meetingapp.cgi/Paper/418395.
- Seck PA, Diagne A, Mohanty S, Wopereis MCS. 2012. Crops that feed the world 7: rice. *Food Security* 4(1):7–24 DOI 10.1007/s12571-012-0168-1.
- Shiraya T, Mori T, Maruyama T, Sasaki M, Takamatsu T, Oikawa K, Itoh K, Kaneko K, Ichikawa H, Mitsui T. 2015. Golgi/plastid-type manganese superoxide dismutase involved in heat-stress tolerance during grain filling of rice. *Plant Biotechnology Journal* 13(9):1251–1263 DOI 10.1111/pbi.12314.
- Stocker T, Qin D, Plattner G, Tignor M, Allen S, Boschung J, Nauels A, Xia Y. 2013. IPCC, 2013: summary for policymakers in climate change 2013: the physical science basis, contribution of working group I to the fifth assessment report of the intergovernmental panel on climate change. Cambridge, New York: Cambridge University Press.
- Tan S, Shen S. 2016. Distribution of rice heat stress in the lower yangtze region in recent 32 years. *Jiangsu Agricultural Sciences* 44:97–101 [In Chinese].
- Tanaka T, Matsushima S. 1971. Analysis of yield-determining process and its application to yield-prediction and culture improvement of lowland rice : CIII. On factors affecting the light-curves of carbon assimilation in rice plant communities. *Japanese Journal of Crop Science* 40(3):366–375 DOI 10.1626/jcs.40.366.
- Tanamachi K, Miyazaki M, Matsuo K, Suriyasak C, Tamada A, Matsuyama K, Iwaya-Inoue M, Ishibashi Y. 2016. Differential responses to high temperature during maturation in heat-stresstolerant cultivars of Japonicarice. *Plant Production Science* 19(2):300–308 DOI 10.1080/1343943X.2016.1140007.
- **Tetsuo S, Shouichi Y. 1978.** High temperature-induced sterility in indica rices at flowering. *Japanese Journal of Crop Science* **47(1)**:6–17 DOI 10.1626/jcs.47.6.
- Tian X, Matsui T, Li S, Yoshimoto M, Kobayasi K, Hasegawa T. 2010. Heat-Induced floret sterility of hybrid rice (*Oryza sativa* L.) cultivars under humid and low wind conditions in the field of Jianghan Basin. *China Plant Production Science* 13(3):243–251 DOI 10.1626/pps.13.243.

- Venables WN, Ripley BD, Venables WN. 2002. *Modern applied statistics with S.* New York: Springer.
- Wada H, Hatakeyama Y, Onda Y, Nonami H, Nakashima T, Erra-Balsells R, Morita S, Hiraoka K, Tanaka F, Nakano H. 2019. Multiple strategies for heat adaptation to prevent chalkiness in the rice endosperm. *Journal of Experimental Botany* 70(4):1299–1311 DOI 10.1093/jxb/ery427.
- Wada H, Masumoto-Kubo C, Gholipour Y, Nonami H, Tanaka F, Erra-Balsells R, Tsutsumi K, Hiraoka K, Morita S. 2014. Rice chalky ring formation caused by temporal reduction in starch biosynthesis during osmotic adjustment under foehn-induced dry wind. *PLOS ONE* 9(10):e110374 DOI 10.1371/journal.pone.0110374.
- Wada H, Nonami H, Yabuoshi Y, Maruyama A, Tanaka A, Wakamatsu K, Sumi T, Wakiyama Y, Ohuchida M, Morita S. 2011. Increased ring-shaped chalkiness and osmotic adjustment when growing rice grains under foehn-induced dry wind condition. *Crop Science* 51(4):1703–1715 DOI 10.2135/cropsci2010.08.0503.
- Weerakoon WMW, Maruyama A, Ohba K. 2008. Impact of humidity on temperature-induced grain sterility in rice (*Oryza sativa* L.). *Journal of Agronomy and Crop Science* **194(2)**:135–140 DOI 10.1111/j.1439-037X.2008.00293.x.
- Wu Y-C, Chang S-J, Lur H-S. 2016. Effects of field high temperature on grain yield and quality of a subtropical type japonica rice—Pon-Lai rice. *Plant Production Science* 19(1):145–153 DOI 10.1080/1343943X.2015.1128091.
- Yamakawa H, Hakata M. 2010. Atlas of rice grain filling-related metabolism under high temperature: Joint analysis of metabolome and transcriptome demonstrated inhibition of starch accumulation and induction of amino acid accumulation. *Plant and Cell Physiology* 51(5):795–809 DOI 10.1093/pcp/pcq034.
- Yamakawa H, Hirose T, Kuroda M, Yamaguchi T. 2007. Comprehensive expression profiling of rice grain filling-related genes under high temperature using DNA microarray. *Plant Physiology* 144(1):258–277 DOI 10.1104/pp.107.098665.
- Yan C, Ding Y-F, Liu Z-H, Wang Q-S, Li G-H, He Y, Wang S-H. 2008. Temperature difference between the air and organs of rice plant and its relation to spikelet fertility. *Agricultural Sciences in China* 7(6):678–685 DOI 10.1016/S1671-2927(08)60102-9.
- Yan H, Zhang B, Zhang Y, Chen X, Xiong H, Matsui T, Tian X. 2017. High temperature induced glume closure resulted in lower fertility in hybrid rice seed production. *Frontiers in Plant Science* 7:1960 DOI 10.3389/fpls.2016.01960.
- Yoshida S. 1981. *Fundamentals of rice crop science*. Los Baños: International Rice Research Institute.
- Yoshimoto M, Fukuoka M, Hasegawa T, Matsui T, Tian X, Vijayalakshmi C, Singh MP, Myint TT, Weerakoon W, Lafarge T. 2012. MINCERnet: a global research alliance to support the fight against heat stress in rice. *Journal of Agricultural Meteorology* 68(2):149–157 DOI 10.2480/agrmet.68.2.2.
- Yoshimoto M, Fukuoka M, Hasegawa T, Utsumi M, Ishigooka Y, Kuwagata T. 2011. Integrated micrometeorology model for panicle and temperature (IM2PACT) for rice heat stress studies under climate change. *Journal of Agricultural Meteorology* 67(4):233–247 DOI 10.2480/agrmet.67.4.8.
- Zadeh LA. 1965. Fuzzy sets. Information and Control 8(3):338–353 DOI 10.1016/S0019-9958(65)90241-X.

- Zakaria S, Matsuda T, Tajima S, Nitta Y. 2002. Effect of high temperature at ripening stage on the reserve accumulation in seed in some rice cultivars. *Plant Production Science* 5(2):160–168 DOI 10.1626/pps.5.160.
- Zhang CX, Feng BH, Chen TT, Fu WM, Li HB, Li GY, Jin QY, Tao LX, Fu GF. 2018a. Heat stress-reduced kernel weight in rice at anthesis is associated with impaired source-sink relationship and sugars allocation. *Environmental and Experimental Botany* **155(3)**:718–733 DOI 10.1016/j.envexpbot.2018.08.021.
- Zhang L, Yang B, Li S, Hou Y, Huang D. 2018b. Potential rice exposure to heat stress along the Yangtze River in China under RCP8.5 scenario. *Agricultural and Forest Meteorology* 248:185–196 DOI 10.1016/j.agrformet.2017.09.020.
- Zhang P, Zhang J, Chen M. 2017. Economic impacts of climate change on agriculture: The importance of additional climatic variables other than temperature and precipitation. *Journal of Environmental Economics and Management* 83(4):8–31 DOI 10.1016/j.jeem.2016.12.001.
- Zhao X, Fitzgerald M. 2013. Climate change: implications for the yield of edible rice. *PLOS ONE* 8(6):e66218 DOI 10.1371/journal.pone.0066218.
- **Zhou H, Yun P, He Y. 2019.** 11—Rice appearance quality. In: Bao J, ed. *Rice*. Fourth. Cambridge: AACC International Press, 371–383.
- **Zhou Z-H, Wang Y, Ye X-Y, Li Z-G. 2018.** Signaling molecule hydrogen sulfide improves seed germination and seedling growth of maize (Zea mays l.) under high temperature by inducing antioxidant system and osmolyte biosynthesis. *Frontiers in Plant Science* **9**:1288 DOI 10.3389/fpls.2018.01288.
- Zou M, Yuan L, Zhu S, Liu S, Ge J, Wang C. 2016. Response of osmotic adjustment and ascorbate-glutathione cycle to heat stress in a heat-sensitive and a heat-tolerant genotype of wucai (*Brassica campestris* L.). *Scientia Horticulturae* 211:87–94
   DOI 10.1016/j.scienta.2016.08.011.