Peer

Genome-wide analysis of growthregulating factors (GRFs) in *Triticum aestivum*

Wendi Huang¹, Yiqin He¹, Lei Yang¹, Chen Lu¹, Yongxing Zhu¹, Cai Sun², Dongfang Ma^{1,3} and Junliang Yin^{1,3}

¹ Engineering Research Center of Ecology and Agricultural Use of Wetland, Ministry of Education/Hubei Collaborative Innocation Center for Grain Industry/College of Agriculture, Yangtze University, Jingzhou, Hubei, China

² Plant Protection and Fruiter Technical Extension Station, Wanzhou District, Chongqing, China

³ Ministry of Agriculture Key Laboratory of Integrated Pest Management in Crops in Central China, Institute of Plant Protection and Soil Science, Hubei Academy of Agricultural Sciences, Wuhan, Hubei, China

ABSTRACT

The Growth-Regulating Factor (GRF) family encodes a type of plant-specific transcription factor (TF). GRF members play vital roles in plant development and stress response. Although GRF family genes have been investigated in a variety of plants, they remain largely unstudied in bread wheat (Triticum aestivum L.). The present study was conducted to comprehensively identify and characterize the T. aestivum GRF (TaGRF) gene family members. We identified 30 TaGRF genes, which were divided into four groups based on phylogenetic relationship. TaGRF members within the same subgroup shared similar motif composition and gene structure. Synteny analysis suggested that duplication was the dominant reason for family member expansion. Expression pattern profiling showed that most TaGRF genes were highly expressed in growing tissues, including shoot tip meristems, stigmas and ovaries, suggesting their key roles in wheat growth and development. Further qRT-PCR analysis revealed that all 14 tested TaGRFs were significantly differentially expressed in responding to drought or salt stresses, implying their additional involvement in stress tolerance of wheat. Our research lays a foundation for functional determination of TaGRFs, and will help to promote further scrutiny of their regulatory network in wheat development and stress response.

Submitted 6 April 2020 Accepted 14 December 2020 Published 19 January 2021

Corresponding author Dongfang Ma, madf@yangtzeu.edu.cn

Academic editor Gerard Lazo

Additional Information and Declarations can be found on page 18

DOI 10.7717/peerj.10701

Copyright 2021 Huang et al.

Distributed under Creative Commons CC-BY 4.0

OPEN ACCESS

Subjects Agricultural Science, Bioinformatics, Molecular Biology, Plant Science **Keywords** GRF, Gene expression, Abiotic stress, Growing development, qRT-PCR

INTRODUCTION

Growth-Regulating Factors (GRFs) are plant-specific transcription factors that play important roles in regulating plant growth and abiotic stress response (*Kim et al., 2012*; *Baucher et al., 2013*). The first GRF gene *OsGRF1* was identified from rice, where it was shown to play an essential role in regulating gibberellic acid (GA)-induced stem elongation (*Van der Knaap, Kim & Kende, 2000*). In recent years, with the development of reference genomes, many GRF genes have been identified and characterized from plant species at genome-wide levels (*Omidbakhshfard et al., 2015*). Protein sequence analysis has determined that there are two conserved domains, QLQ (Gln, Leu, Gln) and WRC (Trp, Arg, Cys), in the N-terminal region of the GRF protein (*Kim, Choi & Kende, 2003*). The QLQ domain serves as a protein-protein interaction feature which can interact with the GRF-interacting factor (GIF) (*Kim & Kende, 2004*). The WRC domain is mainly involved in DNA binding and consists of a functional nuclear localization signal and a DNA binding motif (zinc finger structure) (*Choi, Kim & Kende, 2004*). Unlike the conserved amino acid residues in the N-terminal region, the C-terminal region of GRF is variable, with some studies demonstrating that the C-terminal region has trans-activation activity (*Choi, Kim & Kende, 2004*; *Kim & Kende, 2004*; *Liu et al., 2014a*; *Liu et al., 2014b*). In addition, the C-terminal region may contain several low conservative motifs, such as TQL (Thr, Gln, Leu) and FFD (Phe, Phe, Asp) (*Zhang et al., 2008*).

Currently, the GRF transcription factors have been reported in Arabidopsis (Kim, Choi & Kende, 2003), rice (Choi, Kim & Kende, 2004), maize (Zhang et al., 2008), Chinese cabbage (Wang et al., 2014), soybean (Chen et al., 2019) and tea (Wu, Wang & Zhuang, 2017). In these plants, GRF genes are strongly expressed in tissues involved in active growth and development, such as stem tips, flower buds, and immature leaves, but weakly expressed in mature tissues or organs. They can participate in the early growth and development of plants and play an important regulatory role in the formation of plant tissues or organs, such as leaf development, stem elongation and root growth (Bazin et al., 2013; Kuijt et al., 2014; Wu et al., 2014). GRF genes have been reported as positive regulators of leaf size by promoting and/or maintaining the proliferation activity of leaf primordia cells (Horiguchi, Kim & Tsukava, 2005; Kim & Lee, 2006). For example, overexpression of AtGRF1, AtGRF2, and AtGRF5 resulted in larger than normal leaves in wild-type (WT) Arabidopsis, while the leaves of grf mutants, such as grf3 - 1, grf5 - 1, grf1 - 1/grf2, grf2/grf3, and grf1/2/3, were much smaller than the WT (Debernardi et al., 2014; Horiguchi, Kim & Tsukaya, 2005). GRF2 was found to enhance seed oil production in rapeseed (Brassica napus) by regulating cell number and plant photosynthesis (*Liu et al., 2012*). GRF TFs not only participate in plant growth and development, but also respond to certain abiotic stresses (Kim et al., 2012). In Arabidopsis, while under stress conditions AtGRF7 expression is inhibited to activate osmotic stress-responsive genes (*Kim et al.*, 2012). Functional classification of the AtGRF1 and AtGRF3 downstream genes suggests that most target genes are involved in defense responses and disease resistance processes (Liu et al., 2014a; Liu et al., 2014b).

Although bread wheat is one of the world's most important food crops, accounting for more than half of total human consumption (*Ma et al., 2016; Sun et al., 2019; Yin et al., 2018a*), its production is seriously threatened by biotic and abiotic stress factors, including drought, salinity, and extreme temperatures (*Yin et al., 2019; Zhu et al., 2015; Zhu et al., 2019a*). Although genome-wide analyses of GRF transcription factors have been performed to a number of plant species, including *Arabidopsis* (*Kim, Choi & Kende, 2003*), rice (*Choi, Kim & Kende, 2004*), maize (*Zhang et al., 2008*), Chinese cabbage (*Wang et al., 2014*), soybean (*Chen et al., 2019*) and tea (*Wu, Wang & Zhuang, 2017*), genome-wide identification and characterization have not yet been conducted to common wheat GRF (TaGRF) family members.

In this study, bioinformatics methods were used to systematically analyze the TaGRF TFs, including sequence characteristics, chromosome distribution, phylogenetic relationship,

gene structure, and conserved motif and domain prediction. In total, 30 TaGRFs were identified from the wheat genome. On this basis, the gene expression patterns of wheat GRF were analyzed based on RNA-seq data from different wheat tissues. The expression patterns of *TaGRFs* under drought and salt stresses were also analyzed by qRT-PCR.

MATERIAL AND METHODS

Identification of GRF genes in *T. aestivum*, *T. urartu*, *T. dicoccoides* and *Ae. tauschii*

Genome-wide data for *Triticum aestivum* (IWGSC v1.1), *Triticum urartu* (v1.43), *Triticum dicoccum* (v1.0.43), and *Aegilops tauschii* (v4.0.43) were downloaded from Ensembl Plants database (http://plants.ensembl.org/index.html). First, the Hidden Markov Model (HMM) of WRC (PF08879) and QLQ (PF08880) domains were obtained from PFAM (http://pfam.xfam.org/) and used as query sequences for HMMER3.0 (http://hmmer.org/download.html) searching (*e*-value $\leq 1e^{-10}$). Second, download of known GRF protein sequence were used as query sequences, including 9 GRFs from *Arabidopsis* (*Berardini et al.*, 2015), 14 GRFs from *Zea mays* (*Andorf et al.*, 2015), and 12 GRFs from *Oryza sativa* (*Ouyang et al.*, 2006). They were then used as query sequences for BLASTp searching the wheat database. The first uncurated protein sequence list was genereted by e-values lower than 1×10^{-10} . Next, we combined the results and deleted the redundant sequences. Finally, predicted proteins were considered as GRFs only if they contained QLQ and WRC conserved domains verified by NCBI CDD (https://www.ncbi.nlm.nih.gov/Structure/cdd/wrpsb.cgi) and SMART (http://smart.embl-heidelberg.de/) (*Letunic & Bork*, 2017).

Characterization of TaGRFs proteins

ExPASy server10 (https://web.expasy.org/compute_pi/) was used to predict the amino acid length, molecular weight (MW), isoelectric point (pI), stability, and grand average of hydropathicity (GRAVY) for TaGRFs proteins (*Li et al., 2018*); and subcellular localization prediction was carried out by Plant-mPLoc (http://www.csbio.sjtu.edu.cn/bioinf/plant-multi/) (*Chou & Shen, 2010*).

Chromosomal location and gene duplication of TaGRFs

The wheat genome GFF3 gene annotation file was from the wheat database IWGSC v1.1 (https://wheat-urgi.versailles.inra.fr/Seq-Repository/Assemblies). Gene structure annotations of *TaGRFs* were extracted from the GFF3 file. The start and end location information of the *TaGRFs* in the corresponding chromosomes was used to draw the physical map by the software MapInspect (*Fang et al., 2019*). The orthologous genes from wheat and its subgenome donor were identified by the common tool "all against all BLAST search". The cutoff values (e-value <10⁻¹⁰, identity >80%) were used to assure the reliability of the orthologues. Then we used Multiple Collinearity Scan toolkit (MCScanX) to depict their homology relationships (*Wang et al., 2012*). Synteny diagrams were generated using the R package "circlize". Gene duplication events were divided into tandem duplication events and segmental duplication events. Tandem duplication events were determined

by the following evaluation criteria: (1) length of the aligned sequence >80% but of each sequence, (2) identity >80%, (3) threshold $\leq 10^{-10}$, (4) only one duplication can be recognised when genes are tightly linked; and (5) intergenic distance is less than 25 kb. When genes passed the criteria for (1), (2), and (3), but were on a different chromosome, they were deemed to be segmental duplications (*Fang et al., 2020*; *Jiang et al., 2020*).

Analysis of TaGRFs gene structures and motifs

According to the *TaGRFs* annotation information, GSDS2.0 (http://gsds.gao-lab.org/Gsds_ about.php) was used to produce *TaGRFs* genetic structure (*Hu et al.*, 2017). The MEME v4.9.1 (http://meme-suite.org/) was used to identify conserved TaGRF protein motifs (*Zheng et al.*, 2017). The trained parameters were applied as follows: each sequence may contain any number of nonoverlapping occurrences of each motif, up to 20 different motifs, and a motif width range of 6 to 50 amino acids (aa). These motif patterns were drawn using TBtools software (*Chen et al.*, 2020). The annotations of those predicted motifs were analyzed by SMART (http://coot.embl-heidelberg.de/SMART/) (*Letunic & Bork*, 2017). Multiple amino acid sequences were aligned using DNAMAN6.0 (Lynnon Biosoft).

Phylogenetic analyses of TaGRFs

The 99 protein sequences (9 AtGRFs, 12 OsGRFs, 14 ZmGRFs, 30 TaGRFs, 6 TuGRFs, 10 AeGRFs, and 18 TdGRFs) were conducted multiple comparisons by using ClustalW2 software (*Thompson, Higgins & Gibson, 1994*). Then, the phylogenetic relationships were inferred using the Neighbor-Joining (NJ) method with bootstrap analysis for 1,000 repetitions by MEGA7.0 (*Kumar, Stecher & Tamura, 2016*). Finally, the midpoint rooted base tree was drawn using Interactive Tree of Life (IToL, v4, http://itol.embl.de) (*Letunic & Bork, 2019*).

Cis-acting elements analysis of TaGRFs

The PlantCARE (http://bioinformatics.psb.ugent.be/webtools/plantcare/html/) was used to predict *cis*-acting elements in the regions 1,500 bp upstream of 30 *TaGRFs* start codons (*Lescot et al., 2002*). The predicted results were organized and displayed by the R package "pheatmap" (*Jiang et al., 2019; Zhu et al., 2019b*).

Gene Ontology annotation in TaGRF family genes

The functional annotation of GRF sequences and the analysis of annotation data were performed using Blast2GO (http://www.blast2go.com) (*Conesa et al., 2005*). The full-length amino acid sequence of the TaGRF proteins were uploaded to the original program, drawn and annotated. The program provides the output defining three categories of GO classification namely biological processes, cellular components, and molecular functions.

Multiple conditional transcriptome analysis of TaGRFs

The multiple transcriptome data were downloaded from the Wheat Expression Browser (http://www.wheat-expression.com/) (*Ramírez-González et al., 2018*); and the heat maps of *TaGRFs* were generated using the R package "pheatmap".

Growth and stress treatment of wheat seedlings

Seeds of Emai 170 (a hexaploid common wheat cultivars) were sterilized on the surface with 1% hydrogen peroxide, rinsed thoroughly with distilled water, and germinated in an incubator at 25 °C for 2 days (*He et al., 2020; Ma et al., 2016*). According to the reported method, the seedlings were transferred to 1/2 strength Hoagland nutrient solution and cultured in continuous ventilation (*Yin et al., 2019; Zhu, Gong & Yin, 2019*). After five days (when wheat seeding reached the stage of one heart and one leaf), 85.5 mM NaCl and 82.5 mM mannitol were applied to seedings. Every two days, 2 M KOH or 0.4 M H₂SO₄ was used to adjust the pH of culture solution to 6.0. During the application, the plants were grown at 16 h/8 h (day/night) and 25 °C. Leaves and roots were collected at 2 h, 4 h, 8 h, 12 h, 24 h, 96 h and 144 h after treatments. Three biological repeats are included for each treatment. Finally, the samples were immediately frozen with liquid nitrogen and stored at -80 °C.

RNA isolation and qRT-PCR analysis

According to the manufacturer's instructions, total RNA of samples were extracted by TRizol reagent (Invitrogen, USA) and cleansing DNA with DNaseI (TaKaRa, USA). The first cDNA was reverse-transcribed from RNA by RevertAid Reverse Transcriptase (Vazyme, China). Gene-specific primers were designed using Primer 5.0; and the ADP-ribosylation factor *Ta2291* (F: GCTCTCCAACAACATTGCCAAC, R: GCTTCTGCCTGTCACATACGC) was used as an internal reference gene for qRT-PCR analysis (*Paolacci et al., 2009*). The qRT-PCR reaction system and protocol were carried out as manufacturer's instructions for SYBR® (Vazyme, China). For each sample, settings included three technical replicates. Relative gene expression level was calculated using the $2^{-\Delta\Delta Ct}$ method (*Yin et al., 2018b*).

RESULTS

Identification and analysis of wheat GRF transcription factor gene family members

For identification of GRF TF genes in wheat, both BLAST and Hidden Markov Model (HMM) searches were performed. The 35 known GRF proteins (Table S1), including *Arabidopsis* (9), maize (14), rice (12) as the query sequences to conduct BLASTp against the wheat reference genome IWGSCv1.1. Using the HMM of WRC (PF08879) and QLQ (PF08880) domains were used as the query sequences for HMMER3.0 searching. The candidate proteins were verified by NCBI CDD and SMART Online Tools to determine that the TaGRF contained both WRC and QLQ domains. Finally, a total of 30 TaGRFs were identified from the wheat genome. We named wheat GRF genes (*TaGRFs*) according to the naming rule of *Schilling et al.* (2020); the corresponding gene IDs are shown in Table 1. Using the same method, we identified 6, 10, and 18 GRFs from *T. urartu, Ae. tauschii* and *T. dicoccoides*, respectively (Table S2). The deduced polypeptides ranged in length from 206 (TaGRF2-2A) to 611 (TaGRF4-4B) amino acids, with the predicted molecular weights ranging between 21.6 to 64.2 kDa. Their isoelectric points ranged from 4.72 (TaGRF1-2B) to 10.23 (TaGRF2-2A). Their instability parameters were between 41.46

 Table 1
 Protein features of GRFs in Triticum aestivum.

Name	Locus ID	Len	MW	PI	II	stability	GRAVY	Sub
TaGRF1-2A	TraesCS2A02G238700.1	319	34683.79	4.89	47.17	unstable	-0.492	Chloroplast. Cytoplasm. Nucleus.
TaGRF1-2B	TraesCS2B02G256600.1	258	27746.68	4.72	54.92	unstable	-0.736	Nucleus.
TaGRF1-2D	TraesCS2D02G246600.1	264	28182.2	4.76	55.93	unstable	-0.692	Nucleus.
TaGRF2-2A	TraesCS2A02G398300.1	206	21620.58	10.23	49.79	unstable	-0.269	Chloroplast. Nucleus.
TaGRF2-2B	TraesCS2B02G416300.1	227	24077.17	9.82	53.68	unstable	-0.479	Nucleus.
TaGRF2-2D	TraesCS2D02G395900.1	229	24221.3	9.57	49.91	unstable	-0.443	Nucleus.
TaGRF3-2A	TraesCS2A02G435100.1	384	42326.85	6.76	61.22	unstable	-0.623	Nucleus.
TaGRF3-2B	TraesCS2B02G458400.1	387	42454.97	7.01	61.92	unstable	-0.621	Nucleus.
TaGRF3-2D	TraesCS2D02G435200.1	391	42780.33	7.04	60.85	unstable	-0.62	Nucleus.
TaGRF4-4A	TraesCS4A02G255000.1	607	63953.28	6.87	51.64	unstable	-0.416	Nucleus.
TaGRF4-4B	TraesCS4B02G060000.1	611	64277.53	6.72	51.31	unstable	-0.423	Nucleus.
TaGRF4-4D	TraesCS4D02G059600.1	578	61162.1	6.58	53.81	unstable	-0.45	Nucleus.
TaGRF5-4A	TraesCS4A02G291500.1	408	45327.7	9	61.39	unstable	-0.842	Nucleus.
TaGRF5-4D	TraesCS4D02G020300.1	415	45994.94	8.82	62.06	unstable	-0.794	Nucleus.
TaGRF6-4A	TraesCS4A02G434900.1	371	39941.33	8.5	61.23	unstable	-0.726	Nucleus.
TaGRF7-6A	TraesCS6A02G174800.1	315	33604.85	8.12	41.46	unstable	-0.35	Nucleus.
TaGRF8-6A	TraesCS6A02G257600.1	212	22597.56	9.54	52.41	unstable	-0.384	Nucleus.
TaGRF8-6B	TraesCS6B02G267500.1	211	22347.22	9.64	53.2	unstable	-0.382	Nucleus.
TaGRF8-6D	TraesCS6D02G238900.1	215	22750.77	9.9	55.13	unstable	-0.36	Nucleus.
TaGRF9-6A	TraesCS6A02G269600.1	408	43457.29	7.65	65.49	unstable	-0.579	Nucleus.
TaGRF9-6B	TraesCS6B02G296900.1	406	43435.28	8.46	64.46	unstable	-0.571	Nucleus.
TaGRF9-6D	TraesCS6D02G245300.1	409	43620.48	8.16	64.18	unstable	-0.559	Nucleus.
TaGRF10-6A	TraesCS6A02G335900.1	409	44786.45	7.22	51.42	unstable	-0.833	Nucleus.
TaGRF10-6B	TraesCS6B02G366700.1	410	44724.4	7.21	51.02	unstable	-0.821	Nucleus.
TaGRF10-6D	TraesCS6D02G315700.1	414	45263.95	7.24	51.94	unstable	-0.835	Nucleus.
TaGRF11-7A	TraesCS7A02G049100.1	370	40161.6	8.78	59.57	unstable	-0.762	Nucleus.
TaGRF11-7D	TraesCS7D02G044200.1	368	39895.24	8.57	58.69	unstable	-0.75	Nucleus.
TaGRF12-7A	TraesCS7A02G165600.1	309	34214.05	8.55	65.62	unstable	-0.841	Nucleus.
TaGRF12-7B	TraesCS7B02G070200.1	316	34886.68	8.55	66.25	unstable	-0.882	Nucleus.
TaGRF12-7D	TraesCS7D02G166400.1	320	35405.24	8.26	63.68	unstable	-0.882	Nucleus.

Notes.

Len, Lengths (aa); MW, molecular weight (kD); pI, Isoelectric point; II, instability index; GRAVY, Grand average of hydropathicit; Sub, Subcellular localization.

(TaGRF7-6A) to 66.25 (TaGRF12-7B). Their average hydrophilicity coefficient ranged from 0.269 (TaGRF2-2A) to 0.882 (TaGRF12-7B) (Table 1). Subcellular localization predictions showed that all GRF proteins except TaGRF1-2A and TaGRF2-2A were localized only in the nucleus, while TaGRF1-2A was located in the chloroplast, cytoplasm and nucleus, and TaGRF2-2A was located in the chloroplast and nucleus.

According to the phylogenetic relationships (Fig. 1), the 30 TaGRFs could be divided into four sub-categories (Group I to IV). Group I consisted of a single member, *TaGRF7-6A*. Group II included *TaGRF1-2A*, *TaGRF2-2A*, *TaGRF1-2B*, *TaGRF2-2B*, *TaGRF1-2D*,

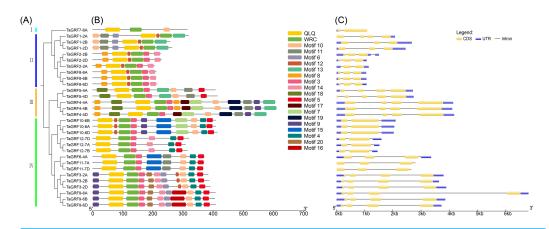


Figure 1 Gene structure and motif analysis of *TaGRF*. (A) The phylogenetic tree of TaGRF. This tree consists of 1,000 bootstraps created by the Neighbor-Joining (NJ) method in MEGA7. (B) The motif of TaGRF was identified by MEME. MAST was used to display patterns. Each pattern is represented by a specific color. A red dot indicates a motif associated with a functional domain. (C) Exon-intron structure of *TaGRF*. Exon-intron structure analysis was performed using GSDS. The length of exons and introns is shown proportionally. Uuntranslated regions (UTR) are represented by blue boxes, exons are indicated by yellow boxes, and introns are indicated by black lines.

Full-size 🖾 DOI: 10.7717/peerj.10701/fig-1

TaGRF2-2D, *TaGRF8-6A*, *TaGRF8-6B*, and *TaGRF8-6D*. Group III consisted of *TaGRF4-4A*, *TaGRF5-4A*, *TaGRF4-4B*, *TaGRF5-4D*, and *TaGRF4-4D*. The remaining *TaGRF* genes were classified in Group IV.

The *TaGRF* gene structure map showed that all wheat GRF gene members contain 1 to 4 introns, with the majority having 2 to 3 introns (Fig. 1, and Table S3). There were 2 to 5 exons, with most *TaGRF* having 2 to 4 exons. The exon number of *TaGRF* genes within same group were relatively consistent.

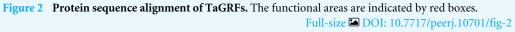
Conservative motif analysis indicated that TaGRF protein domains are highly conserved among the 30 members. Each member contains only two structural domains: WRC (Motif 1) and QLQ (Motif 2) (Fig. 1). Lengths and the most matching sequences of 20 motifs were shown in Table S4.

In order to further analyze the conservation degree of QLQ and WRC domains in TaGRFs, we performed multiple sequence alignment of these two domains. The results indicate that, as highlighted in Fig. 1, the QLQ and WRC motifs are highly conserved. The N-terminal QLQ motif was conserved with one Leu and two Gln in all the TaGRF proteins. The WRC motif was also highly conserved with one Trp, Arg, and Cys in each of the TaGRF proteins. A zinc finger motif (CCCH) was also found within the WRC domain in all TaGRF proteins (Fig. 2).

Chromosome localization of wheat TaGRF genes

Based on the GFF3 genome reference files, the chromosome map of *TaGRF* genes was generated using MapInspect software (Fig. 3, and Table S3). The three sub-genomes A, B, and D contained 15, 11, and 10 *TaGRFs*, respectively. But the *TaGRFs* are not uniformly distributed among chromosomes (chromosome 2, 9; chromosome 4, 6; chromosome 6,

	QLQ	
TaGRF1-2A TaGRF1-2B	FKHGKSDLFIVMLAFLNTDDAQNIRFWVYHCFAVIVVFMYKAELSV <mark>A</mark> TAALQEEMRALFASVPEGAGAST <mark>HALQLGFEQG</mark> FRVHQYMAARVFV AFCEEMRALLASVPEGAGASTHALQLGFEQGFRVHQYMAARVFVP	190 129
TaGRF1-2B TaGRF1-2D	AFÇEEMRALLASVFEGAGAS <mark>FUAL</mark> LICELECC RVNCYMAARVFV P	129
TaGRF2-2A	ARQ LEEMALLAS VP EGAGAS DAA CLUB LOC HAVILTMAAK VPS AAATAALQEEMAKLAS VP EGAGAS DAA CLUB LOC HAVILTMAK VPS VGG. SSSDSGRGDAEASA ATRPSALTR VCG CE ERG LINKY FAANAPYP	74
TaGRF2-2B	VGG.SSSDSGRGDAEASA ATRESAL FICKOTTER TITYFAANAEVE	95
TaGRF2-2D		97
TaGRF3-2A	ERAQQQQQQ.HAMSGAR.WAARFATTA.QTEFEQ.LIYKYIYAGYPP ETAHQQQQQQ.HAMSGAR.WAARFATTA.QTEFEQ.LIYKYIYAGYPP ETAHQQQQQ.HAMSGAR.WAARFATTA.QTEFEQ.LIYKYIYAGYPP ERAQQQQQ.HAMSGAR.WAARFATTA.QTEFEQ.LIYKYIYAGYPP SSSQQPPSCPS.ARAAAQAALFIYYEFASCLLISKYISASIGGAMARVAGFTP.QMSTEFE.LIYKYIYA	85
TaGRF3-2B	ETAHQQQQQ.HTMSGARWAAR.PATE <mark>TAA QYEFTEQQ LII</mark> KYIVAGYEVE	83
TaGRF3-2D		83
TaGRF4-4A	SSSQQPPSCPSAAAAAQAALPLYYGTPASCLGLSSVSLSASIQGAMARVRGP <mark>THP.QWMETEHO.LIYKYLAANIAV</mark> SSSQ.PPSCPSS	172 175
TaGRF4-4B TaGRF4-4D	SSSQ.PASCPSRAPAARQAALPLYIGIPASCSGLSSVSLSASIQNAMARVRGPHPS,UMMSPHP,LIMKILAANIAVP SSSQ.PASCPS	1/5
TaGRF5-4A	KAAAAHOPPSGMDFGRSNEORLILARSKMFTTP GWMTTEHOLITYKYLNAKAPTP	103
TaGRF5-4D	KAAAAHQFFSGMDFGRSNEQRLILARSKMFTP, CMMSTEH, LIYKYINARAPIP KAAAF, PSSGMDFGRSNEQRLILARSKMFTP, CMMSTEHC, LIYKYINAKAPIP YGQQQQQQ, MQMQMQR, GAGP, VSTP, CMASTEQ, LIYKYIMAGVPV	110
TaGRF6-4A	YGQQQQQQMQMQMQRGAGFV <mark>FTF</mark> Q <mark>Q.LIYKYLMAGVFV</mark> P	60
TaGRF7-6A	AAGG	72
TaGRF8-6A	LGGDSRGEQQAFEARAAAKSALOFI GQQDUEHQ ILIYRYFAAGAPVP	91
TaGRF8-6B TaGRF8-6D	LGGDSRGEQQAFEARAAA AAAKSAI TELQQQEI EHQILINRYEAAGAFYE LGGDSRGEQQAFOARAAA AAAKSAI TELQQQEI EHQILINRYEAAGAFYE	94 94
TaGRF9-6A	.NGGMGEEAPMDG.RWMAR.PVPFHALCYDEIA LLYKYIVAGVPP	85
TaGRE9-6B	NGCMGEEAR MAG.R WMAR. FAFFMA. CYEEJEHC. LITRYLVAGVEVE	82
TaGRF9-6D	NGCMCEEAR, MDC.R. WMAR, PVPETAL CYPETER, TTYRYLVACVPVP	84
TaGRF10-6A		47
TaGRF10-6B	AGAGGVGAGGGRCPETATOWCETEHOLLINKYMASGVPIP	47
TaGRF10-6D	ACAGGVGA	47
TaGRF11-7A	YGCQCQCQQQMQMQMQRC.GAGPVFAP.GAAFFECG.LIYKYIMAGVPVP	63
TaGRF11-7D TaGRF12-7A	YGGQQQQQQMQMQMQMQMQMQR.GAGE. VYTELQMAETEQLIINYYIMAGYEYE YGQQQQQQ.MQMQMQR.GAEF.VYTELQMAETEQLIINYYIMAGYEYE GGGGG.RCLERA.CMEETERGLIINYYIMAGSQNE GGGGGG.G.GRCLERA.CMEETERGLIINYYMAAGSQNE	60 40
TaGRF12-7B		42
TaGRF12-7D		41
TaGRF1-2A	CWRCCH THEVEFINKSVIG	
		271
TaGRF1-2B TaGRF1-2D	TH <mark>PVFFI</mark> WKSVIGASSEGAQNYFTIM <mark>G</mark> LATICIDFGKSFEFEFGIKCRRTDGKKWRCWRKTIPNEXYCERHMHRGRAR PVQV	210
	TH <mark>UVFPINKS</mark> VIGASSEGAQNYFTINGLATICLDFGKSPEPEPGIGRTDGKKNRGWRKTIPNEXYOER HEGRKRPVQV TH ^I VFPINKSVIGASSEGAQNYFTINGLATICLDFGKSPEPEPGIGRTDGKKNRGWRKTIPNEXYOER HEGRKRPVQV VHVIJFNKSVAASSEGAUNYFTINGLATICLDFGKSPEPEPDIGRTDGKKNRGWRKTIPNEXYOER HEGRSARA	
TaGRF1-2D	TH <mark>UVFPINKS</mark> VIGASSEGAQNYFTINGLATICLDFGKSPEPEPGIGRTDGKKNRGWRKTIPNEXYOER HEGRKRPVQV TH ^I VFPINKSVIGASSEGAQNYFTINGLATICLDFGKSPEPEPGIGRTDGKKNRGWRKTIPNEXYOER HEGRKRPVQV VHVIJFNKSVAASSEGAUNYFTINGLATICLDFGKSPEPEPDIGRTDGKKNRGWRKTIPNEXYOER HEGRSARA	210 216
TaGRF1-2D TaGRF2-2A TaGRF2-2B TaGRF2-2D	THIVFPIWKSVTGASSEGAQNYFTIMGLATICLDFGKSPEPEPGICGRTDGKKWRGWRKTIPNEXYCERHHEGRKEPVQV THIVFPIWKSVTGASSEGAQNYFTIMGLATICLDFGKSPEPEPGICGRTDGKKWRGWRKTIPNEXYCERHHEGRKEPVQV VHIVLPIWKSVAASSSAPQRFFSLAGLGSNCYDHRSSMEPEPDICGRTDGKKWRGSRGVVPGHYCERHFRGRGARKP VHIVLPIWKSVAASSSAPQRFFSLAGLGSNCYDHRSSMEPEPDICGRTDGKKWRGSRGVVPGHYCERFVHGRGRARKP VHIVLPIWKSVAASSSAPQRFFSLAGLGSNCYDHRSSMEPEPDICGRTDGKKWRGSRGVVPGHYCERFFLGRGRARKP	210 216 154 175 177
TaGRF1-2D TaGRF2-2A TaGRF2-2B TaGRF2-2D TaGRF3-2A	THIVFPINKSVTGASSEGAQNYFTLMCLATLCLDFGKSPEFEFGICFRTDGKKNRCWRKTIPNEYYCER HRGRKBEVQV THIVFPIWKSVTGASSEGAQNYFTLMCLATLCLDFGKSPEFEFGICFRTDGKKNRCWRKTIPNEYYCER HRGRKBEVQV VHIVIFWKSVAASSSAPQRFFSLGICSKVTDHRSMFEFEDICFRTDGKKNRCSGRVMPGRYCER HRGRGARKF VHIVLFINKSVAASSSAPQRFFSLGICSKVTDHRSMFEFEDICFRTDGKKNRCSGRVMPGRYCER VRGRGARKF VHIVLFINKSVAASSSAPQRFFSLGICSKVTDHRSMFEFEDICFRTDGKKNRCSGRVMPGRYCER VRGRGARKF VHIVLFINKSVAASSSAPQRFFSLGICSKVTDHRSMFEFEDICFRTDGKKNRCSGRVMPGRYCER VRGRGARKF VHIVLFINKSVAASSSAPQRFFSLGICSKVTDHRSMFEFEDICFRTDGKKNRCSGRVPGRYCER VRGRGARKF SASSAFGRFSGRGARKF	210 216 154 175 177 161
TaGRF1-2D TaGRF2-2A TaGRF2-2B TaGRF2-2D TaGRF3-2A TaGRF3-2B	THEVEPTWKSVTGASSEGAQNYFTIMGLATICLDFGKSPEPEPGNGRRTDGKKWRGWRKTIPNEXYOER HERGRKRVQV THEVEPTWKSVTGASSEGAQNYFTIMGLATICLDFGKSPEPEPGNGRTDGKKWRGWRKTIPNEXYOER HERGRKRVQV VHUVLPTWKSVAASSSAPQRFPSLAGLGSNCYD.HRSMEPEPDNGRTDGKKWRGSGGVVPGEKYOER VERGSARKP VHUVLPTWKSVAASSSAPQRFPSLAGLGSNCYD.HRSMEPEPDNGRTDGKKWRGSGGVVPGEKYOER VERGSGARKP VHUVLPTWKSVAASSSAPQRFPSLAGLGSNCYD.HRSMEPEPDNGRTDGKKWRGSGGVVPGEKYOER VERGSGARKP VHUVLPTWKSVAASSSAPQRFPSLAGLGSNCYD.HRSMEPEPDNGRTDGKKWRGSGGVVPGEKYOER VERGSGARKP DILLPTRGG.FDSLASSFYHH.HALGYGSYFGK.KLDPEPGNGRTDGKKWRGSKEAAQDSKYOER VERGWRSKRSSKE PDLLPTRGC.FDSLASSFYHH.HALGYGSYFGK.KLDPEPGNGRTDGKKWRGSKEAAQDSKYOER HERGRWSSKE	210 216 154 175 177 161 159
TaGRF1-2D TaGRF2-2A TaGRF2-2B TaGRF2-2D TaGRF3-2A TaGRF3-2B TaGRF3-2D	THUVEPINKSVTG. ASSEGAQNYFILKGLATLCLD. FGKSPEDEPGIGERTDCKKNRG WRKIIPNEYCER HRGRKGEVQV THUVEPINKSVTG. ASSEGAQNYFILMGLATLCLD. FGKSPEDEPGIGRTDGKKNRG KWKTIPNEYCER HRGRKGEVQV UHUVEPINKSVA. ASSSAPQRFESLGIGGKVTD. HRSSMEPEPIIGRTDGKKNRG GROVDGRYCER HRGRAGARK UHUVEPINKSVA. ASSSAPQRFESLGIGGKVTD. HRSSMEPEPIIGRTDGKKNRG SRGVDGRYCER HRGRAGARK UHUVEPINKSVA. ASSSAPQRFESLGIGGKVTD. HRSSMEPEPIIGRTDGKKNRG SRGVDGRYCER HRGRAGARK PDILEPING. FDSLASSFYHH.HALGYGSYFGK. KLDPEPGIGRTDGKKNRG SKEAAQDSYYCER HRGRNSRKE PDILEPING. FDSLASFYHH.HALGYGSYFGK. KLDPEPGIGRTDGKKNRG SKEAAQDSYYCER HRGRNSRKE PDILEPING. FDSLASFYHH.HALGYGSYFGK. KLDPEPGIGRTDGKKNRG SKEAAQDSYYCER HRGRNSRKE PDILEPING. FDSLASFYHH.HALGYGSYFGK. KLDPEPGIGRTDGKKNRG SKEAAQDSYYCER HRGRNSRKE SKEAAQDSYYCER HRGRNSRKE SKEAAGDSYYCER HRGRNSRKE SKEAAGDSYYCER HRGRNSRKE SKEAAGDSYYCER HRGRNSRKE SKEAAGDSYYCER HRGRNSRKE SKEAGDSYFGK. KLDPEPGIGRTDGKKNRG SKEAAGDSYYCER HRGRNSRKE SKEAGDSYFGK. SKEAGDSYFGK. SKEAGDSYFGK SKEAGDSYFGK SKEAGDSYCER HRGRNSRKE SKEAGDSYFGK. SKEAGDSYFGK SKEAFDSKFFGK SKEAGDSYFGK SKEAFDSKFFGK SKEAGDSYFGK SKEAGDSYFGK SKEAFDSKFFGKAFGKAGGKAGGSKFFGKAGSKFFGKAGGKAFGGKAF	210 216 154 175 177 161 159 159
TaGRF1-2D TaGRF2-2A TaGRF2-2B TaGRF3-2A TaGRF3-2B TaGRF3-2D TaGRF3-2D TaGRF3-4A	THUVFPINKSVTGASSEGAQNYPTIMCLATICLDFGKSPEFEFGNCFRTDGKKNRCWRKTIPNEYYCER HRGRKFPVQV THUVFPIWKSVTGASSEGAQNYPTIMCLATICLDFGKSPEFEFGNCFRTDGKKNRCWRKTIPNEYYCER HRGRKFPVQV VHUVFIWKSVAASSSAPQRFFSLAGLGSNCYDHRSMFEFEDIGFRTDGKKNRCGRGVMGGKYCER VHGGRGARKP VHUVFPIWKSVAASSSAPQRFFSLAGLGSNCYDHRSMFEFEDIGFRTDGKKNRCGRGVMGGKYCER VHGGGARKP PHUVFPIWKSVAASSSAPQRFFSLAGLGSNCYDHRSMFEFEDIGFRTDGKKNRCGRGVANGGKYCER VHGGGARKP DFLLFIRGFSLASFYHH.HALGYGSYFGKKLDPEFGIGFRTDGKKNRCGKEAQDSKYCER HRGRNGSRE PDLLFIRGFSLASFYHH.HALGYGSYFGKKLDPEFGIGFRTDGKKNRCGKEAQDSKYCER HRGRNGSRE PDLLFIRGFSLASFYHH.HALGYGSYFGKKLDPEFGIGFRTDGKKNRCGKEAQDSKYCER HRGRNGSRE PDLLFIRGFSLASFYHH.HALGYGSYFGKKLDPEFGIGFRTDGKKNRCGKEAQDSKYCER HRGRNGSRE PDLLFIRGFSLASFYHH.HALGYSSYFGKKLDPEFGIGFRTDGKKNRCGKEAQDSKYCER HRGRNGSRE PDLLFIRGFSLASFYHH.HALGYSSYFGKKLDPEFGIGFRTDGKKNRCGKEAQDSKYCER HRGRNGSRE PDLLFIRGFSLASFYHH.HALGYSSYFGKKLDPEFGIGFRTDGKKNRCGKEAQDSKYCER HRGRNGSRE PDLLFIRGFSLASFYHH.HALGYSSYFGKKLDPEFGIGFRTDGKKNRCGKEAQDSKYCER HRGRNGSRE	210 216 154 175 177 161 159 159 252
TaGRF1-2D TaGRF2-2A TaGRF2-2B TaGRF2-2D TaGRF3-2A TaGRF3-2B TaGRF3-2D	TH VFPINKSVTGASSEGAQNYFTIMCLATICLDFGKSPEPEPGICRRTDGKKNRGWRKTIPNEYYOER HEGRKRPVQV TH VFPINKSVTGASSEGAQNYFTIMCLATICLDFGKSPEPEPGICRTDGKKNRGWRKTIPNEYYOER HEGRKPVQV VH VLFINKSVAASSSAPQRFSLGGGSKCYDHSSMEPEPDICRTDGKKNRGSGVVPGENYOER VERGESARKP VH VLFINKSVAASSSAPQRFSLGGGSKCYDHSSMEPEPDICRTDGKKNRGSGVVPGENYOER VERGESARKP PD LLFIRGFDSLASFYHH.HALGYGSYFGKKLDPEPGICRTDGKKNRGSKEAAQDSXYOER HEGRNSSRP PD LLFIRGFDSLASFYHH.HALGYGSYFGKKLDPEFGICRTDGKKNRGSKEAAQDSXYOER HEGRNSSRP PD LLFIRGFDSLASFYHH.HALGYGSYFGKKLDPEFGICRTDGKKNRGSKEAAQDSXYOER HEGRNSSRP PD LLFIRGFDSLASFYHH.HALGYGSYFGKKLDPEFGICRTDGKKNRGSKEAAQDSXYOER HEGRNSSRP PD LLFIRGFDSLASFYHH.HALGYGSYFGKKLDPEFGICRTDGKKNRGSKEAAQDSXYOER HEGRNSSRP PD LLFIRGFDSLASFYHH.HALGYGSYFGKKLDPEFGICRTDGKKNRGSKEAAQDSXYOER HEGRNSSRP PD LLFIRGFDSLASFYHH.HALGYSSYFGKKLDPEFGICRTDGKKNRGSKEAAQDSXYOER HEGRNSSRP PD LLFIRGFDSLASFYHH.HALGYSSYFGKKLDPEFGICRTDGKKNRGSKEAAQDSXYOER HEGRNSSRP	210 216 154 175 177 161 159 159
TaGRF1-2D TaGRF2-2A TaGRF2-2B TaGRF3-2A TaGRF3-2A TaGRF3-2D TaGRF3-2D TaGRF4-4A TaGRF4-4B	TH VFPINKSVTGASSEGAQNYFTIMCLATICLDFGKSPEFEPGICSRTDGKKNRG WRKTIPNEYY CER HRGRKRFVQV THVFFINKSVTGASSEGAQNYFTIMCLATICLDFGKSPEFEPGICSRTDGKKNRG WRKTIPNEYY CER HRGRKFVQV VHVVFTVETWKSVAASSSAPQRFSLGLGSMCYDHRSMFEPEDICSRTDGKKNRG SRGVMPGHYY CER V ERF VHVVFTURSVAASSSAPQRFSLGLGSMCYDHRSMFEPEDICSRTDGKKNRG SRGVMPGHYY CER V FRG FDLLFIRGFGLSSRTYHH.HALGYGSYFGKKLDPEFGICSRTDGKKNRG SKEAAQDS YY CER HRGRNS SRF PDLLFIRGFDSLASRTYHH.HALGYGSYFGKKLDPEFGICSRTDGKKNRG SKEAAQDS YY CER HRGRNS SRF PDLLFIRGFDSLASRTYHH.HALGYGSYFGKKLDPEFGICSRTDGKKNRG SKEAAQDS YY CER HRGRNS SRF HTULFIRGFDSLASRTYHH.HALGYGSYFGKKLDPEFGICSRTDGKKNRG SKEAAQDS YY CER HRGRNS SRF HNLVYTRRSVTSLYPSAYFGSSTLGMCFFGLGYSGSADLEFGICSRTDGKKNRG SRDAVDC YY CER HRGRNS SRF HNLVYTRRSVTSLYPSAYFGSSTLGMCFFGLGSGSADLEFGICSRTDGKKNRG SRDAVADC YY CER HRGRNS SRF HNLSTFRSVTSLYPSAYFGSSTLGMCFFGLGSGSADLEFGICSRTDGKKNRG SRDAVADC YY CER HRGRNS SRF HNSTFRSVTSSYFSAFFGSSTLGMCFFGLGSGSADLEFGICSRTDGKKNRG SRDAVADC YY CER HRGRNS SRF HNSTFRSVTSSYFSAFFGSSTLGMCFFGLGSSADLEFGICSRTDGKKNRF YFGKNFFFGLGANFFGKRF HNSTFRSVT.	210 216 154 175 177 161 159 159 252 255
TaGRF1-2D TaGRF2-2B TaGRF2-2D TaGRF3-2A TaGRF3-2B TaGRF3-2B TaGRF3-2D TaGRF4-4B TaGRF4-4B TaGRF4-4D	TH VFPINKSVTGASSEGAQNYFTIMCLATICLDFGKSPEFEPGICSRTDGKKNRG WRKTIPNEYY CER HRGRKRFVQV THVFFINKSVTGASSEGAQNYFTIMCLATICLDFGKSPEFEPGICSRTDGKKNRG WRKTIPNEYY CER HRGRKFVQV VHVVFTVETWKSVAASSSAPQRFSLGLGSMCYDHRSMFEPEDICSRTDGKKNRG SRGVMPGHYY CER V ERF VHVVFTURSVAASSSAPQRFSLGLGSMCYDHRSMFEPEDICSRTDGKKNRG SRGVMPGHYY CER V FRG FDLLFIRGFGLSSRTYHH.HALGYGSYFGKKLDPEFGICSRTDGKKNRG SKEAAQDS YY CER HRGRNS SRF PDLLFIRGFDSLASRTYHH.HALGYGSYFGKKLDPEFGICSRTDGKKNRG SKEAAQDS YY CER HRGRNS SRF PDLLFIRGFDSLASRTYHH.HALGYGSYFGKKLDPEFGICSRTDGKKNRG SKEAAQDS YY CER HRGRNS SRF HTULFIRGFDSLASRTYHH.HALGYGSYFGKKLDPEFGICSRTDGKKNRG SKEAAQDS YY CER HRGRNS SRF HNLVYTRRSVTSLYPSAYFGSSTLGMCFFGLGYSGSADLEFGICSRTDGKKNRG SRDAVDC YY CER HRGRNS SRF HNLVYTRRSVTSLYPSAYFGSSTLGMCFFGLGSGSADLEFGICSRTDGKKNRG SRDAVADC YY CER HRGRNS SRF HNLSTFRSVTSLYPSAYFGSSTLGMCFFGLGSGSADLEFGICSRTDGKKNRG SRDAVADC YY CER HRGRNS SRF HNSTFRSVTSSYFSAFFGSSTLGMCFFGLGSGSADLEFGICSRTDGKKNRG SRDAVADC YY CER HRGRNS SRF HNSTFRSVTSSYFSAFFGSSTLGMCFFGLGSSADLEFGICSRTDGKKNRF YFGKNFFFGLGANFFGKRF HNSTFRSVT.	210 216 154 175 177 161 159 252 255 228 177 184
TaGRF1-2D TaGRF2-2B TaGRF2-2D TaGRF3-2D TaGRF3-2D TaGRF3-2D TaGRF3-2D TaGRF4-4D TaGRF4-4B TaGRF4-4D TaGRF5-4A TaGRF5-4A	TH VF PINKSVTG. ASSEGAQNYFILMCLATLCLD. FGKSPE DEPGIC GRTDGKKNRG GRKLIPND XY CFR HR GRK PVQV THVP FINKSVA ASSEGAQNYFILMCLATLCLD. FGKSPE DEPGIC GRTDGKKNRG GRKVPCFR HR GRK PVQV VHVL FINKSVA ASSSAPQRFFSLGIGSKCYD. HRSSME PEPLIC GRTDGKKNRG GRGVMPG HY CFR HR GRK GRAV VHVL FINKSVA ASSSAPQRFFSLGIGSKCYD. HRSSME PEPLIC GRTDGKKNRG GRGVMPG HY CFR V HRGRGARKP VHVL FINKSVA ASSSAPQRFFSLGIGSKCYD. HRSSME PEPLIC GRTDGKKNRG GRGVMPG HY CFR V HRGRGARKP DELLPIRRG. FDSLASFFYHH. HALGYGSYFGK KLDPEFGIG GRTDGKKNRG SKEAAQDS YY CFR HR GRNG SRE PEILLPIRRG. FDSLASFFYHH. HALGYGSYFGK KLDPEFGIG GRTDGKKNRG SKEAAQDS YY CFR HR GRNG SRE PEILLPIRRG. FDSLASFFYHH. HALGYGSYFGK KLDPEFGIG GRTDGKKNRG SKEAAQDS YY CFR HR GRNG SRE PEILLPIRRG. FDSLASFFYHH. HALGYGSYFGK KLDPEFGIG GRTDGKKNRG SKEAAQDS YY CFR HR GRNG SRE PEILLPIRRG. FDSLASFFYHH. HALGYGSYFGK KLDPEFGIG GRTDGKKNRG SKEAAQDS YY CFR HR GRNG SRE PEILLPIRRG. FDSLASFFYHH. HALGYGSYFGK KKR SGADAVDCKYCCFR HR GRNG SRE PEILLPIRRG. FDSLASFFYHH. HALGYGSYFGK KKR SGADAVDCKYCCFR HR GRNG SRE PEILLPIRRS FINN SILVFSAFFGSSTIG MOFFGLG. YSGSADLEFGIG GRTDGKKNRG SRDAVDC YY CFR HR GRNG SRE SGADAVDCYC FF HR GRNG SRE SGILISISKSFR FING SFYGFFGLG YGGSADLEFGIG GRTDGKKNRG SRDAVDC YY CFR HR GRNG SRE SGILISISKSFR FINN SFYGFFGLG YGGFTGLG YGGSADLEFGIG GRTDGKKNRG SRDAVDC YY CFR HR GRNG SRE SGILISISKSFR FINN SFYGFFGLG YGGFTGLG YGGSADLEFGIG GRTDGKKNRG SRDAVDC YY CFR HR GRNG SRE SFLISSTSFR FINST SFYGFFGSSYLWR SRDAVDC YY CFR HR GRNG SRE SGILISISKSFR FINN SFYGFFFGSSYLWR SRDAVDG SRE HR GRNG SRE SFILSSTSFR FINN SFYGFFFGSSYLWR SRDAVDG SRE HR GRNG SRE SFILSSTSFR FINN SFYGFFFGSSYLWR SRDAVDG SRE HR GRNG SRE SFLISSTSFR SFYFFFFFFFGSSYLWR SRDAVDG SRE HR GRNG SRE SFILSSTSFR FINN SFYGFFFGSSYLWR SRDAVDG SRE HR GRNG SRE SFILSSTSFR SFYFFFFFFFFFSSYLWR SRG SRF SSTGSFFGSSFFFGSSYLWR SRC SRF SFYFFFFFSSYLWR SFFFFFFFFFFFFFFFFFFFFFFFFFFFFFFFFFFFF	210 216 154 175 177 161 159 252 255 228 177 184
TaGRF1-2D TaGRF2-2A TaGRF2-2B TaGRF3-2B TaGRF3-2B TaGRF3-2B TaGRF3-2B TaGRF4-4A TaGRF4-4B TaGRF4-4B TaGRF4-4B TaGRF5-4A TaGRF5-4A TaGRF6-4A TaGRF6-6A	TH VFPINKSVIG. ASSEGAQNYFTLMCLATLCLD. FGKSPE PEPGIC RTDGKKNRG WRKTIPNEYY OF HARGEKE PVQV THVPFINKSVIG. ASSEGAQNYFTLMCLATLCLD. FGKSPE PEPGIC RTDGKKNRG WRKTIPNEYY OF HARGEKE PVQV THVPFINKSVA. ASSEAQNYFTLMCLATLCLD. FGKSPE PEPGIC RTDGKKNRG WRKTIPNEYY OF HARGEKE PVQV HVVLPINKSVA. ASSSAPQRFFSLACLGSMCYD. HRSME PEPDIC RTDGKKNRG SRGVMPGHYY OF HV FGK GARKP VHVLPINKSVA. ASSSAPQRFFSLACLGSMCYD. HRSME PEPDIC RTDGKKNRG SRGVMPGHYY OF HV FGK GARKP PDLLFIRG. FJSLASRYHH. HALGYGSYFGK. HLDPEPGIC RTDGKKNRG SKEAQDSYY OF HARGEN SRKP PDLLFIRG. FJSLASRYHH. HALGYGSYFGK. KLDPEPGIC RTDGKKNRG SKEAQDSYY OF HARGEN SRKP PDLLFIRG. FJSLASRYHH. HALGYGSYFGK. KLDPEPGIC RTDGKKNRG SKEAQDSYY OF HARGEN SRKP PDLLFIRG. FJSLASRYHH. HALGYGSYFGK. KLDPEPGIC RTDGKKNRG SKEAQDSYY OF HARGEN SRKP HALVITRSVI. SIYPSAYFGSSTIG MOFFQLG. YSGSADLEFGIC RTDGKKNRG SKEAQDSYY OF HARGEN SRKP HALVITRSVI. SIYPSAYFGSSTIG MOFFQLG. YSGSADLEFGIC RTDGKKNRG SRAVADGYY OF HARGEN SRKP HALVITRSVI. SIYPSAYFGSSTIG MOFFQLG. YSGSADLEFGIC RTDGKKNRG SRAVADGYY OF HARGEN SRKP SSLLSSSFR. PSSDMEMREVYCGTT. NADSDEFGIC RTDGKKNRG SRAMAE HYO FHARGEN SRKP SSLLSSSFR. PSSDMEMREVYCGTT. NADSDEFGIC RTDGKKNRG KEAMAE HYO FHARGEN SRKP SSLLSSSFR. PSSDMEMERVYCGTT. NADSDEFGIC RTDGKKNRG SKEAMAE HYO FHARGEN SRKP SSLLSSSFR. SSAFARSFYNHHHENSYN YWG KANDEFGOLG RTDGKKNRG SKEAMAE HYO FHARGEN SRKP SSLLSSSFR. SSAFARSFYNG STUG HARGEN SKEAMAE HYO FHARGEN SKEAMAE HYO FHARGEN SRKP SSLLSSSFR. SSAFARSFYNG STUG HARGEN SKEAMAE HYO FHARGEN SKEAMAE HYO FAR HARGEN SKEAMAE HYO FHARGEN SKEAMAE HYO FAR HARGEN SKEAMAE HYO FAR HARGEN SKEAMAE HYO FAR HARGEN SKEAMAE HYD FHARGEN SKEAMAE HYO FAR HARGEN SKEAMAE HYD FAR HARGEN SKEAMAE HYD FAR SKEAMAE HYD FAR HARGEN SKEAMAE HYD FAR HARGEN SKEAMAE HYD FAR HARGEN SKEAMAE HYD FAR YN CHARGEN FAR HARGEN SKEAMAE HYD FAR HARGEN SKEAMAE HYD FAR HARGEN SKEAMAE HYD FAR HARGEN SKEAMAE HYD FAR YN CHARGEN FAR HARGEN SKEAMAE HYD FAR YN CHARGEN FAR HARGE	210 216 154 175 177 161 159 252 255 228 177 184 151 170
TaGRF1-2D TaGRF2-2B TaGRF2-2B TaGRF3-2A TaGRF3-2A TaGRF3-2D TaGRF3-2D TaGRF4-4B TaGRF4-4D TaGRF4-4D TaGRF5-4A TaGRF5-4A TaGRF6-4A TaGRF6-6A	TH VE PINKSVTG. ASSEGAQNYFILMCLATLCLD. FCKSPE DEPCIC RATOCKKNRG WRKIIPNEVC FR. HRGRK PVQV TH VE PINKSVIG. ASSEGAQNYFILMCLATLCLD. FCKSPE DEPCIC RATOCKKNRG WRKIIPNEVC FR. HRGRK PVQV TH VE PINKSVA. ASSSAPQR FSLACIGSKCTD. HRSMP PEDIC RATOCKKNRG SRCWPCE VE HRGR SARRP VE VLIVLFINKSVA. ASSSAPQR FSLACIGSKCTD. HRSMP PEDIC RATOCKKNRG SRCWPCE VE HRGR SARRP PDILLPIRG. FDSLASRYHH. HALGYGSYFGK. KLDPEPGIC RATOCKKNRG SRCWPCE VE HRGRN SRKP PDILLPIRG. FDSLASRYHH. HALGYGSYFGK. KLDPEPGIC RATOCKKNRG SRCWPCE VE HRGRN SRKP PDILLPIRG. FDSLASRYHH. HALGYGSYFGK. KLDPEPGIC RATOCKKNRG SRCWPCE VE HRGRN SRKP HSLUVTERSVI. SLYPSAYFGSSILGWOFFCLG. YSGSADLEFGIC RATOCKKNRG SRCWADC SRC FR. HRGRN SRKP HSLUVTERSVI. SLYPSAYFGSSILGWOFFCLG. YSGSADLEFGIC RATOCKKNRG SRCWADC SRC FR. HRGRN SRKP HSLUVTERSVI. SLYPSAYFGSSILGWOFFCLG. YSGSADLEFGIC RATOCKKNRG SRDAVADC SRC FR. HRGRN SRKP HSLUVTERSVI. SLYPSAYFGSSILGWOFFCLG. YSGSADLEFGIC RATOCKKNRG SRDAVADC SRC FR. HRGRN SRKP HSLUVTERSVI. SLYPSAYFGSSILGWOFFCLG. YSGSADLEFGIC RATOCKKNRG SRDAVADC SRC FR. HRGRN SRKP HSLUTSRSVI. SLYPSAYFGSSILGWOFFCLG. YSGSADLEFGIC RATOCKKNRG SRDAVADC SRC FR. HRGRN SRKP HSLUTSRSVI. SLYPSAYFGSSILGWOFFCLG. SLOCKSRC SKEAMAER SRC FR. HRGRN SRKP HSLUTSRSVI. SLYPSAYFGSSILGWOFFCLG. SLOCKSRC SKEAMAER SRC FR. HRGRN SRKP HSLUTSRSVI. SLYPSAYFGSSILGWOFFCLG. YSGSADLEFGIC RATOCKKNRG SRDAVADC SRC FR. HRGRN SRKP HSLUTSRSVI. SLYPSAYFGSSILGWOFFCLG. SLYPSANDER SRC FR. HRGRN SRKP HSLISSSFR. PSSORMWRVYCGTT. NADSDPEFCIG RATOCKKNRG SKEAMAER SRC FR. HRGRN SRKP HDILLFRPHRAAGAAGATFFSASPASPFYHHHHFSM SYAYYGK. KLDPEPWIC RATOCKKNRG SKEAMAER	210 216 154 175 177 1619 159 252 255 228 177 184 151 170 171
TaGRF2-2D TaGRF2-2B TaGRF2-2D TaGRF3-2D TaGRF3-2D TaGRF3-2D TaGRF3-2D TaGRF4-4A TaGRF4-4B TaGRF4-4B TaGRF4-4D TaGRF5-4D TaGRF5-4A TaGRF5-4A TaGRF5-6B	TH VFPINKSVTG. ASSEGAQNYFILMCLATLCLD. FGKSPE FEPGIC RTDGKKNRG WRKTIPNEYY CFR HR GRK EVQV THVPFINKSVA ASSEGAQNYFILMCLATLCLD. FGKSPE FEPGIC RTDGKKNRG WRKTIPNEYY CFR HR GRK EVQV VHVVFINKSVA. ASSEGAQNYFILMCLATLCLD. FGKSPE FEPGIC RTDGKKNRG WRKTIPNEYY CFR HR GRK RVQV VHVVFINKSVA. ASSSAPQRFFSLGIGSKYD. HRSME FEPDIC RTDGKKNRG SGKWPGHY CFR V RG GGARKE VHVLFINKSVA. ASSSAPQRFFSLGIGSKYD. HRSME FEPDIC RTDGKKNRG SGRVPGHY CFR V RG GGARKE PTLLFIRG. FDSLASFYHH. HALGYGSYFGK. KLDPEFGIG RTDGKKNRG SKEAAQDSYY CFR HR GRN SRKP PDLLFIRG. FDSLASFYHH. HALGYGSYFGK. KLDPEFGIG RTDGKKNRG SKEAAQDSYY CFR HR GRN SRKP PDLLFIRG. FDSLASFYHH. HALGYGSYFGK. KLDPEFGIG RTDGKKNRG SKEAAQDSYY CFR HR GRN SRKP HSLVPIRRSVT. SLYPSAYFGSSTIG WCFFGLG. YSGSADLEFGIG RTDGKKNRG SREAAQDSYY CFR HR GRN SRKP HSLVPIRRSVT. SLYPSAYFGSSTIG WCFFGLG. YSGSADLEFGIG RTDGKKNRG SREAAQDSYY CFR HR GRN SRKP HSLVPIRRSVT. SLYPSAYFGSSTIG WCFFGLG. YSGSADLEFGIG RTDGKKNRG SREAAQDSYY CFR HR GRN SRKP HSLVPIRRSVT. SLYPSAYFGSSTIG WCFFGLG. YSGSADLEFGIG RTDGKKNRG SREAAQDSYY CFR HR GRN SRKP HSLVPIRRSVT. SLYPSAYFGSSTIG WCFFGLG. YSGSADLEFGIG RTDGKKNRG SREAAQDSYY CFR HR GRN SRKP HSLVPIRRSVT. SLYPSAYFGSSTIG WCFFGLG. YSGSADLEFGIG RTDGKKNRG SREAAQDSYY CFR HR GRN SRKP HSLVPIRRSVT. SLYPSAYFGSSTIG WCFFGLG. YSGSADLEFGIG RTDGKKNRG SREAAADF YC CFR HR GRN SRKP HSLVPIRRSVT. SLYPSAYFGSSTIG WCFFGLG. YSGSADLEFGIG RTDGKKNRG SREAAAFFY CFR HR GRN SRKP STLISISKSFR. FSSDRMWRVYGGFT. NADSDFFFGIG RTDGKKNRG SKEAAAFFY CFR HR NR HR SRKP SYLISISKSFR. FSSDRMWRVYGGFT. NADSDFFFGIG RTDGKKNRG SKEAAAFFY CFR HR NR HR SRKP SYLISISKSFR. FSSDRMWRVYGGFT. NADSDFFFGIG RTDGKKNRG SKEAAAFFY CFR HR NR HR SRKP SYLISISKSFR. SSSDRMFFFSH SYYAYGK. KLDPEFWIG RTDGKKRRG SKEAAAFFY CFR HR NR HR SRKP SYLISINPAAAAAAAFFYNHHFFSSYYAYGK. KLDPEFWIG RTDGKKRRG SKEAAAFFY CFR HR NR HR SRKP SYLISINPAAAAAAAFFYNHHFSIG FUCHTHVYG YGGSLCFD. YNSMFFFGIG RTDGKKRRG SKEAAAFFYC FR HR RN SRKP SYLISINPAAAAAAAFFYNHHFYG HFGGGSRFF	210 216 154 175 177 161 159 252 252 228 177 184 151 170 171
TaGRF1-2D TaGRF2-2B TaGRF2-2B TaGRF3-2A TaGRF3-2D TaGRF3-2D TaGRF3-2D TaGRF4-4B TaGRF4-4B TaGRF4-4B TaGRF5-4A TaGRF5-4A TaGRF5-4A TaGRF5-4A TaGRF5-6A TaGRF8-6B	TH VFPINKSVIG. ASSEGAQNYFTLMCLATLCLD. FGKSPE PEPGIC RTDGKKNRG WRKTIPNEYY OR HERGERE PVQV THVFPINKSVA. ASSEGAQNYFTLMCLATLCLD. FGKSPE PEPGIC RTDGKKNRG WRKTIPNEYY OR HERGERE PVQV THVFPINKSVA. ASSSAPQRFSLGIGSKYD. HRSMEPEPDIG RTDGKKNRG KRVPGERY OR HERGERE VRGGARKP VHVLPINKSVA. ASSSAPQRFSLGIGSKYD. HRSMEPEPDIG RTDGKKNRG KRVPGERY OR HERGER PHILLPIRG. FDSLASRYHH.HALGYGSYFGK. HLDPEPGIG RTDGKKNRG KRAQDSKYOCH HERGER SRKP PDILLPIRG. FDSLASRYHH.HALGYGSYFGK. KLDPEPGIG RTDGKKNRG KRAADDSKYOCH HERGEN SRKP PDILLPIRG. FDSLASRYYHH.HALGYGSYFGL. YSGSADLEFGIG RTDGKKNRG KRAADDSKYOCH HERGEN SRKP PDILLPIRG. FDSLASRYYHYGYYCGTT. NADSDEFGIG RTDGKKNRG KRAADDSKYOCH HERGEN SRKP SSLLSSSFR. FSSDENPERVYCGTT. NADSDEFGIG RTDGKKNRG KRAADER VOCH HERGEN SRKP SSLLSSSFR. FSSDENPERVYCGTT. NADSDEFGIG RTDGKKNRG KRAADER VOCH HERGEN SRKP SYLLSSINFRAAAAAAAA, SQAAPYYCYTGYT NADSDEFGIG RTDGKKNRG KRAADER VOCH HERGEN SRKP YLLSSINFAAAAAAAAA, SGAAPYYCYTGYTTINGAAGAMSLLCQCQAVARHIG BTDGKKNRG KRAADER VOCH HERGEN SRKP YLLSSINFAAAAAAAAAAAAAAAAAAAAAAAAAAAAAAAAAAA	210 216 154 175 177 161 159 252 255 228 177 184 151 170 171 174
TaGRF2-2D TaGRF2-2B TaGRF2-2D TaGRF3-2D TaGRF3-2D TaGRF3-2D TaGRF3-2D TaGRF4-4A TaGRF4-4B TaGRF4-4B TaGRF4-4D TaGRF5-4D TaGRF5-4A TaGRF5-4A TaGRF5-6B	TH VF PINKSVTG. ASSEGAQNYFILMCLATLCLD. FGKSPE PEPGIC RTDGKKNG WRKTIPNEYY CFR. HR GRK BVQV THVP FINKSVA ASSEGAQNYFILMCLATLCLD. FGKSPE PEPGIC RTDGKKNG WRKTIPNEYY CFR. HR GRK BVQV VHVL FINKSVA ASSEGAQNYFILMCLATLCLD. FGKSPE PEPGIC RTDGKKNG WRKTIPNEYY CFR. HR GRK BVQV VHVL FINKSVA ASSSAPQRFFSLGIGSKYD. HR SSME PEPDIC RTDGKKNG SGKVMCG HY CFR. VR GRG ARKE PEPLL FIRG. FDSLASFYHH. HALGYGSYFGK RLDPEPGIC RTDGKKNG SGKVMCG HY CFR. VR GRG ARKE PEPLL PIRG. FDSLASFYHH. HALGYGSYFGK RLDPEPGIC RTDGKKNG SKEAAQDSYO CFR. HR GRN SGRP PEPLL PIRG. FDSLASFYHH. HALGYGSYFGK RLDPEPGIC RTDGKKNG SKEAAQDSYO CFR. HR GRN SGRP PEPLL PIRG. FDSLASFYHH. HALGYGSYFGK RLDPEPGIC RTDGKKNG SKEAAQDSYO CFR. HR GRN SGRP PEPLL PIRG. FDSLASFYHH. HALGYGSYFGK RLDPEPGIC RTDGKKNG SKEAAQDSYO CFR. HR GRN SGRP PEPLL PIRG. FDSLASFYHH. HALGYGSYFGK RLDPEPGIC RTDGKKNG SKEAAQDSYO CFR. HR GRN SGRP PEPLL PIRG. FDSLASFYHH. HALGYGSYFGK RLDPEPGIC RTDGKKNG SKEAAQDSYO CFR. HR GRN SGRP PEPLL PIRG. FDSLASFYHH. HALGYGSYFGK RLDPEPGIC RTDGKKNG SKEAAQDSYO CFR. HR GRN SGRP PEPLL PIRG. FDSLASFYHH. HALGYGSYFGK RLDPEPGIC GRTDGKKNG SKEAAQDSYO CFR. HR GRN SGRP PEPLL PIRG. FDSLASFYHH. HALGYGSYFGK RLDPEPGIC GRTDGKKNG SKEAAQDSYO CFR. HR GRN SGRP PEPLL PIRG. FDSLASFYHH RG SGRP SGRP RC GR TDGKKNG SKEAAQDSYO CFR. HR GRN SGRP PEPLL PIRG. FDSLASFYHH RG SGRP RC FTG SGRP	210 216 154 175 177 161 159 252 252 228 177 184 151 170 171
TaGRF1-2D TaGRF2-2B TaGRF2-2B TaGRF3-2A TaGRF3-2A TaGRF3-2D TaGRF3-2D TaGRF4-4A TaGRF4-4B TaGRF4-4B TaGRF4-4D TaGRF5-4A TaGRF6-4A TaGRF6-6A TaGRF8-6A TaGRF9-6A TaGRF9-6A TaGRF9-6D	TH VF PINKSVTG. ASSEGAQNYFILMCLATLCLD. FCKSPE DEPGIG RATDCKKNRG WRKIIPNEYC FR. HRGRK PVQV TH VF PINKSVTG. ASSEGAQNYFILMCLATLCLD. FCKSPE DEPGIG RATDCKKNRG WRKIIPNEYC FR. HRGRK PVQV VHVU FINKSVA. ASSSAPQRFFSLGIG SNCVD. HRSSMFPEDIG RATDCKKNRG SRCVVPG KYC FR. HRGRK PVQV VHVU FINKSVA. ASSSAPQRFFSLGIG SNCVD. HRSSMFPEDIG RATDCKKNRG SRCVVPG KYC FR. HRGRK SRCV PD LL PINKSVA. ASSSAPQRFFSLGIG SNCYD. HRSSMFPEDIG RATDCKKNRG SRCVVPG KYC FR. HRGRK SRCV PD LL PINKSVA. ASSSAPQRFFSLGIG SNCYD. HRSSMFPEDIG RATDCKKNRG SRCVVPG KYC FR. HRGRK SRCV PD LL PINKSVA. ASSSAPQRFFSLGIG SNCYD. HRSSMFPEDIG RATDCKKNRG SRCVVG KYC FR. HRGRK SRCV PD LL PINKSVA. ASSSAPQRFFSLGIG SNCYD. HRSSMFPEDIG RATDCKKNRG SRCAAQDS KYC FR. HRGRK SRCV PD LL PINKSVA. SSSAPQRFFSLGIG SNCYD. HRSSMFPEDIG RATDCKKNRG SKEAAQDS KYC FR. HRGRK SRCV PD LL PINKSVA. SSSAPQRFFSLGIG SNCYG. KLD PEPGIG RATDCKKNRG SRCAAQDS KYC FR. HRGRK SRCV HSL VY INSYNT. SI VFSAYFGSSTIG MCFFGLG. YSGSADLEFGIG RATDCKKNRG SRDAVADC KYC FR. HRGRK SRCV HNI VY INSYNT. SI VFSAYFGSSTIG MCFFGLG. YSGSADLEFGIG RATDCKKNRG SRDAVADC KYC FR. HRGRK SRCV HNI VY INSYNT. SI VFSAYFGSSTIG MCFFGLG. YSGSADLEFGIG RATDCKKNRG SRDAVADC KYC FR. HRGRK SRCV HNI VY INSYNT. SI VFSAYFGSSTIG MCFFGLG. YSGSADLEFGIG RATDCKKNRG SRDAVADC KYC FR. HRGRK SRCV SSLISS SSFR. FSSDRWRRVYC GTT. NADSDFFGIG RATDCKKNRG SRDAVADC KYC FR. HRGRK SRCV PD LL FINNFAAAAAAAP. SQAAFFYYCC TT. NADSDFFGIG RATDCKKNRG SKDAVABE KYC FR. HRGRK SRCV PD LL FINNFAAAAAAAAP. SQAAFFYYCC TT. NADSDFFGIG RATDCKKNRG SKDAVABE KYC FR. HRGRK SRCV PD VL FYNKSVA. ASSFORHFFSIIG CSSLCFD. YNSSMFFFFGIG RATDCKKNRG SKDAVABE KYC FR. HRGRK SRCV PD VL FYNKSVA. ASSFORHFFSIIG CSSLCFD. YNSSMFFFFGIG RATDCKKNRG SRDVVQG KYC FR. HRGRG SRCV PD VL FYNKSVA. ASSFORHFFSIIG CSSLCFD. YNSSMFFFFGIG RATDCKKNRG SRDVVQG KYC FR. HRGRG SRCV PD VL FYNKSIA. ASSFORHFFSIIG CSSLCFD. YNSSMFFFFGIG RATDCKKNRG SRDVVQG KYC FR. HRGRG SRCV PD VL FYNKSIA. ASSFORHFFFSIIG CSSLCFD. YNSSMFFFFGIG RATDCKKNRG SRDVVQG KYC FR. HRGRG SRCV PD VL FYNKSIA. ASSFORHFFFSIIG CSSLCFD. YNSSMFFFFGIG RATDCKKNRG SRDVVG FYC FR. HRGRG SRCV PD VL FY	210 216 154 175 177 161 159 252 255 228 177 184 151 170 171 174 162 159 161
TaGRF2-2D TaGRF2-2B TaGRF2-2D TaGRF3-2B TaGRF3-2D TaGRF3-2D TaGRF3-2D TaGRF4-4D TaGRF4-4D TaGRF4-4D TaGRF5-4D TaGRF5-4A TaGRF5-4A TaGRF5-6B TaGRF9-6A TaGRF9-6B TaGRF9-6B TaGRF9-6D TaGRF9-6D TaGRF9-6D	TH VE PINKSVTG. ASSEGAQNYFILMCLATLCLD. FCKSPE DEPCIC RETOCKKNRG GRENTING. VC FR. H. RGKRE PVQV TH VF PINKSV1G. ASSEGAQNYFILMCLATLCLD. FGKSPE DEPCIC RETOCKKNRG GRENT VC FR. H. RGKRE PVQV VH VL PINKSVA. ASSEARQRFFSLGIGGNCYD. HRSMP PEPLIG RETOCKKNRG GRGWPGE YC FR. H. RGKRE RAKD VH VL PINKSVA. ASSSAPQRFFSLGIGGNCYD. HRSMP PEPLIG RETOCKKNRG GRGWPGE YC FR. H. RGKRE GRAN PHIL PINKSVA. ASSSAPQRFFSLGIGGNCYD. HRSMP PEPLIG RETOCKKNRG GRGWPGE YC FR. H. RGKRE GRAN PHIL PINKSVA. ASSSAPQRFFSLGIGGNCYD. HRSMP PEPLIG RETOCKKNRG GRGWPGE YC FR. H. RGKRE GRAN PHIL PINKSVA. ASSSAPQRFFSLGIGGNCYD. HRSMP PEPLIG RETOCKKNRG GRGWPGE YC FR. H. RGKRE GRAN PHIL PINKSVA. ASSSAPQRFFSLGIGGNCYD. HRSMP PEPLIG RETOCKKNRG SKEAAQD SYC FR. H. RGKRE GRAN PHIL PINKSVA. SEN SAFGEN FYHH. HAL GYGSYFGK. KLD PEPCIG RETOCKKNRG SKEAAQD SYC FR. H. RGKRE GRAN PHIL PIRRSVT. SLYPSAYFGSSTIG MGFFGLG. YSGSADLEPCIG RETOCKKNRG SKEAAQD SYC FR. H. RGKRE GREN HSILVPIRRSVT. SLYPSAYFGSSTIG MGFFGLG. YSGSADLEPCIG RETOCKKNRG SKEAAQD SYC FR. H. RGKRE SREH HNILVPIRRSVT. SLYPSAYFGSSTIG MGFFGLG. YSGSADLEPCIG RETOCKKNRG SKEAAQD SYC FR. H. RGKRE SREH SGLISSKSFR. PSSDRMENRFVYGFT. NADSDPEPGIG RETOCKKNRG SKEAAAD SYC FR. H. RGKRE SREH SGLISSKSFR. PSSDRMENRFVYGFT. NADSDPEPGIG RETOCKKNRG SKEAAAD SYC FR. H. RGKRE SREH SGLISSKSFR. PSSDRMENRFVYGFT. NADSDPEPGIG RETOCKKNRG SKEAAAD SYC FR. H. RGKRE SREH SGLISSKSFR. PSSDRMENRFVYGFT. NADSDPEPGIG RETOCKKNRG SKEAAAD SYC FR. H. RGKRE SREH SGLISSKSFR. PSSDRMENRFYGFT. NADSDPEPGIG RETOCKKNRG SKEAAAD SYC FR. H. RGKRE SREH SGLISSKSFR. PSSDRMENRFYGFT. NADSDPEPGIG RETOCKKNRG SKEAAAD SYC FR. H. RGKRE SREH SGLISSKSFR. PSSDRMENRFYGFT. NADSDPEPGIG RETOCKKNRG SKEAAAD SYC FR. H. RGKRE SREH SGLISSKSFR. SSC FGRHEFESI GLGSICFD. YRSMEPEGIG RETOCKKNRG SKEAAD SKEAACH FYG FR. H. RGKRE SREP YL VL PINKSVA. ASSFGPHRFESI GLGSICFD. YRSMEPEGIG RETOCKKNRG SKEAAD SKEA SKEA SSC FGRHFFESI GLGSICFD. YRSMEPEGIG RETOCKKNRG SREDVOG SKYC FR. H. RGKRE SREP YN VL PINKSVA. ASSFGPHRFESI GLGSICFD. YNSMEPEGIG RETOCKKNRG SREDVOG SKYC FR. H. RGKRE SREP YN VL PINKSVA. ASSFGPHRFESI GLGSICFD. Y	210 216 154 175 159 252 255 177 184 151 170 171 174 162 159 161 134
TaGRF1-2D TaGRF2-2A TaGRF2-2B TaGRF3-2A TaGRF3-2D TaGRF3-2D TaGRF4-4A TaGRF4-4B TaGRF4-4B TaGRF4-4B TaGRF4-4B TaGRF4-4A TaGRF4-4A TaGRF4-4A TaGRF4-6A TaGRF9-6A TaGRF9-6B TaGRF9-6B TaGRF9-6B TaGRF9-6B TaGRF9-6B TaGRF9-6B TaGRF9-6B TaGRF9-6B	TH VF PINKSVTG. ASSEGAQNYPTLMCLATLCLD. FGKSPE FEPGIC RADGKKNRG WRKTIPNEYY CH. HR GRK PVQV THVP FIWKSVA. ASSEGAQNYPTLMCLATLCLD. FGKSPE FEPGIC RADGKKNRG WRKTIPNEYY CH. HR GRK PVQV VHVU FIWKSVA. ASSEARQNYPTLMCLATLCLD. FGKSPE FEPGIC RADGKKNRG WRKTIPNEYY CH. HR GRK REVQV VHVU FIWKSVA. ASSEARQNYPTLMCLATLCLD. HR SME FEPIL GRTDGKKNRG SGWPGHY CH. HR GRK GARKP VHVL FIWKSVA. ASSEARQNYPTLAGLGSMCYD. HR SME FEPIL GRTDGKKNRG SGWPGHY CH. HR GRK GARKP VHVL FIWKSVA. ASSEARQNYPTLAGLGSMCYD. HR SME FEPIL GRTDGKKNRG SGWPGHY CH. HR GRK GARKP VHVL FIWKSVA. ASSEARQNYPTLAGLGSMCYD. HR SME FEPIL GRTDGKKNRG SGWPGHY CH. HR GRK GARKP PTLL FIRRG. FDSLASFYHH. HAL GYGSYFGK. KLD FEFGI GRTDGKKNRG SKEAAQD SY CH. HR GRN SRFP PD LL FIRRG. FDSLASFYHH. HAL GYGSYFGK. KLD FEFGI GRTDGKKNRG SKEAAQD SY CH. HR GRN SRFP PD LL FIRRSVI. SLYPSAYFGSSTI GMOFFQLG. YSGSADLEFGI GRTDGKKNRG SRDAVAD GY CH. HR GRN SRFP HSLVPIRRSVI. SLYPSAYFGSSTI GMOFFQLG. YSGSADLEFGI GRTDGKKNRG SRDAVAD GY CH. HR GRH SRFH HN LVVFIRRSVI. SLYPSAYFGSSTI GMOFFQLG. YSGSADLEFGI GRTDGKKNRG SRDAVAD GY CH. HR GRH SRFH HN LVPIRRSVI. SLYPSAYFGSSTI GMOFFQLG. YSGSADLEFGI GRTDGKKNRG SRDAVAD GY CH. HR GRH SRFH HN LVPIRRSVI. SLYPSAYFGSSTI GMOFFQLG. YSGSADLEFGI GRTDGKKNRG SRDAVAD GY CH. HR GRH SRFH HN LVPIRRSVI. SLYPSAYFGSSTI GMOFFQLG. YSGSADLEFGI GRTDGKKNRG SRDAVAD GY CH. HR GRH SRFH HN LVPIRRSVI. SLYPSAYFGSSTI GMOFFQLG. YSGSADLEFGI GRTDGKKNRG SRDAVAD GY CH. HR GRR SRFH HN LVPIRRSVI. SLYPSAYFGSSTI GMOFFQLG. YSGSADLEFGI GRTDGKKNRG SKEANAE RY CH. HR GRR SRFH HN LVPIRRSVI. SLYPSAYFGSSTI GMOFFQLG. YSGSADLEFGI GRTDGKKNRG SKEANAE RY CH. HR GRR SRFH YG LLF HHPAAGAATAAAA SA SAGAFFYYNG HT HU YG GAL SKEARGA SRFY CH. HR GRR SRFH SS LLS SKSFR. FSSDRMWRPYYQGTI. NADSDFFFGI GRTDGKKNRG SKEANAE RY CH. HR GRR SRFH YG LLY HW SYA. ASSFOPHRFFSI GLGSLCFD. YR SMP FEFGI GRTDGKKNRG SKEANAE RY CH. HR GRR SRFH YG LLY HWR SYA. ASSFOPHRFFSI GLGSLCFD. YR SMP FEFGI GRTDGKKNRG SRFAAADAFA SQ CH. HR GRR SRFH YN VL JFWK SYA. ASSFOPHRFFSI GLGSLCFD. YR SMP FEFGI GRTDGKKNRG SRFY CH. HR GRR SRFH YN VL JFWR SYA. ASSFOPHRFFSI GLGSLCFD. YR SMP	210 216 154 175 177 161 159 252 255 228 177 184 151 170 171 174 174 174 159 161 134
TaGRF1-2D TaGRF2-2A TaGRF2-2B TaGRF3-2A TaGRF3-2A TaGRF3-2D TaGRF3-2D TaGRF4-4A TaGRF4-4D TaGRF4-4D TaGRF5-4A TaGRF5-4A TaGRF5-4A TaGRF5-6A TaGRF9-6A TaGRF9-6A TaGRF9-6D TaGRF9-6D TaGRF10-6A TaGRF10-6A	TH VF PINKSVTG. ASSEGAQNYFILKCLATLCLL. FCKSFE DEFCIC FRICKKNRG WRKTIPNEYC FR. H. GERE PVQV TH VF PINKSVTG. ASSEGAQNYFILKCLATLCLL. FCKSFE DEFCIC FRICKKNRG WRKTIPNEYC FR. H. FGRE FVQV TH VF PINKSVA. ASSSAPQRFFSLGTGGKCTL. H. SSMFPEDI GRITCKKNRG WRKTIPNEYC FR. H. FGRE FVQV VH VL PINKSVA. ASSSAPQRFFSLGTGGKCTL. H. SSMFPEDI GRITCKKNRG SRAWPGEYC FR. H. FGRE ARRE PLL PINKSVA. ASSSAPQRFFSLGTGGSKCTL. H. SSMFPEDI GRITCKKNRG SRAWPGEYC FR. H. FGRE ARRE FDILLFIRG. FDSLASFFYHH. HALGYGSYFGK. KLDPEFGI GRITCKKNRG SKEAAQDS YVC FR. H. FGRE SRAKF FDILLFIRG. FDSLASFFYHH. HALGYGSYFGK. KLDPEFGI GRITCKKNRG SKEAAQDS YVC FR. H. FGRE SRAFF FDILLFIRG. FDSLASFFYHH. HALGYGSYFGK. KLDPEFGI GRITCKKNRG SKEAAQDS YVC FR. H. FGRE SRAFF FDILLFIRG. FDSLASFFYHH. HALGYGSYFGK. KLDPEFGI GRITCKKNRG SKEAAQDS YVC FR. H. FGRE SRAFF HSLVFIRSVI. SLYPSAYFGSSTIGMEFFGLG. YSGSADLEFGI GRITCKKNRG SRAVADC YVC FR. H. FGRE SRAFF SSLISSKSFR. FDSDAFFGSSTIGMEFFGLG. YSGSADLEFGI GRITCKKNRG SRAVADC YVC FR. H. FGRE SRAFF SSLISSKSFR. FDSDAFFGSSTIGMEFFGLG. YSGSADLEFGI GRITCKKNRG SKEAAADD SYVC FR. H. FGRE SRAFF SSLISSKSFR. FDSDAFFREFVYCGFT. NADSDFEFGI GRITCKKNRG SKEAAADL YVC FR. H. FGRE SRAFF SSLISSKSFR. FDSDAFFREFVYCGFT. NADSDFEFGI GRITCKKNRG SKEAAADL YVC FR. H. FGRE SRAFF SSLISSKSFR. FDSDAFFREFVYCGFT. NADSDFEFGI GRITCKKNRG SKEAAADL YVC FR. H. FGRE SRAFF SSLISSKSFR. FDSDAFFREFVYCGFT. NADSDFEFGI GRITCKKNRG SKEAAADL YVC FR. H. FGRE SRAFF SSLISSKSFR. FDSDAFFREFVYCGFT. NADSDFEFGI GRITCKKNRG SKEAAADL YVC FR. H. FGRE SRAFF SSLISSKSFR. FDSDAFFREFYCCYTTELVHYQAQAAAXHSLLCWQQAVARFH GRITGKKNRG SKEAAADL YVC FR. H. FGRE SRAFF SYLESSINFAAAAAAAAF. SQAPFYYCCYTTELVHYQAQAAAXHSLLCWQQAVARFH GRITGKKNRG SREAAFDD YVC FR. H. FGRE SRAFF SYLESSINFAAAAAAAAF. SAAFFYNFI. LAIGYGSYLGK. KVD FEFGI GRITCKKNRG SREAFFD YH H. FGRE SRAFF SYLESSINFAAAAAAAAF. SAAFFYNFI. LAIGYGSYLGK. KVD FEFGI GRITCKKNRG SREAFFD YH H. FGRE SRAFF SYLESSINFAAAAAAAAF. SAAFFYNFI. LAIGYGSYLGK. KVD FEFGI GRITCKKNRG SREAFFD YH H. FGRE SRAFF SYLESSINFAAAAAAAAF. SAAFFYNFI. LAIGYGSYLGK. KVD FEFGI GRITCKKNRG SREAFFD YH H. FGRE SRAFF SYLESSINFAAAAA	210 216 154 175 159 252 228 177 181 151 170 171 174 162 159 161 134 134
TaGRF2-2D TaGRF2-2B TaGRF2-2D TaGRF3-2B TaGRF3-2D TaGRF3-2D TaGRF3-2D TaGRF4-4A TaGRF4-4A TaGRF4-4A TaGRF4-4A TaGRF4-4A TaGRF4-4A TaGRF4-4A TaGRF4-4A TaGRF4-6B TaGRF4-6B TaGRF4-6B TaGRF9-6B TaGRF9-6B TaGRF9-6B TaGRF9-6B TaGRF9-6B TaGRF9-6B TaGRF9-6B TaGRF10-66 TaGRF10-66 TaGRF10-66 TaGRF10-68 TaGRF10-68	TH VE PINKSVTG. ASSEGAQNYFILMGLATICLD. FGKSPE DEPGIG GRTDGKKNG GRKIIPNE YV DE NGKR VQV THVP FINKSVA ASSEGAQNYFILMGLATICLD. FGKSPE DEPGIG GRTDGKKNG GRKWRKTIPNE YV DE NG DE NA GRK PVQV UHVL FINKSVA ASSEAQRYFILMGLATICLD. GGKSPE DEPGIG GRTDGKKNG GRGWPGE YV DE NG DE NA GRK PVQV UHVL FINKSVA ASSEAQRYFELGIG GKCVD. HRSSME PEPIIG GRTDGKKNG GRGWPGE YV DE NG DE NA GRG ARKP UHVL FINKSVA ASSEAQRYFELGIG GKCVD. HRSSME PEPIIG GRTDGKKNG GRGWPGE YV DE NG GR ARKP UHVL FINKSVA ASSEAQRYFELGIG GKCVD. HRSSME PEPING GRTDGKKNG GRGWPGE YV DE NG GR ARKP UHVL FINKSVA ASSEAQRYFELH HALGYGSYFGK KLDPEPGIG GRTDGKKNG SKEAADDSYV DE NG GR ARKP PEILL PIRG. FDSLASRYHH. HALGYGSYFGK KLDPEPGIG GRTDGKKNG SKEAADDSYV DE NG GR ARKP DE LL PIRG. FDSLASRYHH. HALGYGSYFGK KLDPEPGIG GRTDGKKNG SKEAADDSYV DE NG GR ARKP DE LL PIRG. FDSLASRYHH. HALGYGSYFGK KLDPEPGIG GRTDGKKNG SKEAADDSYV DE NG GR AR PEILL PIRG. FDSLASRYHH. HALGYGSYFGK KLDPEPGIG GRTDGKKNG SKEAADDSYV DE NG GR AR PEILL PIRG. FDSLASRYHH. HALGYGSYFGK KLDPEPGIG GRTDGKKNG SKEAADDSYV DE NG GR AR PEILL PIRG. FDSLASRYHH. HALGYGSYFGK KLDPEPGIG GRTDGKKNG SKEAADDSYV DE NG GR AR PEILL PIRG. FDSLASRYHH. HALGYGSYFGK KLDPEPGIG GRTDGKKNG SKEAADDSYV DE NG GR AF SKLISSING SKEAADSYN SKAN SKEAADSYN DE NG GRAAF PEILL PIRG. FDSLASRYHH. HALGYGSYFGK KLDPEPGIG GRTDGKKNG SKEAADSYN DE NG GR AF SKLISSING SKEAADSYN SKAN SKEAADSYN SKAN SKEAADSYN DE NG GRAAF SKLISSING SKEAADSYN SKAN SKEAADSYN SKAN SKEAADSYN DE NG GRAAF SKLISSING SKEAADSYN SKAN SKEAADSYN SKAN SKEAADSYN DE NG GRAAF SKLISSING SKEAADSYN SKAN SKEAADSYN SKAN SKEAADSYN SKAN SKEAADSYN DE NG GRAAF SKLISSING SKEAADSYN SKAN SKEAASDSYN SKAN SKEAADSYN SKAN SKEAADSYN SKAN SKEAADSYN SKAN SKEAADSSYN SKAN SKEAASDSYN SKAN SKEA SKAN SKEASSDER SKAN SKEASSDE SKAN SKEASS	210 216 154 175 177 161 159 255 228 177 184 151 174 174 174 174 159 161 134 134 134
TaGRF1-2D TaGRF2-2B TaGRF2-2D TaGRF3-2A TaGRF3-2D TaGRF3-2D TaGRF3-2D TaGRF4-4B TaGRF4-4B TaGRF4-4B TaGRF4-4B TaGRF4-4A TaGRF4-4A TaGRF4-4A TaGRF4-6A TaGRF9-6A TaGRF9-6A TaGRF9-6B TaGRF9-6B TaGRF9-6B TaGRF9-6B TaGRF9-6B TaGRF9-6D TaGRF10-66 TaGRF10-66 TaGRF10-66 TaGRF10-66 TaGRF10-66 TaGRF10-66 TaGRF10-66 TaGRF10-7A	TH VE PINKSVTG. ASSEGAQNYFILKGLATLCLD. FCKSPE DEPGIG RETDCKKNRG WEKTIPNEYC FR. HEGENG PVQV TH VE PINKSVTG. ASSEGAQNYFILMGLATLCLD. FCKSPE DEPGIG RETDCKKNRG WEKTIPNEYC FR. HEGENG PVQV VHVU FINKSVA. ASSSAPQRFESLG CGNCYD. HESMBEPEDIG RETDCKKNRG GRVVPGENC FR. HEGENG PAR VHVU FINKSVA. ASSSAPQRFESLG CGNCYD. HESMBEPEDIG RETDCKKNRG GRVVPGENC FR. HEGENG ARE PDILLPIRRG. FDSLASRFYHH. HALGYGSYFGK. KLDPEPGIG RETDCKKNRG SKAAQDS YC FE. HEGENG SKE PDILLPIRRG. FDSLASRFYHH. HALGYGSYFGK. KLDPEPGIG RETDCKKNRG SKAAQDS YC FE. HEGENG SKE PDILLPIRRG. FDSLASRFYHH. HALGYGSYFGK. KLDPEPGIG RETDCKKNRG SKAAQDS YC FE. HEGENG SKE PDILLPIRRG. FDSLASRFYHH. HALGYGSYFGK. KLDPEPGIG RETDCKKNRG SKAAQDS YC FE. HEGENG SKE HSLVVIENKSVA. SLYPSAYFGSSTIG MEPFCIG. YSGSADLEFGIG RETDCKKNRG SKAAQDS YC FE. HEGENG SKE HSLVVIENSVT. SLYPSAYFGSSTIG MEPFCIG. YSGSADLEFGIG RETDCKKNRG SKAAADD SYC FE. HEGENG SKE HSLVVIENSVT. SLYPSAYFGSSTIG MEPFCIG. YSGSADLEFGIG RETDCKKNRG SKAAADD SYC FE. HEGENG SKE HSLVVIENSVT. SLYPSAYFGSSTIG MEPFCIG. YSGSADLEFGIG RETDCKKNRG SKAAADD SYC FE. HEGENG SKE HSLVVIENSVT. SLYPSAYFGSSTIG MEPFCIG. YSGSADLEFGIG RETDCKKNRG SKAAADD SYC FE. HEGENG SKE HNVVVIENSVT. SLYPSAYFGSSTIG MEPFCIG. YSGSADLEFGIG RETDCKKNRG SKAAADE SYC FE. HEGENG SKE HSLVVIENSVT. SLYPSAYFGSSTIG MEPFCIG. YSGSADLEFGIG RETDCKKNRG SKAAADE SYC FE. HEGENG SKE HSLVVIENSVA. SSYCHWERVYCG FT. NADSDEFEGIG RETDCKKNRG SKAAADE SYC FE. HEGENG SKE PDILLFENNNPAAAAAAAP.SQAAFFYYCCYTT. NADSDEFEGIG RETDCKKNRG SKAAADE SYC FE. HEGENG SKE PDILLFENNFRAAAAAAAP.SQAAFFYYCCYTT. NADSDEFEGIG RETDCKKNRG SKAAADE SYC FE. HEGENG SKE PDILLFENNFRAAAAAAAP.SQAAFFYYCCYTTELVHYQAQAAQMSHIC RETDCKKNRG SKAAADE SYC FE. HEGENG SKE PDILLFENNFRAAAAAAAP.SQAFFYYCCYTTELVHYQAQAAQMSHIC RETDCKKNRG SKAAADE SYC FE. HEGENG SKE PDILLFENKSVA. ASSFGENHFESIIG CGSCFC. YNSMEPEFGIG RETDCKKNRG SKAADE SYC FE. HEGENG SKE PDILLFENKSVA. ASSFGENHFESIIG CGSCFC. YNSMEPEFGIG RETDCKKNRG SKAADE SYC FE. HEGENG SKE PDILLFENKSVA. ASSFGENHFESIIG CGSCFC. YNSMEPEFGIG RETDCKKNRG SKAASDE SYC FE. HEGENG SKE PDILLFENKSYA. ASSFGENHFESIIG CGSCFC. YNSMEPEFGIG RETDCKK	210 216 154 175 177 161 159 255 228 177 184 151 170 171 174 174 162 159 161 134 134 134 154
TaGRF2-2D TaGRF2-2B TaGRF2-2D TaGRF3-2B TaGRF3-2D TaGRF3-2D TaGRF3-2D TaGRF4-4A TaGRF4-4A TaGRF4-4A TaGRF4-4A TaGRF4-4A TaGRF4-4A TaGRF4-4A TaGRF4-4A TaGRF4-6B TaGRF4-6B TaGRF4-6B TaGRF9-6B TaGRF9-6B TaGRF9-6B TaGRF9-6B TaGRF9-6B TaGRF9-6B TaGRF9-6B TaGRF10-66 TaGRF10-66 TaGRF10-66 TaGRF10-68 TaGRF10-68	TH VE PINKSVTG. ASSEGAQNYFILMGLATICLD. FGKSPE DEPGIG GRTDGKKNG GRKIIPNE YV DE NGKR VQV THVP FINKSVA ASSEGAQNYFILMGLATICLD. FGKSPE DEPGIG GRTDGKKNG GRKWRKTIPNE YV DE NG DE NA GRK PVQV UHVL FINKSVA ASSEAQRYFILMGLATICLD. GGKSPE DEPGIG GRTDGKKNG GRGWPGE YV DE NG DE NA GRK PVQV UHVL FINKSVA ASSEAQRYFELGIG GKCVD. HRSSME PEPIIG GRTDGKKNG GRGWPGE YV DE NG DE NA GRG ARKP UHVL FINKSVA ASSEAQRYFELGIG GKCVD. HRSSME PEPIIG GRTDGKKNG GRGWPGE YV DE NG GR ARKP UHVL FINKSVA ASSEAQRYFELGIG GKCVD. HRSSME PEPING GRTDGKKNG GRGWPGE YV DE NG GR ARKP UHVL FINKSVA ASSEAQRYFELH HALGYGSYFGK KLDPEPGIG GRTDGKKNG SKEAADDSYV DE NG GR ARKP PEILL PIRG. FDSLASRYHH. HALGYGSYFGK KLDPEPGIG GRTDGKKNG SKEAADDSYV DE NG GR ARKP DE LL PIRG. FDSLASRYHH. HALGYGSYFGK KLDPEPGIG GRTDGKKNG SKEAADDSYV DE NG GR ARKP DE LL PIRG. FDSLASRYHH. HALGYGSYFGK KLDPEPGIG GRTDGKKNG SKEAADDSYV DE NG GR AR PEILL PIRG. FDSLASRYHH. HALGYGSYFGK KLDPEPGIG GRTDGKKNG SKEAADDSYV DE NG GR AR PEILL PIRG. FDSLASRYHH. HALGYGSYFGK KLDPEPGIG GRTDGKKNG SKEAADDSYV DE NG GR AR PEILL PIRG. FDSLASRYHH. HALGYGSYFGK KLDPEPGIG GRTDGKKNG SKEAADDSYV DE NG GR AR PEILL PIRG. FDSLASRYHH. HALGYGSYFGK KLDPEPGIG GRTDGKKNG SKEAADDSYV DE NG GR AF SKLISSING SKEAADSYN SKAN SKEAADSYN DE NG GRAAF PEILL PIRG. FDSLASRYHH. HALGYGSYFGK KLDPEPGIG GRTDGKKNG SKEAADSYN DE NG GR AF SKLISSING SKEAADSYN SKAN SKEAADSYN SKAN SKEAADSYN DE NG GRAAF SKLISSING SKEAADSYN SKAN SKEAADSYN SKAN SKEAADSYN DE NG GRAAF SKLISSING SKEAADSYN SKAN SKEAADSYN SKAN SKEAADSYN DE NG GRAAF SKLISSING SKEAADSYN SKAN SKEAADSYN SKAN SKEAADSYN SKAN SKEAADSYN DE NG GRAAF SKLISSING SKEAADSYN SKAN SKEAASDSYN SKAN SKEAADSYN SKAN SKEAADSYN SKAN SKEAADSYN SKAN SKEAADSSYN SKAN SKEAASDSYN SKAN SKEA SKAN SKEASSDER SKAN SKEASSDE SKAN SKEASS	210 216 154 175 177 161 159 255 228 177 184 151 174 174 174 174 159 161 134 134 134
TaGRF1-2D TaGRF2-2B TaGRF2-2D TaGRF3-2A TaGRF3-2D TaGRF3-2D TaGRF3-2D TaGRF4-4B TaGRF4-4D TaGRF5-4A TaGRF5-4A TaGRF5-4A TaGRF5-6A TaGRF9-6A TaGRF9-6A TaGRF9-6D TaGRF9-7D TAGRF9-7D TAGRF9-7D TAGRF9-7D TAGRF9-7D TAGRF9-7D TAGF9-	TH VE PINKSVTG. ASSEGAQNYFILMCLATLCLD. FGKSPE DEPGIG GRTDGKKNRG GRKHIVSVG FR. HRGRK PVQV TH VE PINKSVA ASSSAPQRFFSLGIGGKCTD. HRSMP PEDIG GRTDGKKNRG GRKWPG KYC FR. HRGRK PVQV VH VL PINKSVA. ASSSAPQRFFSLGIGGKCTD. HRSMP PEDIG GRTDGKKNRG GRGVVPG KYC FR. HRGRK ARR PHILL PINKSVA. ASSSAPQRFFSLGIGGKCTD. HRSMP PEDIG GRTDGKKNRG GRGVVPG KYC FR. HRGRK ARR PHILL PINKSVA. ASSSAPQRFFSLGIGGKCYD. HRSMP PEDIG GRTDGKKNRG GRGVVPG KYC FR. HRGRK ARR PHILL PINKSVA. ASSSAPQRFFSLGIGGKCYD. HRSMP PEDIG GRTDGKKNRG GRGVVPG KYC FR. HRGRK ARR PHILL PINKSVA. ASSSAPQRFFSLGIGGKCYD. HRSMP PEDIG GRTDGKKNRG GRGVVPG KYC FR. HRGRK SRP PHILL PINKSVA. ASSSAPQRFFSLGIGGKCYG. KLDP PEGIG GRTDGKKNRG GRGVADG KYC FR. HRGRN SRP PHILL PINKSVA. SIYPSAYFGSTIG MGFFQLG. YGGADLEPGIG GRTDGKKNRG GRAAQDS KYC FR. HRGRN SRP HS LV PIRRSVT. SIYPSAYFGSTIG MGFFQLG. YGGADLEPGIG GRTDGKKNRG GRAADD KYC FR. HRGRN SRP HS LV PIRRSVT. SIYPSAYFGSTIG MGFFQLG. YGGADLEPGIG GRTDGKKNRG GRAADD KYC FR. HRGRN SRP HS LV PIRRSVT. SIYPSAYFGSTIG MGFFQLG. YGGADLEPGIG GRTDGKKNRG GRANAD KYC FR. HRGRN SRP HS LV PIRRSVT. SIYPSAYFGSTIG MGFFQLG. YGGADLEPGIG GRTDGKKNRG GRANAD KYC FR. HRGRN SRP HS LV PIRRSVT. SIYPSAYFGSTIG MGFFQLG. YGGADLEPGIG GRTDGKKNRG GRANAD KYC FR. HRGRN SRP HS LV PIRRSVT. SIYPSAYFGSTIG MGFFQLG. YGGADLEPGIG GRTDGKKNRG GRANAD KYC FR. HRGRN SRP HS LV PIRRSVT. SIYPSAYFGSTIG MGFFQLG. YGGADLEPGIG GRTDGKKNRG GRANAD KYC FR. HRGRN SRP HNV VF HYN SAN ASSGPRHFFSIG GRTDGKKNRG SKEANAE HYC FR. HRGRN SRP HD LL PIRRSVT. SIYPSAYFGSTIG GRTDGKKNRG SKEANAE HYC FR. HRGRN SRP HD LL PIRRSVT. SIYPSAYFGSTIG GRTDGKKNRG SKEANAE HYC FR. HRGRN SRP HD LL PIRRSVT. SASFGPHFFSIG GGSGKRG HV VI VI YWKSVA ASSFGPHFFYHHHFSN YYAYGK. KLDPEPGIG GRTDGKKNRG SREAHED SYC FR. HRGRN SRP HD LL PIRRSVT. ASSFGPHFFYLG HING SASFGPHFYGG GRTDGKKNRG SREAHED SYC FR. HRGRN SRP HD LL PIRRSVA ASSFGPHFFYLG HING SASFGPHFYGG GRTDGKKNRG SREAHED SYC FR. HRGRN SRP HD LV PINKSVA ASSFGPHFFYLG HING SASFGPHFYGG GRTDGKKNRG SREAHED SYC FR. HRGRN SRP HD LV PINKSVA ASSFGPHFFYLG HING SASFGPHFYGG GRTDGKKNRG SREAHED SYC FR. HRGRN SRP HD LV PINKSVA ASSFGPHF	210 216 154 175 177 161 159 159 255 228 255 228 184 151 174 162 159 161 134 134 134 151 142
TaGRF1-2D TaGRF2-2B TaGRF2-2D TaGRF3-2D TaGRF3-2D TaGRF3-2D TaGRF4-4A TaGRF4-4A TaGRF4-4A TaGRF4-4D TaGRF4-4D TaGRF5-4D TaGRF6-4A TaGRF6-6A TaGRF6-6B TaGRF9-6D TaGRF9-6B TaGRF9-6B TaGRF9-6B TaGRF9-6B TaGRF9-6B TaGRF9-6B TaGRF9-6B TaGRF9-6B TaGRF9-6B TaGRF9-6B TaGRF9-6B TaGRF9-6B TaGRF9-6B TaGRF10-6A TaGRF10-6A TaGRF10-7A TaGRF12-7A	TH VE PINKSVTG. ASSEGAQNYFILMGLATILCLD. FGKSPE DEPGIG GRTDGKKNG GRKNIPNE VC FR. H. GGKG PVQV THVP FINKSVA ASSEGAQNYFILMGLATILCLD. FGKSPE DEPGIG GRTDGKKNG GRKWGKTIPNE VC FR. H. RGKG PVQV VHVL FINKSVA ASSEAGAGNYFILMGLATILCLD. FGKSPE DEPGIG GRTDGKKNG GRGWPGE VC FR. H. RGKG PVQV VHVL FINKSVA ASSEAGAGNYFILMGLATILCLD. FGKSPE DEPLIG GRTDGKKNG GRGWPGE VC FR. H. RGKG SARF VHVL FINKSVA ASSEAGAGNYFILMGLATICLD. H. SSME PEPLIG GRTDGKKNG GRGWPGE VC FR. H. RGKG SARF PLLLFIRG. FDSLASFYHH. HALGYGSYFGK KLDPEFGIG GRTDGKKNG SKEAAGDSYC FR. H. RGKG SARF PLLLFIRG. FDSLASFYHH. HALGYGSYFGK KLDPEFGIG GRTDGKKNG SKEAAGDSYC FR. H. RGKG SARF PLLLFIRG. FDSLASFYHH. HALGYGSYFGK KLDPEFGIG GRTDGKKNG SKEAAGDSYC FR. H. RGKG SARF PLLLFIRG. FDSLASFYHH. HALGYGSYFGK KLDPEFGIG GRTDGKKNG SKEAAGDSYC FR. H. RGKG SARF PLLLFIRG. FDSLASFYHH. HALGYGSYFGK KLDPEFGIG GRTDGKKNG SKEAAGDSYC FR. H. RGKG SARF PLLLFIRG. FDSLASFYHH. HALGYGSYFGK KLDPEFGIG GRTDGKKNG SKEAAGDSYC FR. H. RGKG SARF PLLLFIRG. FDSLASFYHH. HALGYGSYFGK KLDPEFGIG GRTDGKKNG SKEAAGDSYC FR. H. RGKG SARF PLLLFIRG. FDSLASFYHH. HALGYGSYFGK KLDPEFGIG GRTDGKKNG SKEAAGDSYC FR. H. RGKG SARF PLLLFIRG. FDSLASFYHH FRANGY SKEAGAGN KLDPEFGIG GRTDGKKNG SKEAAADSYC FR. H. RGKG SARF PLLLFIRG. FDSLASFYHH FRANGY SKEAGAGN KLDPEFGIG GRTDGKKNG SKEAAADSYC FR. H. RGKG SARF SKLISSISSER FST. SESDEMFWRFVQCFT NADSDPEFGIG GRTDGKKNG SKEAAASST CH. H. RNH SKEF SSLISSISSER FSSDEMFWRFVQCFT NADSDPEFGIG GRTDGKKNG SKEAAASST CH. H. NNH SKEF SSLISSISSER SKEAGAGTTFSFASFASFYHHHENSYYAYYGK KLDPEFGIG GRTDGKKNG SKEAAASST CH. H. NNH SKEF SSLISSISSER FSSDEMFFSSIIGGSCFCD VSSMEPEFGIG GRTDGKKNG SKEAASST CH. H. NNH SKEF SSLISSISSER FSSDEMFFSSIIGGSCFCD VSSMEPEFGIG GRTDGKKNG SRDVVQG KYC FF H. RGKG SARF SSLISSISSER FSSDEMFFSSIIGGSCFCD VSSMEPEFGIG GRTDGKKNG SRDVVGG KYC FF H. RGKG SARF SSLISSISSER FSSDEMFFSSIIGGSCFCD VSSMEPEFGIG GRTDGKKNG SRDVVQG KYC FF H. RGKG SARF SSLISSISSER FSSDEMFFSSIIGGSCFGGG FGGKAG FGGKAG GRTDGKKNG SRDVVGG KYC FF H. RGKG SARF SSLISSISSER FSSDEMFFSSIIGGSCFGGG FGGKGG FGGKAG FGRKAG SRDVVGG KYC FF H. RGKG SARF SSLISSISSER FSSDE FSSDEM	210 216 175 177 161 159 252 255 228 177 184 170 171 174 161 174 161 134 134 134 134 134 134 135



10; and chromosome 7, 5). However, distribution range of genes in different group was diverse. Members of *TAGRF* group II are only distributed on chromosome 4.

Phylogenetic analysis of GRF transcription factor family members in wheat, rice, maize, *Arabidopsis, T. urartu, Ae. tauschii* and *T. dicoccoides*

The phylogenetic analysis of wheat (30), rice (12), maize (14), *Arabidopsis* (9), *T. urartu* (6), *Ae. tauschii* (10) and *T. dicoccoides* (18) GRFs showed that 99 GRFs could be divided into 4 sub-categories (Group I to IV) (Fig. 4). Group I contained only *AtGRF7* and *AtGRF8* of *Arabidopsis*, *TaGRF7-6A* of wheat. The Group II included 9 TaGRFs, 3 AtGRFs, 2 ZmGRFs, 3 OsGRFs, 3 AeGRFS, 6 TdGRFs, and 3 TuGRFs. The group III consisted of 5 TaGRFs, 2 AtGRFs, 3 ZmGRFs, 4 OsGRFs, 2 AeGRFs, and 4 TdGRFs. The Group IV included,

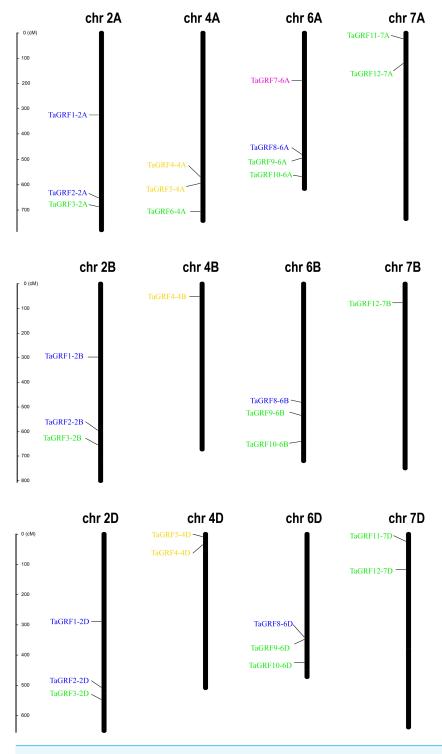


Figure 3 Chromosome locations of the 30 *TaGRFs* in wheat. Different sub-groups of *TaGRFs* are represented in different colors: purple, Group I; blue, Group II; yellow, Group III; green, Group IV. In addition. Chr, Chromosome. The starting and ending information for the 30 chromosomal *TaGRFs* are listed in Table S2.

Full-size DOI: 10.7717/peerj.10701/fig-3

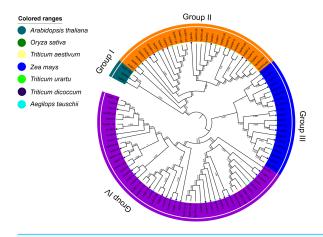


Figure 4 Phylogenetic tree of GRFs predicted in bread wheat and known in maize, rice, *Arabidopsis, T. urartu, T. dicoccoides* and *Ae. tauschii.* All amino acid sequences were aligned using ClustalW. The phylogenetic tree was constructed by the Neighbor-Joining (1,000 replicates) method using MEGA7.0. Different groups are distinguished by different colored ribbons. GRFs from wheat, maize, rice, *Arabidopsis, T. urartu, T. dicoccoides* and *Ae. tauschii* are distinguished with different colored circles. Full-size DOI: 10.7717/peerj.10701/fig-4

15 TaGRFs, 2 AtGRFs, 5 OsGRFs, 9 ZmGRFs, 5 AeGRFs, 8 TdGRFs, and 3 TuGRFs. In addition, we found that in Group II - IV, TaGRF has a closer phylogenetic relationship with TuGRF, AeGRF and TdGRF, followed by OsGRF and ZmGRF. and relatively distant from the AtGRF.

TaGRF gene promoter Cis- element analysis

Analysis of the *cis*-elements in the promoter sequence was important for understanding the regulatory functions of genes. The *cis*-acting element analysis was performed in Plant-CARE by using upstream sequences (1.5 kb) of *TaGRF* genes extracted from the wheat genome. The detailed information including function and location were displayed in Table S5. The results showed that all 30 *TaGRF* genes contained several TATA boxes and CAAT boxes, indicating that TaGRF genes can be normally transcribed. When focusing on the *cis*-acting elements associated with wheat growth and development, hormonal and stress responses, it can be seen in Fig. 5 the *TaGRF* gene promoter contains a large number of *cis*-elements, with the largest number found in *TaGRF9-6D* having 19 *cis*-elements, and *TaGRF3-2A* with the least, containing only 8 *cis*-elements. There were several different light-related elements in these *cis*-elements, such as AE-box, Box 4, I-box, C-box, Sp1, circadian, CAG-motif, 3-AF1 binding site, LAMP-element, TCT-motif, GATT-motif, ATCT-motif, and Gap-box. This suggests that the GRF gene family may play a role in light response.

In addition, a large number of responsive hormones and stress-related *cis*-elements were found in the promoter region of the *TaGRFs*, including auxin (11 TGA-elements), gibberellin (8 GARE-motifs and 6 P-boxs), jasmonic acid methyl ester (65 TGACG-motifs), abscisic acid (72 ABREs) and other hormone response components, as well as anaerobic induction (25 AREs), drought (19 MBSs) and low temperature (3 LTRs) and other stress response *cis*-elements. This suggests a potential role for the wheat GRF family in wheat growth and development and in a variety of hormones and stress.

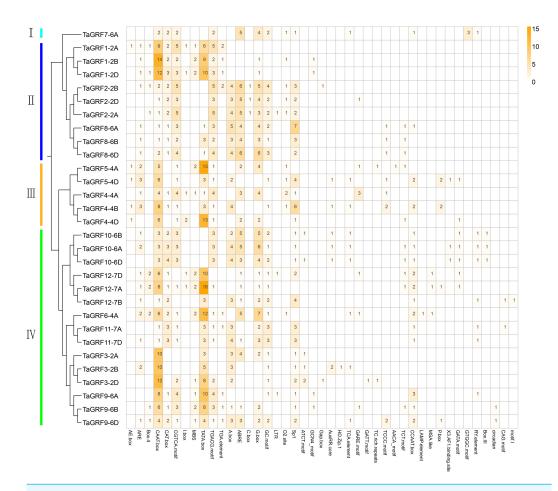


Figure 5 The *cis*-acting element involved in stress responses of the *TaGRF* genes promoters. Different colors and numbers on the grid indicate numbers of different promoter elements in each TaGRF gene. All elements in the *TaGRF* gene promoter are listed in Table S5.

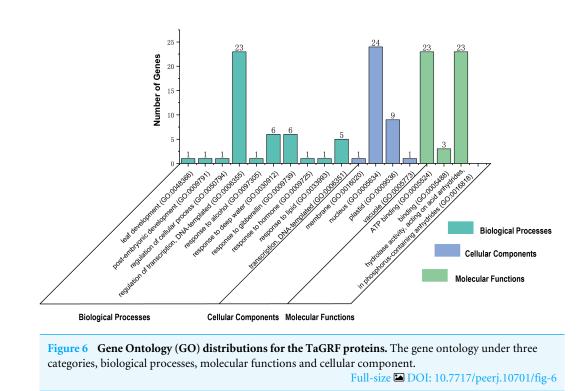
Full-size DOI: 10.7717/peerj.10701/fig-5

Gene Ontology annotation in TaGRF family genes

The GO item analysis was performed using Blast2Go and the results indicated the putative participation of 30 TaGRF proteins in diverse biological processes (Fig. 6, and Table S6). Total ten different GO items of biological processes were defined. Majority of the TaGRFs were predicted to function in 'regulation of transcription, DNA-templated (GO: 0006355)' (76.67%), followed by 'response to deep water (GO: 0030912)' (20%) and 'response to gibberellin (GO: 0009739)' (20%). Molecular function prediction showed that about 76.67% of the TaGRFs were evidenced to participation of 'ATP binding (GO: 0005524)' and 'hydrolase activity, acting on acid anhydrides, in phosphorus-containing anhydrides (GO: 0016818)'. Cellular localization prediction indicated that the majority of TaGRF proteins (80%) were localized in the nucleus (Fig. 6).

Homologous gene pairs and synteny analysis

Gramineae evolved 50–70 million years ago, and the Pooideae subfamily, which includes barley and wheat, evolved about 20 million years ago (*Inda et al., 2008*;



Peng, Sun & Nevo, 2011). Obviously, common wheat has a complicated evolutionary history, and its ancestors' origin is affected by many factors, but research shows that wheat has two major polyploid evolutionary events (Ling et al., 2013). Homology reflects the phylogeny of a species, so it can be used to transfer annotations for one known gene to another newly sequenced genome. In order to further infer the evolutionary origin and homology of the wheat GRF family, Sixty-four GRFs were identified from T. aestivum (30 TaGRFs), T. urartu (6 TuGRFs), T. dicoccoides (18 TdGRFs) and Ae. tauschii (10 AeGRFs) using a computer-based method (Fig. 7A, and Table S7). There were no paralogous gene pairs in Ae. tauschii and T. urartu, and 21 and 5 paralogous gene pairs in T. aestivum and T. dicoccoides, respectively. Among them, 18 orthologous gene pairs were identified from T. aestivum and Ae. tauschii, 5 orthologous gene pairs were identified from T. dicoccoides and Ae. tauschii, 5 orthologous gene pairs were identified from T. urartu and Ae. tauschii, 20 orthologous gene pairs were identified from T. aestivum and T. dicoccoides, 12 orthologous gene pairs were identified from T. aestivum and T. urartu, and 3 orthologous gene pairs were identified from T. urartu and T. dicoccoides. Given phylogenetic analyses and homology results of four wheat species, it was speculated that 8 TaGRFs (TaGRF2-2B, TaGRF3-2B, TaGRF4-4A, TaGRF4-4B, TaGRF6-4A, TaGRF8-6B, TaGRF9-6A and TaGRF9-6B) originated from T. dicoccoides, 9 TaGRFs (TaGRF2-2D, TaGRF3-2D, TaGRF4-4D, TaGRF5-4D, TaGRF8-6D, TaGRF9-6D, TaGRF10-6D, TaGRF11-7D and TaGRF12-7D) from Ae. tauschii, and 5 TaGRFs (TaGRF3-2A, TaGRF8-6A, TaGRF8-6B, TaGRF10-6A and TaGRF12-7A) from T. urartu.

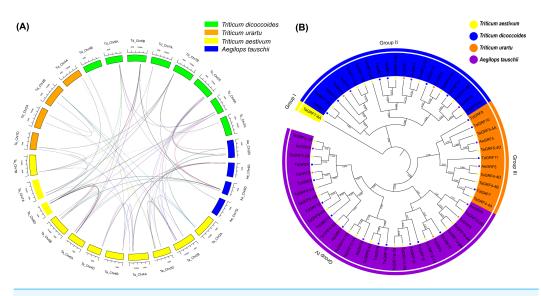


Figure 7 Synteny (A) and Phylogenetic (B) analyses for GRF genes in T. aestivum and its subgenomic progenitors *T. urartu*, *T. dicoccoides* and *Ae. tauschii*. (A) Blue rectangles (Ae) represent *Ae. tauschii* chromosomes, Orange rectangles (Tu) represent *T. urartu* chromosomes, Yellow rectangles (Ta) represent *T. aestivum* chromosomes, Green rectangles (Td) represent *T. dicoccoides* chromosomes. (B) Phylogenetic relationship of *T. aestivum*, *T. urartu*, *T. dicoccoides*, and *Ae. tauschii*. This tree consists of 1,000 bootstraps created by the Neighbor-Joining (NJ) method in MEGA7. The blue, yellow, green and purple circles represent *T. dicoccoides*, *T. aestivum*, *Ae. tauschii*, *T. urartu*, respectively. All identified GRF genes are in corresponding chromosomes (see Table S2). The 89 homologous are shown in Table S7. Full-size DOI: 10.7717/peerj.10701/fig-7

Gene expression pattern analyses of TaGRFs

For multigene families, analysis of gene expression patterns often provides useful clues for determining gene function. Transcriptome data from growth and abiotic stresses were downloaded from Wheat Expression Browser to examine their expression patterns. The results showed that 28 *TaGRF* genes (except *TaGRF2-2A* and *TaGRF7-6A*) were expressed in different tissues or under different stress treatments (Fig. 8, and Table S8). *TaGRF1-2A* and *TaGRF1-2D* were highly expressed in various tissues. *TaGRF5-4A* and *TaGRF5-4D* had the highest expression in shoot tip meristem. Most of the genes were expressed in shoot tip meristems more significantly than other tissues. About half of the TaGRF genes were expressed under NaCl treatment, and *TaGRF4-4A*, *TaGRF4-4B* and *TaGRF4-4D* were significantly expressed under NaCl treatment. It was speculated that TaGRF family members may play important roles in the development of wheat shoot tip meristems, and *TaGRF4* may play an important role in wheat salt tolerance.

Quantitative-real time PCR analysis

To further understand the potential role of the *TaGRF* genes in abiotic stresses (NaCl and mannitol), qRT-PCR was used to analyze the expression pattern of *TaGRFs*. Based on transcriptome analysis, we selected 14 *TaGRFs* for qRT-PCR. In the two treatments of this study, the expression of all 14 *TaGRFs* differed from the control, although their degree of difference was often substantial (Fig. 9).

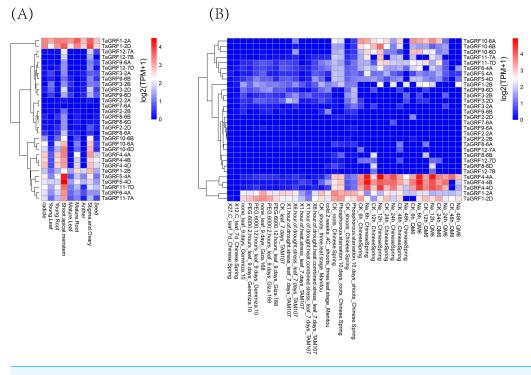


Figure 8 Transcriptome analyses of 30 TaGRFs. (A) Growth and development. (B) Abiotic stresses. Full-size 🖬 DOI: 10.7717/peerj.10701/fig-8

After treatment with NaCl, the expression of *TaGRF4-4A*, *TaGRF4-4D*, *TaGRF5-4A*, *TaGRF10-6A*, *TaGRF10-6B* and *TaGRF10-6D* were higher in treated leaves than in the control 96 h after treatment. Expression of the genes *TaGRF1-2B*, *TaGRF1-2D*, *TaGRF3-2D*, and *TaGRF9-6D* were lower in the leaves 96 h after treatment than in the control group. However, in the roots, the expression of *TaGRF1-2B* and *TaGRF3-2D* were much higher than in the control 96 h after treatment, while the expression of *TaGRF4-4A*, *TaGRF4-4D*, *TaGRF10-6B*, and *TaGRF10-6D* were much lower than in the control 96 h after treatment. Among these, the expression trends of *TaGRF1-2B*, *TaGRF3-2D*, *TaGRF4-4A*, *TaGRF4-4D*, *TaGRF10-6B*, and *TaGRF10-6D* were completely reversed in the roots compared to the leaves 96 h after treatment.

After treatment with mannitol, *TaGRF1-2B*, *TaGRF6-4A*, *TaGRF10-6A* and *TaGRF9-6D* were expressed higher in the roots than in the control group 24 h and 96 h after treatment. However, in the leaves, only *TaGRF6-4A*, *TaGRF10-6A* and *TaGRF9-6D* was expressed higher than the control group at 24 h and 96 h after treatment. The expression level of *TaGRF1-2B* did not change compared with the control group. *TaGRF1-2B* and *TaGRF3-2B* were significantly down-regulated in leaves at 2 and 4 h after treatment.

DISCUSSION

With the in-depth development of plant genomics research, especially the rapid development of sequencing technology, the entire genome sequencing of many plant species has been completed, providing favorable conditions for the identification of plant

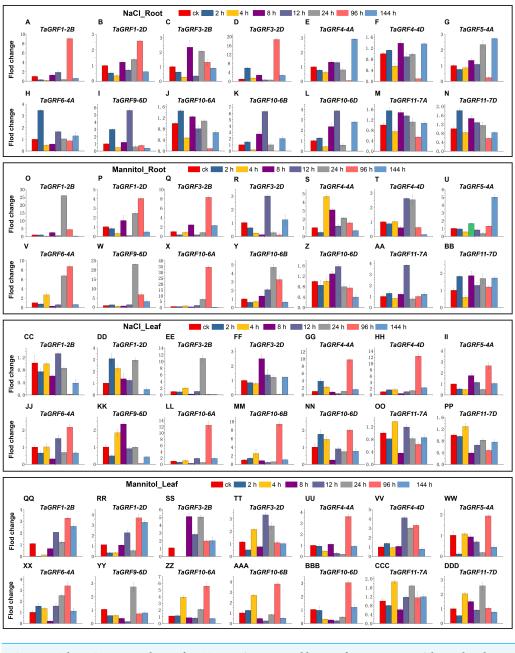


Figure 9 The qRT-PCR analyses of 14 *TaGRFs* in roots and leaves after treatment with NaCl and mannitol. (A-N) NaCl root (O-BB) Mannitol root, (CC-PP) NaCl leaf, (QQ-DDD) Mannitol leaf. Time periods shown on the *x*-axis. Expression levels are on the *y*-axis. Standard deviations are shown with error bars. The expression levels of TaGRF genes were plotted using Origin software. Full-size DOI: 10.7717/peerj.10701/fig-9

gene families. GRF transcription factors are plant-specific transcription factors. In recent years, GRF transcription factor members of different plants have been identified and their genetic functions were studied. The results from these studies indicate that GRF genes are mainly expressed in plant meristems and play important roles in plant growth and development. In general, the number of GRF transcription factor members in terrestrial plants is between 8 to 20, but, typically, fewer are found in lower plant taxa such as mosses and algae (Omidbakhshfard et al., 2015). For example, 9 AtGRFs occur in Arabidopsis (Kim, Choi & Kende, 2003), 12 OsGRFs in rice (Choi, Kim & Kende, 2004), 14 ZmGRFs in maize (Zhang et al., 2008), 17 BrGRFs in Chinese cabbage (Wang et al., 2014), 9 CsGRFs in sweet orange (Citrus sinensis L. Osbeck) (Liu et al., 2016), 18 PeGRFs in bamboo (He et al., 2018), while the moss (Physcomitrella patens) has only 2 GRFs (Omidbakhshfard et al., 2015). Based on wheat genomic data, the present study identified 30 wheat GRF transcription factors (TaGRF). Although the wheat genome is considerably larger than the Arabidopsis genome (16 GB vs 125 MB), the number of GRF genes in wheat is only three times that of Arabidopsis (30:9), indicating that there is a large amount of gene loss during genome replication in wheat. According to phylogenetic analysis, the 30 GRF transcription factors in wheat could be divided into four groups. Studies have shown that GRF transcription factors of rice and maize can be divided into three groups, five groups in Arabidopsis, and six in rapeseed, indicating that GRF transcription factors in monocotyledons different from dicotyledons in evolution patterns and characteristics. In this study, phylogenetic analysis of GRFs of wheat, Arabidopsis, rice, maize, T. urartu, T. dicoccoides and Ae. tauschii were carried out compared. It was shown that most TaGRFs preferentially clustered with GRF in T. urartu, T. dicoccoides and Ae. taus chii, followed by rice and maize. The results showed that the GRFs in wheat were closely related to those in T. urartu, T. dicoccoides and Ae. tauschii. The number of GRF genes in Group IV is greater than in Group I to III, implying that the variability in the number of GRF genes in the different groups may be the result of independent gene gain or loss in these groups. It is generally believed that exon-intron structure is important for understanding evolutionary and functional relationships (Hu & Liu, 2011). In addition, gain or loss events in exons or introns provide structural and functional differentiation (Xu et al., 2012). With regard to corresponding gene structures within each group, most TaGRF genes shared a similar gene structure, having two to four introns/exons, which is in accordance with Arabidopsis and rice (Choi, Kim & Kende, 2004; Kim, Choi & Kende, 2003). 22 of the TaGRF genes contained three or four exons and 29 of the *TaGRF* genes contained two or three introns. This indicated that, the structural evolution of the TaGRF gene is conservative to some extent.

Gene replication events are the main drivers of genome and genetic system evolution (*Moore & Purugganan, 2003*). Wheat has a complex evolutionary history with two major polyploid events (*Ling et al., 2013*). About 50–70 million years ago, before the genetic grouping of herbs, the first genome duplication directly produced an ancient doubling event. The second time was that the traceability of common wheat originated from the forming process of the tetraploid wheat (*T. dicoccoides*, A and B sub-genome) which hybridized by sub-genome progenitor *T. urartu* and *Aegilops speltoides* (B sub-genome) 300,000 years ago approximately. Again, about 8,000 years ago, the tetraploid wheat was hybridized with *Ae. tauschii* (D sub-genome) and formed hexaploid wheat (*T. aestivum*, A, B, and D sub-genome) naturally. We found that some genes were deleted during polyploidization by comparing GRF genes of *T. aestivum*, *T. urartu*, *Ae. tauschii* and *T. dicoccoides*.

Studies have shown that the expression level of the *GRF* gene is significantly higher in developing tissues than in mature tissues (Kim, Choi & Kende, 2003; Kim & Kende, 2004; Choi, Kim & Kende, 2004). For example, the GRF genes in rice were found to be strongly expressed in buds, immature leaves, and flower buds, and participates in plant growth and development by regulating cell proliferation in actively growing tissues (Choi, Kim & Kende, 2004). The expression profile of TaGRF genes analyzed by wheat tissue transcriptome data, showed that most of the TaGRF gene is highly expressed in wheat shoot tip meristems, and weakly expressed in other relatively mature tissues, which was similar to the previous conclusions. OsGRF6 participates in regulating the growth and development of rice infloreses (Gao et al., 2015), and the three genes with the highest homology level, TaGRF4-4A, TaGRF4-4B and TaGRF4-4D, have high expression in stigma and ovary, indicating that their function may be related to the growth and development of stigma and ovary. In addition, cis-acting elements related to the regulation of meristem expression, such as cat-box and CCGTCC motif, were found in the promoter region of TaGRF genes, indicating that the TaGRF genes play important roles in wheat growth tissues, especially in stem tip meristems.

Plants have evolved a series of signal pathways and defense systems to resist stresses. In previous researches, the activation of genes responsing stresses enhanced the plant's tolerance (Heidel et al., 2004; Sakuma et al., 2006). Over-expression of AtGRF7 in Arabidopsis under stress conditions increased resistance to osmotic and drought stress (Kim et al., 2012). It has been reported that GRF transcription factors acted as key roles in plant growth by coordinating stress responses and defense signals (*Casadevall et al., 2013; Liu et* al., 2014a; Liu et al., 2014b). For example, Arabidopsis growth regulators 1 and 3 (AtGRF1 and AtGRF3) played significant roles in the regulation of plant growth, defense signals, and stress responses (Casati, 2013; Hewezi et al., 2012). In our study, the cis-elements of 12 TaGRFs (TaGRF1-2A, TaGRF1-2B, TaGRF1-2D, TaGRF3-2D, TaGRF4-4A, TaGRF5-4A, TaGRF6-4A, TaGRF9-6A, TaGRF9-6B, TaGRF9-6D, TaGRF12-7A, and TaGRF12-7D) contained 1 to 2 copies of MBS (the MYB binding site is involved in drought-inducing). The qRT-PCR results showed that under NaCl stress and mannitol simulated drought stress, 14 TaGRF genes we tested responded to external abiotic stresses, either positively or negatively. Among them, 9 genes (TaGRF1-2B, TaGRF3-2B, TaGRF3-2D, TaGRF4-4A, TaGRF4-4D, TaGRF6-4A, TaGRF9-6D, TaGRF10-6A, TaGRF10-6B) were significantly expressed in treatment with NaCl and mannitol. These genes may play an active role in wheat's response to NaCl stress and drought stress. According to transcriptomic data and qRT-PCR results, TaGRF1-2D, TaGRF4-4A and TaGRF4-4D were all up-regulated in salt stress, indicating that they may play a certain role in wheat response to salt stress. But more experimental evidence is needed to understand how they work in wheat in response to salt stress.

CONCLUSIONS

This study provides a reference point for subsequent studies involving functions of the *TaGRF* gene family. *TaGRF* gene family has extensive expression profiles which span multiple developmental stages and stresses, implying their crucial roles in various physiological functions and abiotic stresses. In summary, our findings provide new clues that will be useful for improving stress tolerance of wheat.

ADDITIONAL INFORMATION AND DECLARATIONS

Funding

This study was funded by the Key Project of Hubei Provience Departmen of Education (grant number D20191305). The funders had no role in study design, data collection and analysis, decision to publish, or preparation of the manuscript.

Grant Disclosures

The following grant information was disclosed by the authors: Hubei Provience Departmen of Education: D20191305.

Competing Interests

The authors declare there are no competing interests.

Author Contributions

- Wendi Huang and Cai Sun analyzed the data, prepared figures and/or tables, authored or reviewed drafts of the paper, and approved the final draft.
- Yiqin He and Lei Yang performed the experiments, prepared figures and/or tables, and approved the final draft.
- Chen Lu performed the experiments, authored or reviewed drafts of the paper, and approved the final draft.
- Yongxing Zhu analyzed the data, authored or reviewed drafts of the paper, and approved the final draft.
- Dongfang Ma conceived and designed the experiments, authored or reviewed drafts of the paper, and approved the final draft.
- Junliang Yin conceived and designed the experiments, prepared figures and/or tables, authored or reviewed drafts of the paper, and approved the final draft.

Data Availability

The following information was supplied regarding data availability: Raw data are available in the Supplemental Files.

Supplemental Information

Supplemental information for this article can be found online at http://dx.doi.org/10.7717/ peerj.10701#supplemental-information.

REFERENCES

Andorf CM, Cannon EK, Portwood II JL, Gardiner JM, Harper LC, Schaeffer ML, Braun BL, Campbell DA, Vinnakota AG, Sribalusu VV, Huerta M, Cho KT, Wimalanathan K, Richter JD, Mauch ED, Rao BS, Birkett SM, Sen TZ, Lawrence-Dill CJ. 2015. MaizeGDB update: new tools, data and interface for the maize model organism database. *Nucleic Acids Research* 44:D1195–D1201.

- Baucher M, Moussawi J, Vandeputte OM, Monteyne D, Mol A, Pérez-Morga D, El Jaziri M. 2013. A role for the miR396/GRF network in specification of organ type during flower development, as supported by ectopic expression of Populus trichocarpa miR396c in transgenic tobacco. *Plant Biology* 15:892–898 DOI 10.1111/j.1438-8677.2012.00696.x.
- Bazin J, Khan GA, Combier J-P, Bustos-Sanmamed P, Debernardi JM, Rodriguez R, Sorin C, Palatnik J, Hartmann C, Crespi M, Lelandais-Brière C. 2013. miR396 affects mycorrhization and root meristem activity in the legume *Medicago truncatula*. *The Plant Journal* 74:920–934 DOI 10.1111/tpj.12178.
- **Berardini TZ, Reiser L, Li D, Mezheritsky Y, Muller R, Strait E, Huala E. 2015.** The arabidopsis information resource: making and mining the gold standard annotated reference plant genome. *Genesis* **53**:474–485 DOI 10.1002/dvg.22877.
- **Casadevall R, Rodriguez RE, Debernardi JM, Palatnik JF, Casati P. 2013.** Repression of growth regulating factors by the MicroRNA396 inhibits cell proliferation by UV-B radiation in *Arabidopsis* leaves. *The Plant Cell* **25**:3570–3583 DOI 10.1105/tpc.113.117473.
- **Casati P. 2013.** Analysis of UV-B regulated miRNAs and their targets in maize leaves. *Plant Signaling & Behavior* **8**:e26758 DOI 10.4161/psb.26758.
- **Chen CJ, Chen H, Zhang Y, Thomas HR, Frank MH, He YH, Xia R. 2020.** TBtools: an integrative toolkit developed for interactive analyses of big biological data. *Molecular Plant* **13**:1194–1202.
- Chen F, Yang Y, Luo X, Zhou W, Dai Y, Zheng C, Liu W, Yang W, Shu K. 2019. Genome-wide identification of GRF transcription factors in soybean and expression analysis of GmGRF family under shade stress. *BMC Plant Biology* **19**:269 DOI 10.1186/s12870-019-1861-4.
- **Choi D, Kim JH, Kende H. 2004.** Whole genome analysis of the *OsGRF* gene family encoding plant-specific putative transcription activators in rice (*Oryza sativa L.*). *Plant and Cell Physiology* **45**:897–904 DOI 10.1093/pcp/pch098.
- **Chou KC, Shen HB. 2010.** Plant-mPLoc: a top-down strategy toaugment the power for predicting plant protein subcellular localization. *PLOS ONE* **5**:e11335 DOI 10.1371/journal.pone.0011335.
- **Conesa A, Götz S, García-Gómez JM, Terol J, Talón M, Robles M. 2005.** Blast2GO: a universal tool for annotation, visualization and analysis in functional genomics research. *Bioinformatics* **21**:3674–3676 DOI 10.1093/bioinformatics/bti610.
- Debernardi JM, Mecchia MA, Vercruyssen L, Smaczniak C, Kaufmann K, Inze D, Rodriguez RE, Palatnik JF. 2014. Post-transcriptional control of *GRF* transcription factors by microRNA miR396 and GIF co-activator affects leaf size and longevity. *The Plant Journal* **79**:413–426 DOI 10.1111/tpj.12567.

- Fang ZW, He YQ, Liu YK, Jiang WQ, Song JH, Wang SP, Ma DF, Yin JL. 2019. Bioinformatic identification and analyses of the non-specifc lipid transfer proteins in wheat. *Journal of Integrative Agriculture* 18:2–17.
- Fang ZW, Jiang WQ, He YQ, Ma DF, Liu YK, Wang SP, Zhang YX, Yin JL. 2020. Genome-wide identification, structure characterization, and expression profiling of Dof transcription factor gene family in wheat (*Triticum aestivum L.*). Agronomy 10:Article 294 DOI 10.3390/agronomy10020294.
- Gao F, Wang K, Liu Y, Chen YP, Chen P, Shi ZY, Luo J, Jiang DQ, Fan FF, Zhu YG, Li SP. 2015. Blocking miR396 increases rice yield by shaping inflorescence architecture. *Nature Plants* 2:Article 15196.
- He LY, Liu WY, Lou YF, Xiao FM. 2018. Genome-wide identification and analysis of the GRF transcription factor family in Moso bamboo (*Phyllostachys edulis*). *Plant Science Journal* 36:713–720.
- He YQ, Huang WD, Yang L, Li YT, Lu C, Zhu YX, Ma DF, Yin JL. 2020. Genome-wide analysis of ethylene-insensitive3 (EIN3/EIL) in *Triticum aestivum*. *Crop Science* **60**:2019–2037 DOI 10.1002/csc2.20115.
- Heidel AJ, Clarke JD, Antonovics J, Dong X. 2004. Fitness costs of mutations affecting the systemic acquired resistance pathway in *Arabidopsis thaliana*. *Genetics* 168:2197–2206 DOI 10.1534/genetics.104.032193.
- Hewezi T, Maier TR, Nettleton D, Baum TJ. 2012. The Arabidopsis MicroRNA396-GRF1/GRF3 regulatory module acts as a developmental regulator in the reprogramming of root cells during cyst nematode infection. Plant Physiology 159:321–335 DOI 10.1104/pp.112.193649.
- **Horiguchi G, Kim GT, Tsukaya H. 2005.** The transcription factor AtGRF5 and the transcription coactivator AN3 regulate cell proliferation in leaf primordia of *Arabidopsis thaliana. The Plant Journal* **43**:68–78 DOI 10.1111/j.1365-313X.2005.02429.x.
- Hu LF, Liu SQ. 2011. Genome-wide identification and phylogenetic analysis of the ERF gene family in cucumbers. *Genetics and Molecular Biology* **34**:624–634 DOI 10.1590/S1415-47572011005000054.
- Hu LP, Zhang F, Song SH, Tang XW, Xu H, Liu GM, Wang Y, He HJ. 2017. Genomewide identification, characterization, and expression analysis of the *SWEET* gene family in cucumber. *Journal of Integrative Agriculture* 16:1486–1501 DOI 10.1016/S2095-3119(16)61501-0.
- Inda LA, Segarra-Moragues JG, Müller J, Peterson PM, Catalán P. 2008. Dated historical biogeography of the temperate Loliinae (Poaceae, Pooideae) grasses in the northern and southern hemispheres. *Molecular Phylogenetics and Evolution* 46:932–957 DOI 10.1016/j.ympev.2007.11.022.
- Jiang WQ, Geng YP, Liu YK, Chen SH, Cao SL, Li W, Chen HG, Ma DF, Yin JL. 2020. Genome-wide identification and characterization of SRO gene family in wheat: molecular evolution and expression profiles during different stresses. *Plant Physiology and Biochemistry* 154:590–611 DOI 10.1016/j.plaphy.2020.07.006.
- Jiang WQ, Yang L, He YQ, Zhang HT, Li W, Chen HG, Ma DF, Yin JL. 2019. Genomewide identification and transcriptional expression analysis of superoxide dismutase

(SOD) family in wheat (*Triticum aestivum*). *PeerJ* **7**:e8062 DOI 10.7717/peerj.8062.

- Kim JH, Choi D, Kende H. 2003. The AtGRF family of putative transcription factors is involved in leaf and cotyledon growth in *Arabidopsis*. *The Plant Journal* **36**:94–104 DOI 10.1046/j.1365-313X.2003.01862.x.
- Kim JH, Kende H. 2004. A transcriptional coactivator, AtGIF1, is involved in regulating leaf growth and morphology in *Arabidopsis*. *Proceedings of the National Academy of Sciences of the United States of America* 101:13374–13379 DOI 10.1073/pnas.0405450101.
- Kim JH, Lee BH. 2006. GROWTH-REGULATING *FACTOR4* of *Arabidopsis thaliana* is required for development of leaves, cotyledons, and shoot apical meristem. *Journal of Plant Biology* **49**:463–468 DOI 10.1007/BF03031127.
- Kim J-S, Mizoi J, Kidokoro S, Maruyama K, Nakajima J, Nakashima K, Mitsuda N, Takiguchi Y, Ohme-Takagi M, Kondou Y, Yoshizumi T, Matsui M, Shinozaki K, Yamaguchi-Shinozaki K. 2012. Arabidopsis growth-regulating factor7 functions as a transcriptional repressor of abscisic acid—and osmotic stress—responsive genes, Including *DREB2A*. *The Plant Cell* **24**:3393–3405 DOI 10.1105/tpc.112.100933.
- Kuijt SJH, Greco R, Agalou A, Shao J, t Hoen CCJ, Övernäs E, Osnato M, Curiale S, Meynard D, Van Gulik R, Maraschin SDF, Atallah M, De Kam RJ, Lamers GEM, Guiderdoni E, Rossini L, Meijer AH, Ouwerkerk PBF. 2014. Interaction between the growth-regulating factor and knotted1-like homeobox families of transcription Factors [W]. Plant Physiology 164:1952–1966 DOI 10.1104/pp.113.222836.
- Kumar S, Stecher G, Tamura K. 2016. MEGA7: Molecular Evolutionary Genetics Analysis Version 7.0 for bigger datasets. *Molecular Biology and Evolution* 33:1870–1874 DOI 10.1093/molbev/msw054.
- Lescot M, Déhais P, Thijs G, Marchal K, Moreau Y, Van de Peer Y, Rouzé P, Rombauts
 S. 2002. PlantCARE, a database of plant cis-acting regulatory elements and a portal to tools for in silico analysis of promoter sequences. *Nucleic Acids Research* 30:325–327 DOI 10.1093/nar/30.1.325.
- Letunic I, Bork P. 2017. 20 years of the SMART protein domain annotation resource. *Nucleic Acids Research* 46:D493–D496.
- Letunic I, Bork P. 2019. Interactive Tree Of Life (iTOL) v4: recent updates and new developments. *Nucleic Acids Research* 47:W256–W259 DOI 10.1093/nar/gkz239.
- Li R, An JP, You CX, Shu J, Wang XF, Hao YJ. 2018. Identification and expression of the *CEP* gene family in apple (*Malus × domestica*). *Journal of Integrative Agriculture* 17:348–358 DOI 10.1016/S2095-3119(17)61653-8.
- Ling HQ, Zhao SC, Liu DC, Wang JY, Sun H, Zhang C, Fan HJ, Li D, Dong LL, Tao Y, Gao C, Wu HL, Li YW, Cui Y, Guo XS, Zheng SS, Wang B, Yu K, Liang QS, Yang WL, Lou XY, Chen J, Feng MJ, Jian JB, Zhang XF, Luo GB, Jiang Y, Liu JJ, Wang ZB, Sha YH, Zhang BR, Wu HJ, Tang DZ, Shen QH, Xue PY, Zou SH, Wang XJ, Liu X, Wang FM, Yang YP, An XL, Dong ZY, Zhang KP, Zhang XQ, Luo MC, Dvorak J, Tong YP, Wang J, Yang HM, Li ZS, Wang DW, Zhang AM, Wang J. 2013. Draft

genome of the wheat A-genome progenitor Triticum urartu. *Nature* **496**:87–90 DOI 10.1038/nature11997.

- Liu X, Guo LX, Jin LF, Liu YZ, Liu T, Fan YH, Peng SA. 2016. Identification and transcript profiles of citrus growth-regulating factor genes involved in the regulation of leaf and fruit development. *Molecular Biology Reports* **43**:1059–1067 DOI 10.1007/s11033-016-4048-1.
- Liu HH, Guo SY, Xu YY, Li CH, Zhang ZY, Zhang DJ, Xu SJ, Zhang C, Chong K. 2014a. OsmiR396d-regulated OsGRFs function in floral organogenesis in rice through binding to their targets *OsJMJ706* and *OsCR4*. *Plant Physiology* **165**:160–174 DOI 10.1104/pp.114.235564.
- Liu J, Hua W, Yang HL, Zhan GM, Li RJ, Deng LB, Wang XF, Liu GH, Wang HZ. 2012. The *BnGRF2* gene (*GRF2-like* gene from *Brassica napus*) enhances seed oil production through regulating cell number and plant photosynthesis. *Journal of Experimental Botany* 63:3727–3740 DOI 10.1093/jxb/ers066.
- Liu JY, Rice JH, Chen N, Baum TJ, Hewezi T. 2014b. Synchronization of developmental processes and defense signaling by growth regulating transcription factors. *PLOS ONE* 9:e98477 DOI 10.1371/journal.pone.0098477.
- Ma DF, Fang ZW, Yin JL, Chao KX, Jing JX, Li Q, Wang BT. 2016. Molecular mapping of stripe rust resistance gene *YrHu* derived from *Psathyrostachys huashanica*. *Molecular Breeding* 36:Article 64 DOI 10.1007/s11032-016-0487-6.
- Moore RC, Purugganan MD. 2003. The early stages of duplicate gene evolution. Proceedings of the National Academy of Sciences of the United States of America 100:15682–15687 DOI 10.1073/pnas.2535513100.
- **Omidbakhshfard MA, Proost S, Fujikura U, Mueller-Roeber B. 2015.** Growthregulating factors (GRFs): a small transcription factor family with important functions in plant biology. *Molecular Plant* **8**:998–1010 DOI 10.1016/j.molp.2015.01.013.
- Ouyang S, Zhu W, Hamilton J, Lin H, Campbell M, Childs K, Thibaud-Nissen F, Malek RL, Lee Y, Zheng L, Orvis J, Haas B, Wortman J, Buell CR. 2006. The TIGR Rice Genome Annotation Resource: improvements and new features. *Nucleic Acids Research* 35:D883–D887.
- Paolacci AR, Tanzarella OA, Porceddu E, Ciaffi M. 2009. Identification and validation of reference genes for quantitative RT-PCR normalization in wheat. *BMC Molecular Biology* **10**:11 DOI 10.1186/1471-2199-10-11.
- **Peng JH, Sun D, Nevo E. 2011.** Domestication evolution, genetics and genomics in wheat. *Molecular Breeding* **28**:Article 281 DOI 10.1007/s11032-011-9608-4.
- Ramírez-González RH, Borrill P, Lang D, Harrington SA, Brinton J, Venturini L, Davey M, Jacobs J, Van Ex F, Pasha A, Khedikar Y, Robinson SJ, Cory AT, Florio T, Concia L, Juery C, Schoonbeek H, Steuernagel B, Xiang D, Ridout CJ, Chalhoub B, Mayer KFX, Benhamed M, Latrasse D, Bendahmane A, Wulff BBH, Appels R, Tiwari V, Datla R, Choulet F, Pozniak CJ, Provart NJ, Sharpe AG, Paux E, Spannagl M, Bräutigam A, Uauy C. 2018. The transcriptional landscape of polyploid wheat. *Science* 361:eaar6089 DOI 10.1126/science.aar6089.

- Sakuma Y, Maruyama K, Osakabe Y, Qin F, Seki M, Shinozaki K, Yamaguchi-Shinozaki K. 2006. Functional analysis of an *Arabidopsis* transcription factor, DREB2A, involved in drought-responsive gene expression. *The Plant Cell* 18:1292–1309 DOI 10.1105/tpc.105.035881.
- Schilling S, Kennedy A, Pan S, Jermiin LS, Melzer R. 2020. Genome-wide analysis of MIKC-type MADS-box genes in wheat: pervasive duplications, functional conservation and putative neofunctionalization. *New Phytologist* 225:511–529 DOI 10.1111/nph.16122.
- Sun C, Zhang P, Fang ZW, Zhang X, Yin JL, Ma DF, Zhu YX. 2019. Genetic analysis and molecular mapping of stripe rust resistance in an excellent wheat line Sanshumai1. *Journal of Plant Pathology* 101:235–241 DOI 10.1007/s42161-018-0166-z.
- **Thompson JD, Higgins DG, Gibson TJ. 1994.** CLUSTAL W: improving the sensitivity of progressive multiple sequence alignment through sequence weighting, position-specific gap penalties and weight matrix choice. *Nucleic Acids Research* **22**:4673–4680 DOI 10.1093/nar/22.22.4673.
- Van der Knaap E, Kim JH, Kende H. 2000. A novel gibberellin-induced gene from rice and its potential regulatory role in stem growth. *Plant Physiology* 122:695–704 DOI 10.1104/pp.122.3.695.
- Wang FD, Qiu NW, Ding Q, Li JJ, Zhang YH, Li HY, Gao JW. 2014. Genomewide identification and analysis of the growth-regulating factor family in Chinese cabbage (*Brassica rapa L.* ssp. pekinensis). *BMC Genomics* 15:807 DOI 10.1186/1471-2164-15-807.
- Wang YP, Tang HB, DeBarry JD, Tan X, Li JP, Wang XY, Lee T-H, Jin HZ, Marler B, Guo H, Kissinger JC, Paterson AH. 2012. MCScanX: a toolkit for detection and evolutionary analysis of gene synteny and collinearity. *Nucleic Acids Research* 40:e49–e49 DOI 10.1093/nar/gkr1293.
- Wu ZJ, Wang WL, Zhuang J. 2017. Developmental processes and responses to hormonal stimuli in tea plant (*Camellia sinensis*) leaves are controlled by *GRF* and *GIF* gene families. *Functional & Integrative Genomics* 17:503–512 DOI 10.1007/s10142-017-0553-0.
- Wu L, Zhang DF, Xue M, Qian JJ, He Y, Wang SC. 2014. Overexpression of the maize *GRF10*, an endogenous truncated growth-regulating factor protein, leads to reduction in leaf size and plant height. *Journal of Integrative Plant Biology* 56:1053–1063 DOI 10.1111/jipb.12220.
- Xu GX, Guo CC, Shan HY, Kong HZ. 2012. Divergence of duplicate genes in exonintron structure. *Proceedings of the National Academy of Sciences of the United States of America* 109:1187–1192 DOI 10.1073/pnas.1109047109.
- Yin JL, Fang ZW, Sun C, Zhang P, Zhang X, Lu C, Wang SP, Ma DF, Zhu YX. 2018a. Rapid identification of a stripe rust resistant gene in a space-induced wheat mutant using specific locus amplified fragment (SLAF) sequencing. *Scientific Reports* 8:3086 DOI 10.1038/s41598-018-21489-5.
- Yin JL, Jia JH, Lian ZY, Hu YH, Guo J, Huo HQ, Zhu YX, Gong HJ. 2019. Silicon enhances the salt tolerance of cucumber through increasing polyamine accumulation

and decreasing oxidative damage. *Ecotoxicology and Environmental Safety* **169**:8–17 DOI 10.1016/j.ecoenv.2018.10.105.

- Yin JL, Liu MY, Ma DF, Wu LW, Li S, Zhu YX, Han B. 2018b. Identification of circular RNAs and their targets during tomato fruit ripening. *Postharvest Biology and Technology* 136:90–98 DOI 10.1016/j.postharvbio.2017.10.013.
- Zhang DF, Li B, Jia GQ, Zhang TF, Dai JR, Li JS, Wang SC. 2008. Isolation and characterization of genes encoding GRF transcription factors and GIF transcriptional coactivators in Maize (*Zea mays* L.). *Plant Science* 175:809–817 DOI 10.1016/j.plantsci.2008.08.002.
- **Zheng XW, Yi DX, Shao LH, Li C. 2017.** In silico genome-wide identification, phylogeny and expression analysis of the *R2R3-MYB* gene family in *Medicago truncatula. Journal of Integrative Agriculture* **16**:1576–1591 DOI 10.1016/S2095-3119(16)61521-6.
- **Zhu YX, Gong HJ, Yin JL. 2019.** Role of silicon in mediating salt tolerance in plants: a review. *Plants* **8**:Article 147 DOI 10.3390/plants8060147.
- Zhu YX, Jia JH, Yang L, Xia YC, Zhang HL, Jia JB, Zhou R, Nie PY, Yin JL, Ma DF, Liu LC. 2019a. Identification of cucumber circular RNAs responsive to salt stress. BMC Plant Biology 19:164 DOI 10.1186/s12870-019-1712-3.
- Zhu YX, Xu XB, Hu YH, Han WH, Yin JL, Li HL, Gong HJ. 2015. Silicon improves salt tolerance by increasing root water uptake in *Cucumis sativus* L. *Plant Cell Reports* 34:1629–1646 DOI 10.1007/s00299-015-1814-9.
- Zhu YX, Yang L, Liu N, Yang J, Zhou XK, Xia YC, He Y, He YQ, Gong HJ, Ma DF, Yin JL. 2019b. Genome-wide identification, structure characterization, and expression pattern profiling of aquaporin gene family in cucumber. *BMC Plant Biology* 19:345 DOI 10.1186/s12870-019-1953-1.